

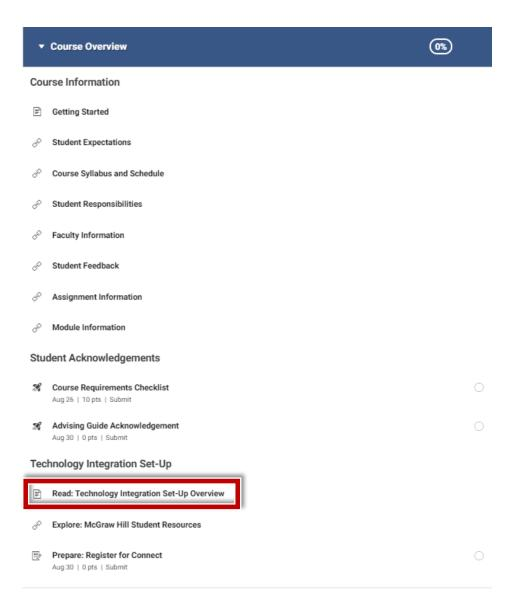
Register for Connect in Canvas

Liberty University Digital Training Series

Student



Log into your
Canvas course
where you need to
register. Locate the
"Read:
Technology SetUp Overview" link
in the Course
Overview module.
Click to continue.





Review the Overview page for information about your course's technology integration. When ready, click "Next" to continue.

Read: Technology Integration Set-Up Overview

Your course utilizes a third-party publisher and must be set-up. Please navigate through the next two pages to:

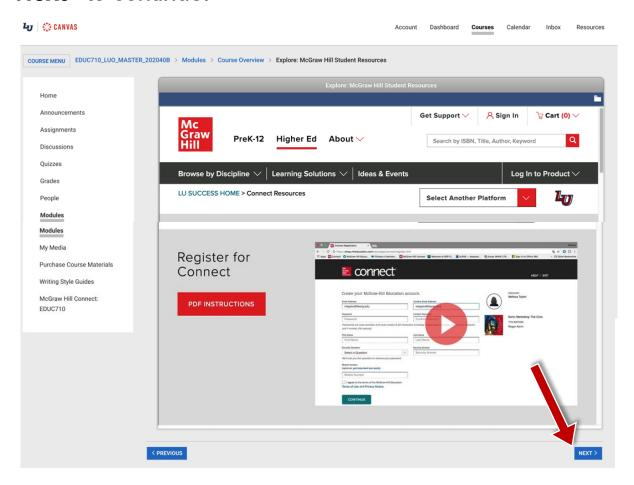
- Review the instructions and tutorials to register for and navigate Connect on the Explore: McGraw Hill Student Resources page
 - Register for Connect
 - Additional Resources
 - Technical Assistance
- 2. Register for Connect on the Prepare: Register for Connect page
 - o You will need to click on the link provided to finalize your Connect registration.

< PREVIOUS



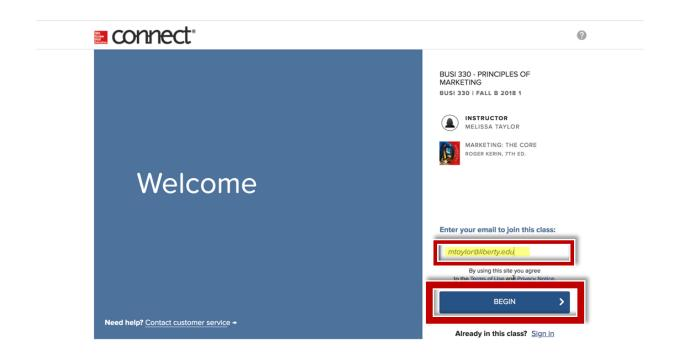


On the Student Resources page, you will see a website with resources to help you throughout the term. When ready, click "Next" to continue.



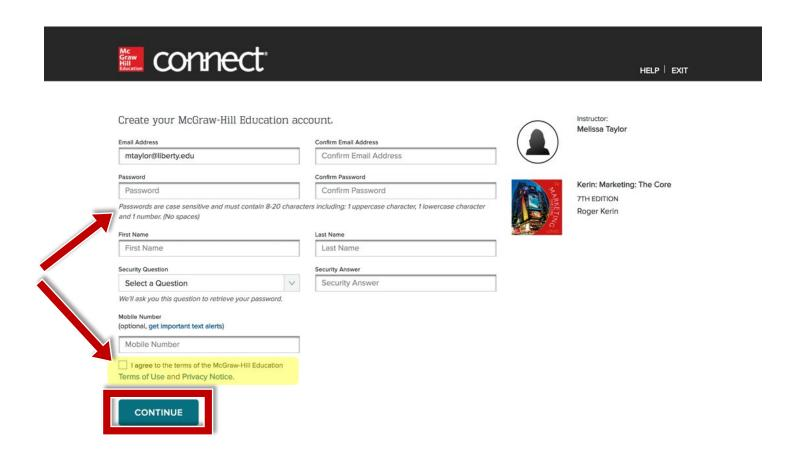


Enter your **Liberty.edu** email, then click "**Begin**" to continue. If you already have an existing Connect account, you will be prompted to enter your password. There will be a "**Forgot Password?**" link available, if you need to reset it.



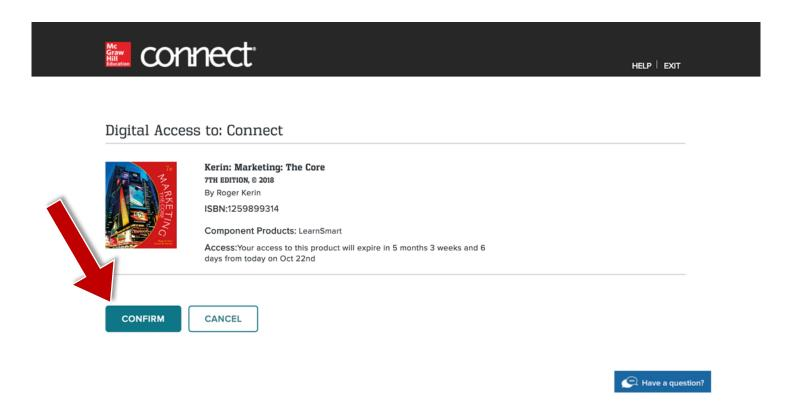


If you are new to Connect, you will be prompted to create your McGraw Hill Connect account. After entering your information, review and agree to the terms, and click "Continue".



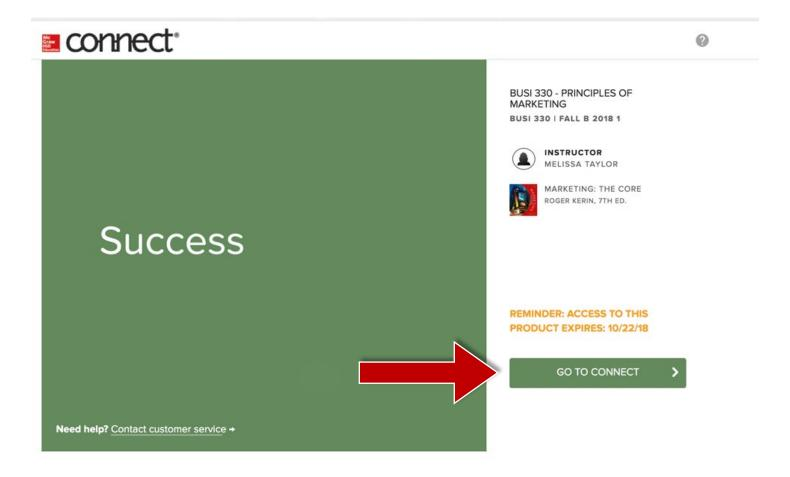


Click "Confirm" to confirm your access to Connect.



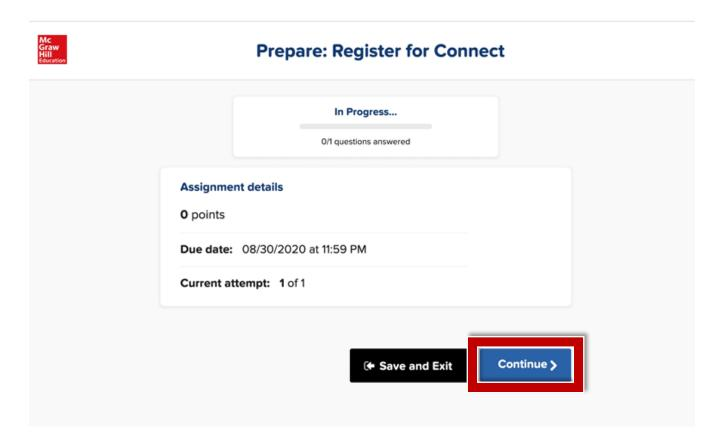


You have successfully joined the class. Click "Go to Connect" to continue.



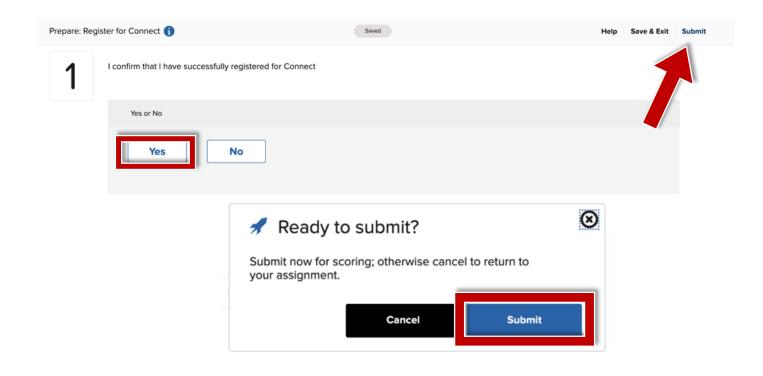


Click "Continue" to begin your Connect Registration Confirmation.



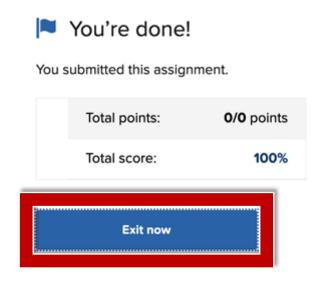


Complete your confirmation that you have registered for Connect by answering "Yes" and then click "Submit".





You will receive a message "You're done!". From this screen, click "Exit now" to return to Canvas.



Support and Resources

TECH SUPPORT & FAQ:

CALL: (800) 331-5094

EMAIL & CHAT:

mhhe.com/support

MONDAY-THURSDAY: 24 hours

FRIDAY: 12 AM - 9 PM ET

SATURDAY: 10 AM - 8 PM ET SUNDAY: 12 PM - 12 AMET

SUBMIT A SUPPORT TICKET:

https://mhedu.force.com/CXG/s/ContactUsWebForm

FIND MORE SUPPORT:

connectstudentsuccess.com

FIND MORE TIPS:

mhhe.com/collegesmarter