LIBERTY BASEBALL

2012 Game Notes

Statistical Leaders

Avg: Bryan Aanderud (.372)
2B: Zack Haley (20)
HR: Alex Close (12)
Runs: Ian Parmley (65)
RBI: Bryan Aanderud (52)
SB: Ian Parmley (28)
ERA: John Niggli (2.07)
SO: John Niggli (64)
IP: John Niggli (91.1)
SV: Jacob Kemmerer (3)

2012 Schedule/Results

Date	Opponent	Time/Result
2/17	RICHMOND ▲	W/12-0
2/18	TOWSON ▲	W/8-0
2/18	TOWSON ▲	W/12-3
2/19	THE CITADEL ▲	W/11-9
2/22	**RADFORD**	**W/6-3**
2/24	**SIENA**	**W/6-2**
2/25	**SIENA**	**W/1-0**
2/25	**SIENA**	**L/7-9**
2/26	**SIENA**	**W/4-2**
2/28	#14 VIRGINIA	W/8-0
3/3	**COPPIN STATE**	**W/2-0**
3/3	**COPPIN STATE**	**W/14-0**
3/4	**COPPIN STATE**	**W/13-1**
3/6	OLD DOMINION	W/10-6
3/9	**ST. JOHN'S**	**W/12-2**
3/10	**ST. JOHN'S**	**W/7-4**
3/10	**ST. JOHN'S**	**W/4-1**
3/11	**ST. JOHN'S**	**L/1-3**
3/13	**BRYANT**	**L/2-4**
3/14	**JAMES MADISON**	**W/9-0**
3/16	PRESBYTERIAN *	W/13-4
3/17	PRESBYTERIAN *	W/5-2
3/18	PRESBYTERIAN *	W/13-3
3/21	**OLD DOMINION**	**W/12-6**
3/23	**GARDNER-WEBB ***	**W/4-3**
3/23	**GARDNER-WEBB ***	**W/8-0**
3/24	**GARDNER-WEBB ***	**L/4-5**
3/27	**VCU**	**L/2-4 (10)**
3/30	MARSHALL ●	W/8-4
3/31	MARSHALL ●	W/9-5
4/1	MARSHALL ●	L/10-12
4/4	VCU	L/4-5
4/6	**CAMPBELL ***	**W/5-4**
4/7	**CAMPBELL ***	**W/8-6**
4/7	**CAMPBELL ***	**L/6-7 (10)**
4/10	**JAMES MADISON**	**W/5-1**
4/13	WINTHROP *	W/7-0
4/14	WINTHROP *	L/5-6
4/15	WINTHROP *	W/11-1
4/16	GEORGIA	L/3-5
4/18	NORTH CAROLINA	W/5-3
4/20	UNC ASHEVILLE *	L/6-7 (13)
4/21	UNC ASHEVILLE *	L/0-2
4/22	UNC ASHEVILLE *	W/16-6
4/24	JAMES MADISON	W/12-1
4/26	**COASTAL CAROLINA ***	**L/3-5**
4/27	**COASTAL CAROLINA ***	**L/2-4**
4/28	**COASTAL CAROLINA ***	**L/1-7**
5/2	**NORTH CAROLINA A&T**	**W/6-2**
5/11	**HIGH POINT ***	**W/5-0**
5/12	**HIGH POINT ***	**W/6-3**
5/13	**HIGH POINT ***	**L/11-13**
5/15	VIRGINIA TECH	L/3-4
5/17	RADFORD *	L/0-4
5/18	RADFORD *	W/13-8
5/19	RADFORD *	W/10-5
5/22-26	Big South Baseball Championship - High Point, N.C.	
6/1-4	NCAA Regionals	

Home Games in Bold
▲ - The Citadel Challenge - Charleston, S.C.
● - at Beckley, W.Va.
* - Big South Game
(DH) - Doubleheader
All Times Eastern Standard Time

Liberty Flames

Record: 38-18
Big South Record: 14-10
Head Coach: Jim Toman
Career Record: 184-107-1 (5)
Record at Liberty: Same

Game Information

BIG SOUTH CHAMPIONSHIP
May 22-26, 2012
Coy O. Willard Stadium
High Point, N.C.

Radio: 90.9 FM Lynchburg
Audio: LibertyFlames.com
Video: LibertyFlames.com
GameTracker: LibertyFlames.com

Bracket One: Charleston Southern, Coastal Carolina, Gardner-Webb, Radford

Bracket Two: Campbell, High Point, Liberty, UNC Asheville

Probable Starting Pitchers

Tues. - RHP Dean Roland (5-5) **vs. Liberty -** RHP John Niggli (8-3)

Trending

Last Five Games: 2-3
Batting Avg: Zack Haley (.400)
Last 10 Games: 5-5
Batting Avg: Ian Parmley (.333)
Hit Streak: Bryan Aanderud - 7 games (.375)

Quick Hits

- Liberty is making its 16th appearance at the Big South Baseball Championship.
- The Flames enter the 2012 championship having compiled a 45-25 overall record in previous tournament appearances.
- Liberty is the No. 3 seed for the championship. The last time the Flames were the No. 3 seed was 2009.
- Liberty enters the Big South Baseball Championship having compiled a 230-170 record against the members of the 2012 Big South Championship field, including a 25-19 mark in the Big South Baseball Championship.
- Liberty's most frequent opponent in the tournament has been Coastal Carolina, with the Chanticleers holding a 11-5 edge over the Flames in meetings during the championship. Winthrop has been Liberty's second most common opponent at the tournament. The Flames hold an 8-6 advantage during the tournament against the Eagles.
- 1B Alex Close was selected by the Big South head coaches as the 2012 Big South Freshman of the Year
- Close becomes the third Flame to garner the award, joining OF Keith Butler (2000) and RHP Tim Harrell (1995)
- OF Ian Parmley and RHP John Niggli were both named to 2012 Big South All-Conference first team. 2B Bryan Aanderud and SS Zack Haley were selected to the Big South All-Conference second team.
- With two home runs in Liberty's 13-8 victory over Radford, Friday, 1B Alex Close tied Pat Sipe's 1983 season total for the most by a freshman in program history at 12.
- Friday night, Liberty scored a run in every inning during its 13-8 win at Radford.
- With an 5-0 win over High Point on May 11, Liberty recorded its 10th shutout of the season, tying the 2000 Winthrop Eagles for the Big South record.
- In four of Jim Toman's five years at the helm of the program, Liberty has posted 35 or more victories.
- Liberty has won 30 or more games in each of the past eight years.
- Liberty enters the week with 14 saves. 10 different Flames have recorded at least one this season.

Possible Starters

Pos.	#	Player	B/T	AVG.	AB	R	H	2B	3B	HR	RBI	SB
C	10	Trey Wimmer	R/R	.222	194	22	43	12	1	2	21	0
1B	12	Alex Close	R/R	.298	191	32	57	8	2	12	42	3
2B	19	Bryan Aanderud	R/R	.372	207	39	77	9	2	2	52	3
SS	1	Zack Haley	R/R	.299	194	44	58	20	2	2	25	11
3B	5	Dalton Sype	R/R	.296	189	28	56	7	3	2	30	2
LF	17	Ian Parmley	L/L	.318	233	65	74	10	2	0	25	28
CF	4	Andy Smith	L/L	.329	173	49	57	3	5	8	36	9
RF	7	Michael Robertson	R/R	.333	102	22	34	6	0	1	24	8
DH	22	Tyler Cox	R/R	.275	138	23	38	12	0	5	37	0

2012 Flames Baseball Game Notes — Big South Championship, May 22-26

Tuesday - 22	Wednesday - 23	Thursday - 24	Friday - 25	Saturday - 26	Sunday - 27	Monday - 28
No. 6 UNC ASHEVILLE vs. No. 3 LIBERTY Approx. 1 p.m. Willard Stadium High Point, N.C.	TBD vs. No. 3 LIBERTY TBA Willard Stadium High Point, N.C.	TBD TBA Willard Stadium High Point, N.C.	TBD TBA Willard Stadium High Point, N.C.	TBD TBA Willard Stadium High Point, N.C.	OFF	OFF

RESULTS

Date	Opponent	Score	Pitcher of Record	Save	Time	Overall	Big South
2/17	vs. Richmond ^	W, 12-0	John Niggli (1-0)		2:44	1-0	
2/18	vs. Towson ^	W, 8-0	Patrick Eckelbarger (1-0)		2:39	2-0	
2/18	vs. Towson ^	W, 12-3	Jacob Kemmerer (1-0)		2:38	3-0	
2/19	at The Citadel ^	W, 11-9	Brooks Roy (1-0)	Danny Grauer (1)	3:12	4-0	
2/22	RADFORD	W, 6-3	Kody Young (1-0)	Tim Dudley (1)	2:17	5-0	
2/24	SIENA	W, 6-2	John Niggli (2-0)	Jacob Kemmerer (1)	2:14	6-0	
2/25	SIENA (7 inn.)	W, 1-0	Patrick Eckelbarger (2-0)		1:28	7-0	
2/25	SIENA (7 inn.)	L, 7-9	Jared Lyons (0-1)		2:16	7-1	
2/26	SIENA	W, 4-2	Shawn Clowers (1-0)		2:34	8-1	
2/28	at #14 Virginia	W. 8-0	Blake Forslund (1-0)	Kody Young (1)	3:11	9-1	
3/3	COPPIN STATE	W, 2-0	John Niggli (3-0)		1:48	10-1	
3/3	COPPIN STATE (7 inn.)	W, 14-0	Patrick Eckelbarger (3-0)		1:56	11-1	
3/4	COPPIN STATE	W, 13-1	Brooks Roy (2-0)		2:26	12-1	
3/6	at Old Dominion	W, 10-6	Jacob Kemmerer (2-0)		2:28	13-1	
3/9	ST. JOHN'S	W, 12-2	John Niggli (4-0)		2:19	14-1	
3/10	ST. JOHN'S	W, 7-4	Patrick Bankemper (1-0)	Trey Lambert (1)	2:44	15-1	
3/10	ST. JOHN'S	W, 4-1	Brooks Roy (3-0)	Carson Herndon (1)	2:17	16-1	
3/11	ST. JOHN'S	L, 1-3	Jacob Kemmerer (2-1)		2:52	16-2	
3/13	BRYANT	L, 2-6	Jared Lyons (0-2)		2:27	16-3	
3/14	JAMES MADISON	W, 9-0	Carson Herndon (1-0)		2:19	17-3	
3/16	at Presbyterian *	W, 13-4	John Niggli (5-0)		2:40	18-3	1-0
3/17	at Presbyterian *	W, 5-2	Patrick Eckelbarger (4-0)		2:23	19-3	2-0
3/18	at Presbyterian *	W, 13-3	Jacob Kemmerer (3-1)		2:56	20-3	3-0
3/21	Old Dominion	W, 12-6	Carson Herndon (2-0)		3:01	21-3	
3/23	GARDNER-WEBB *	W, 4-3	John Niggli (6-0)		2:09	22-3	4-0
3/23	GARDNER-WEBB *	W, 8-0	Patrick Eckelbarger (5-0)		2:13	23-3	5-0
3/24	GARDNER-WEBB *	L, 4-5	Carson Henrndon (2-1)		2:57	23-4	5-1
3/27	VCU	L, 2-4 (10)	Blake Forslund (1-1)		2:33	23-5	
3/30	vs. Marshall +	W, 8-4	Patrick Bankemper (2-0)	Jared Lyons (1)	3:21	24-5	
3/31	vs. Marshall +	W, 9-5	Trey Lambert (1-0)	Jared Lyons (2)	3:15	25-5	
4/1	vs, Marshall +	L, 10-12	Patrick Bankemper (2-1)		3:10	25-6	
4/4	at VCU	L, 4-5	Patrick Bankemper (2-2)		3:07	25-7	
4/6	CAMPBELL *	W, 5-4	Patrick Bankemper (3-2)		3:33	26-7	6-1
4/7	CAMPBELL *	W, 8-6	Patrick Eckelbarger (6-0)	Patrick Bankemper (1)	2:57	27-7	7-1
4/7	CAMPBELL *	L, 6-7	Blake Forslund (1-2)		3:30	27-8	7-2
4/10	JAMES MADISON	W, 5-1	Brooks Roy (4-0)		2:22	28-8	
4/13	at Winthrop *	W, 7-0	John Niggli (7-0)		2:23	29-8	8-2
4/14	at Winthrop *	L, 5-6	Matt Marsh (0-1)		2:58	29-9	8-3
4/15	at Winthrop *	W, 11-1	Carson Herndon (3-1)	Shawn Clowers (1)	2:38	30-9	9-3
4/16	at Georgia	L, 3-5	Jacob Kemmerer (3-2)		2:22	30-10	
4/18	at #6 North Carolina	W, 5-3	Jared Lyons (1-2)	John Niggli (1)	2:48	31-10	
4/20	at UNC Asheville *	L, 6-7 (13)	Jacob Kemmerer (3-3)		4:03	31-11	9-4
4/21	at UNC Asheville *	L, 0-2	John Niggli (7-1)		2:10	31-12	9-5
4/22	at UNC Asheville *	W, 16-6	Blake Forslund (2-2)	Jacob Kemmerer (2)	2:57	32-12	10-5
4/24	at James Madison	W, 12-1	Trey Lambert (2-0)		2:58	33-12	
4/26	COASTAL CAROLINA *	L, 3-5	Jared Lyons (1-3)		3:01	33-13	10-6
4/27	COASTAL CAROLINA *	L, 2-4	John NIggli (7-2)		2:52	33-14	10-7
4/28	COASTAL CAROLINA *	L, 1-7	Patrick Eckelbarger (6-1)		3:09	33-15	10-8
5/2	NORTH CAROLINA A&T	W, 6-2	Shawn Clowers (2-0)		2:07	34-15	
5/11	HIGH POINT *	W, 5-0	John Niggli (8-2)	Patrick Bankemper (3)	2:34	35-15	11-8
5/12	HIGH POINT *	W, 6-3	Jared Lyons (2-3)	Jacob Kemmerer (3)	2:51	36-15	12-8
5/13	HIGH POINT *	L, 11-13	Jacob Kemmerer (3-4)		3:18	36-16	12-9
5/15	at Virginia Tech	L, 3-4	Jared Lyons (2-4)		2:50	36-17	
5/17	at Radford *	L, 0-4	John Niggli (8-3)		2:24	36-18	12-10
5/18	at Radford *	W, 13-8	Jared Lyons (3-4)		3:17	37-18	13-10
5/19	at Radford *	W, 10-5	Jacob Kemmerer (4-4)		3:18	38-18	14-10

^ = The Citadel Challenge - Charleston, S.C.
+ = at Linda K. Epling Stadium - Beckley, W.Va.
* = Big South Conference Game

Liberty Under Jim Toman

YEAR	OVERALL	CONFERENCE
2008	35-26-1	14-7 (2nd)
2009	33-21	17-9 (3rd)
2010	43-18	19-8 (2nd)
2011	35-24	18-9 (2nd)
2012	38-18	14-10
TOTAL	**184-107-1 (.632)**	**82-43 (.656)**

MILESTONE WINS

WIN	SCORE	DATE
1	Liberty 6, Notre Dame 2	2/22/08
50	Liberty 19, High Point 15	3/22/09
100	Liberty 10, Gardner-Webb 7	5/2/10
150	Liberty 6, Radford 3	2/22/12

Jim Toman

Jim Toman is currently in his fifth year at Liberty. Duriing his first four years, he posted the highest winning percentage (.617) of any head baseball coach in program history.

The Flames compiled a school record for wins with a 42-19 campaign in 2010 and have won 35 or more games in three of his four seasons at the helm of program. Liberty notched a 145-90-1 overall record during his first four seasons on Liberty Mountain. The Flames have also posted a 68-33 Big South mark over the span. His .673 conference winning percentage is the best of any head coach in program history.

This past June, Toman saw seven players from his Flames squad selected during the 2011 Major League Baseball Draft, the most players chosen in a single draft in the 38-year history of the program. The number ties the 2007 and 2010 Coastal Carolina squads for the Big South Conference record for players picked in a single draft.

The impressive strides made by the program have not gone unnoticed. During November of 2010, Rivals.com cited Liberty as one of college baseball's top 10 rising programs.

Toman was named the sixth head coach in the history of the Liberty Baseball program in June 2007, after 11 seasons as the senior member of Ray Tanner's coaching staff at South Carolina. Toman worked a total of 18 years alongside Tanner, dating back to the 1990 season at N.C. State.

During his time at South Carolina, Toman served as recruiting coordinator and coached the catchers. Known as one of the top recruiters in college baseball, the 22-year college coaching veteran was named the 2002 Baseball America/American Baseball Coaches Association Assistant Coach of the Year. Before joining the Gamecock staff in 1996, Toman served under Tanner for seven years at N.C. State.

A native of Monroeville, Pa., Toman is married to the former Ashley McLaughlin of Florence, S.C., and lives in Forest, Va. They have three children - Caroline (14), Charlie Mac (11), and Tucker (8).

Tracking Liberty

Last Five Games:

• The Flames have hit .298 as a team over their last five games.
• SS Zack Haley has led Liberty in hitting during the stretch with a .400 batting average. He also hit his second home run of the season, Friday.
• On Friday night, Liberty scored a run in every inning during their 13-8 win at Radford.
• Trailing by a run entering the ninth, Liberty scored six times for a 10-5 victory over Radford, Saturday.
• 1B Alex Close hit three home runs, including two at Radford on Friday to tie the Liberty record for home runs by a freshman in a season with 12.

Last 10 Games:

• OF Ian Parmley has hit .333 with 11 runs scored and four stolen bases.
• RHP Jacob Kemmerer has made a team-high five appearances during the span. The senior is 1-1 with a 2.70 ERA.

Player Quick Hits

• OF **Ian Parmley** enters the week with 55 career stolen bases. The total places him seventh on Liberty's career list.
• For the second consecutive season, Parmley has entered the program's season top 10 list in the category. He has a person single-season high of 28 steals, which is second in the Big South Conference this season. The total is sixth on Liberty's season list.
• Parmley has also moved in Liberty's Top 10 season list in runs scored.The senior has plated 65 runs this season, placing second on Liberty's season list. He is three shy of program leader Chad Miller, who scored 68 runs in 2006.
• He enters the week tied for the Big South lead in runs scored.
• The senior OF is also second in stolen bases and walks and is fifth in hits in the conference.
• SS **Zack Haley** leads the Big South Conference with 20 doubles. Haley had 10 doubles during the entire 2011 season.
• Haley's season total ties him for eighth with current Liberty assistant Matt Hagen, who hit 20 doubles in 2002.
• The senior had two three-hit games last week. Haley had three hits, including a home run and a run-scoring triple, Saturday at Radford and belted three hits at Virginia Tech, last Tuesday.
• Liberty RHP **John Niggli** leads the Big South in wins. The senior RHP is second in ERA and innings pitched in the Big South.
• Niggli has been named Big South Pitcher of the Week three times this season (Feb. 17-19, Feb. 27-March 4, and April 10-17).
• He combined with RHP **Patrick Bankemper** to record Liberty's Big South record-tying 10th shutout, Friday. Niggli pitched seven scoreless innings.
• Bankemper leads the Flames with 25 appearances.
• 2B **Bryan Aanderud** enters the week third in batting average and RBIs in the Big South.
• He is second in on base percentage and hits in the conference.
• With three hits at James Madison on April 24, the 2B recorded his eighth three-hit game. He leads Liberty with 26 multiple hit games in 2012.
• Aanderud hit his second home run of the season and drove in three runs with two hits at Radford, this past Saturday.
• OF **Ryan Cordell** was named Co-Player of the Week for games played Apr. 10-17. Cordell hit .692 during Liberty's series win at Winthrop, April 13-15. He posted multiple hits in all three games, including three hits in the series opener, April 13 and four hits in the final game of the series, April 15. The OF also scored eight out of the nine times he was on base, drove in two runs and hit two home runs.
• OF **Andy Smith** reached safely in 39 consecutive games, before being hampered by a injury. He returned to the line-up, May 11 against High Point.
• He is sixth in the Big South in runs scored. The OF is sixth in slugging percentage in the conference. He is second in triples and fourth in home runs.
• Smith is second on team behind 1B **Alex Close** in home runs. Close leads the Big South Conference with 12 home runs.
• With two home runs in Liberty's 13-8 victory over Radford, Friday, 1B Alex Close tied Pat Sipe's 1983 season total for the most by a freshman in program history.
• Close had a hit in 11 straight games, the longest hitting streak by a Flame this season, Mar. 30-Apr. 16.
• OF **Michael Robertson** returned to the Liberty line-up from injury on May 12.
• 3B **Dalton Sype** has had a hot bat of late, hitting .344 since April 1.
• RHP **Jacob Kemmerer** recorded his fourth win, Saturday. Ending a Radford scoring threat in the ninth, he allowed the Flames to comeback for the win. The senior earned his third save of the year on May 12.
• RHP **Patrick Eckelbarger** is tied for seventh in the Big South in wins. The senior is fourth in the conference in opponent batting avg.
• LHP **Jared Lyons** recorded his third win of the season with three innings of relief in Liberty's win over Radford, Friday. He picked up his first collegiate win at No. 6 North Carolina on April 18.
• RHP **Josh Richardson** made his first appearance of the season on the mound, May 13. Richardson is coming off injury. He has played in the field this season.

Big South Conference

Conference Standings

	W	L	Pct.
Coastal Carolina	18	5	.783
Liberty	***14***	***10***	***.583***
Campbell	15	9	.625
Radford	12	12	.500
High Point	11	13	.458
Charleston Southern	11	13	.458
Winthrop	9	14	.391
UNC Asheville	12	12	.500
Gardner-Webb	12	12	.500
Presbyterian	10	14	.417
VMI	7	17	.292

Overall Records

	W	L	T	Pct.
Campbell	40	16	0	.714
Liberty	***38***	***18***	***0***	***.679***
Coastal Carolina	37	17	0	.685
Radford	28	26	1	.518
High Point	26	29	0	.473
Gardner-Webb	30	26	0	.536
UNC Asheville	25	28	0	.472
Presbyterian	24	31	0	.436
Charleston Southern	20	34	0	.370
Winthrop	17	35	0	.327
VMI	16	36	0	.308

Upcoming Schedule

Tuesday, May 22 (Games 1-4)
Game 1: Gardner-Webb vs.Radford 9:30 a.m.
Game 2: Coast. Carolina vs. Charleston So. 45 minutes following Game 1
Game 3: Liberty vs. UNC Asheville 4:30 p.m.
Game 4: Campbell vs. High Point 45 minutes following Game 3

Wednesday, May 23 (Games 5-8)
Game 5: Loser Gm. 1 vs. Loser Gm. 2 9:30 a.m.
Game 6: Loser Gm. 3 vs. Loser Gm. 4 45 minutes following Game 5
Game 7: Winner Gm. 1 vs. Winner Gm. 2 4:30 p.m.
Game 8: Winner Gm. 3 vs. Winner Gm. 4 45 minutes following Game 7

Thursday, May 24 (Games 9-10)
Game 9: Loser Gm. 7 vs. Winner Gm. 5 3 p.m.
Game 10: Loser Gm. 8 vs. Winner Gm. 6 45 minutes following Game 9

Friday, May 25 (Games 11-12 [13-14])
Game 11: Winner Gm. 8 vs. Winner Gm. 9 10 a.m.
Game 12: Winner Gm. 7 vs. Winner Gm. 10 45 minutes following Gm. 11
Game 13: if necessary - Winner Gm. 11 vs. Loser Gm. 11 5 p.m. (7 innings)
Game 14: if necessary - Winner Gm. 12 vs. Loser Gm. 12 45 minutes following Game 13 (7 innings)

Saturday, May 26 (Championship Game)
Winner Gm. 11 (or 13) vs. Winner Gm. 12 (or 14) 4 p.m. (TV: ESPN3)

Liberty Month-by-Month

*** since 1976**

2012
Feb: 9-1 (.900)
March: 16-4 (.800)
April: 8-10 (.444)
May: 5-3 (.625)

Under Toman
Feb.: 26-9 (.745)
March: 61-34 (.642)
April: 51-41 (.554)
May: 46-24-1 (.655)

All-Time*
Feb.: 82-38 (.683)
March: 367-285-2 (.563)
April: 362-303-1 (.544)
May/June: 177-133-3 (.570)

Flames At the Big South Baseball Championship

- Liberty is making its 16th appearance at the Big South Baseball Championship.
- The Flames enter the 2012 championship having compiled a 45-25 overall record in previous tournament appearances.
- Liberty is the No. 3 seed for the championship. The last time the Flames were the No. 3 seed was 2009.
- The Flames have been the runner-up in the Big South Championship four out of the last six years.

Championship Seeding	Times	Years	Record
No. 1 seed	2	2000, 1998	7-1
No. 2 seed	3	2011, 2010, 2008	10-5
No. 3 seed	3	2009, 2007, 2001	8-6
No. 4 seed	4	2005, 2002, 1999, 1997	9-8
No. 5 seed	1	2006	3-2
No. 6 seed	2	2003, 1993	8-3
Total	**15**		**45-25**

Under Head Coach Jim Toman
- Liberty is 12-7 in the Big South tournament during head coach Jim Toman's four years at the helm of the program.
- In the previous four years, Liberty has been a No. 2 seed three times and the No. 3 seed once.
- The Flames have reached the title game twice under Toman (2010 & 2008).

Year	Seed	Record	Place
2011	2	4-2	Third
2010	2	4-1*	Runner-up
2009	3	2-2	Third
2008	2	4-2	Runner-up

* Includes a forfeit

Flames Against The Championshp Field
- Liberty enters the Big South Baseball Championship having compiled a 230-170 record against the members of the 2012 Big South Championship field, including a 25-19 mark in the Big South Baseball Championship.
- Liberty's most frequent opponent in the tournament has been Coastal Carolina, with the Chanticleers holding a 11-5 edge over the Flames in meetings during the championship. Winthrop has been Liberty's second most common opponent at the tournament. The Flames hold an 8-6 advantage during the tournament against the Eagles.
- Liberty is in Bracket Two for the tournament, which includes Campbell, High Point and UNC Asehville. The Flames are 11-3 against the members of the bracket in Big South tournament play. Liberty has never played Campbell during the Big South Championship.

Liberty's All-Time Record Against The 2012 Big South Championship Field

	Overall	At Tourney
Campbell	15-15	0-0
Charleston Southern	43-21	2-3
Coastal Carolina	28-53	5-11
Gardner-Webb	10-4	0-1
High Point	40-23	6-1
Radford	52-29	7-1
UNC Asheville	42-25	5-2
Totals	**230-170**	**25-19**

Liberty During the Toman Era in the Big South

- Liberty has enjoyed success in Big South Conference under head coach Jim Toman, setting several program records for conference wins.
- The Flames posted 19 Big South wins in 2010, the most in program history.
- The top three Big South season wins totals by Liberty have all been under Toman. Each have come in the past three seasons (2009, 2010, 2011)

Big South Records under Toman

Year	Big South	Overall
2012	14-10	38-18
2011	18-9	35-24
2010	*19-8*	*42-19*
2009	17-9	33-21
2008	14-7	35-26-1

school records italicized

2012 Record

at Home	20-10
on Road	13-7
at a Neutral site	5-1
In Day Games	30-13
In Night Games	8-5
Midweek Games	9-5
Weekend Games	29-13
When LU Starter pitches 5+ inn.	18-10
When LU Starter pitches < 5 inn.	20-8
When LU Staff strikes out 10+	5-2
When LU Staff strikes out 12+	3-0
vs. left-handed starter	10-3
vs. right-handed starter	28-15
In one-run games	3-6
In two-run games	5-9
In five-plus run games.	19-1
Extra innings	0-3
After winning a game	28-9
After losing a game	9-9
When LU has 10+ hits	28-7
When LU has 15+ hits	4-0
Hit a home run	22-5
Do not hit a home run	16-13
Opponents do not hit a HR	29-8
Wore red uniforms.	11-5
Wore white uniforms	10-6
Wore grey uniforms.	6-3
Wore blue BP tops	11-4
Played on Monday	0-1
Played on Tuesday	4-3
Played on Wednesday	5-1
Played on Thursday	0-2
Played on Friday	11-2
Played on Saturday	12-5
Played on Sunday	6-4
Series Openers	9-3
Middle Games	10-4
Series Finales	6-6
In Virginia	25-13
In North Carolina	2-2
In South Carolina	9-1
In West Virginia	2-1
In Georgia	0-1

Liberty Versus the Big South

• Liberty, a 21-year member of the Big South Conference, has compiled a 316-220 (.590) record against the Big South Conference's current membership since 1976. The Flames finished 14-10 in league play.

Liberty All-Time Against the Big South

Campbell	15-15
Charleston Southern	43-21
Coastal Carolina	28-53
Gardner-Webb	10-4
High Point	40-23
Presbyterian	12-0
Radford	52-29
UNC Asheville	42-25
VMI	34-11
Winthrop	40-39
Total	**316-220**

With Ducks on the Pond

• Liberty enters the week, hitting .290 with runners in scoring position.
• DH Tyler Cox leads the Flames by hitting .375 with runners in scoring position.

W/Runners in Scoring Position

	Avg.	AB	Hits	RBIs
Tyler Cox	.375	48	18	31
Dalton Sype	.375	64	24	27
Bryan Aanderud	.368	87	32	49
Zack Haley	.302	63	19	20
Justin Sizemore	.300	20	6	11
Andy Smith	.273	66	18	29
Alex Close	.264	72	19	30
Team	**.290**	**682**	**198**	**295**

W/Runners in Scoring Position & 2 Outs

	Avg.	AB	Hits	RBIs
Zack Haley	.355	31	11	11
Tyler Cox	.316	19	6	10
Bryan Aanderud	.265	34	9	11
Dalton Sype	.265	34	9	12
Andy Smith	.259	27	7	9
Alex Close	.250	40	10	15
Ryan Cordell	.160	25	4	7
Team	**.244**	**315**	**77**	**100**

Farewell to Worthington

• For the past 34 years, the Lynchburg home of the Flames has been Worthington Stadium.
• Last weekend, the Liberty baseball program played its last games in the facility. The Flames will move to a new complex for the 2013 season.
• The stadium is named for program architect and the first Liberty head baseball coach, Al Worthington.

Liberty at Worthington in 2012: 20-10 (.667)
During Toman's Tenure: 89-43-1 (.673)
All-Time Record at Worthington: 561-256-6 (.685)

Stadium Milestones
First Game (Known as Liberty Field): March 13, 1979 - Kutztown 9, Liberty 6
Named Worthington Stadium: May 3, 1986 - Liberty 19, Maryland 3
First Night Game: March 28, 2008 - Coastal Carolina 5, Liberty 3 (11 inn.)
Last Game: May 13, 2012 - High Point 13, Liberty 11

Finishing on the Road
• Liberty finished out its 2012 regular season with four road games last week. The Flames split the four games.
• Liberty completed the regular season with a 18-8 record away from Lynchburg. The Flames posted a 13-7 record in away games and 5-1 in neutral site games.

Close Named 2012 Big South Freshman of the Year
• 1B Alex Close was selected by the Big South head coaches as the 2012 Big South Freshman of the Year
• Close becomes the third Flame to garner the award, joining OF Keith Butler (2000) and RHP Tim Harrell (1995)
• Entering the week, Close leads the Big South with 12 home runs. He is hitting .298 with 42 RBIs.
• Close is currently tied with Pat Sipe (1983) for the most home runs in a season by a Liberty freshman in program history.

Four Flames on All-Conference Team
• 2B Bryan Aanderud, SS Zack Haley, OF Ian Parmley and RHP John Niggli were all named to 2012 Big South All-Conference teams.
• Each player recieved his first all-conference mention.
• Parmley and Niggli were selected to the all-conference first team.
• Aanderud and Haley were named to the all-conference second team.
• Parmley also earned inclusion on the Big South All-Academic team.

2012 NCAA Rankings (as of 5/12/12)

Team (288 Ranked)

Category	Rank	Actual
Batting Average	27	0.300
Scoring	15	7.0
Runs	9	364.0
Hits	19	543.0
Doubles Per Game	41	1.96
Doubles	32	102.0
Triples Per Game	35	0.33
Triples	35	17.0
Home Runs Per Game	46	0.71
Home Runs	39	37.0
Slugging Percentage	29	0.436
Stolen Bases Per Game	58	1.38
Stolen Bases	41	72.0
Base on Balls	99	191.0
Sacrifice Bunts	185	33.0
Hit by Pitch	12	81.0
Sacrifice Flies	27	28.0
Earned Run Average	31	3..14
Strikeouts Per Nine Innings	180	6.3
Hits Allowed Per Nine Innings	25	8.01
Walks Allowed Per Nine Innings	178	3.9
Fielding Percentage	20	0.977
Double Plays Per Game	24	0.98
Double Plays	16	51.0
WL Pct	26	0.692

Individual – Top 50

Runs		
Ian Parmley	7	60.0
RBIs		
Bryan Aanderud	30	42.0
Doubles		
Zack Haley	21	19.0
Triples		
Andy Smith	48	5.0
On Base Percentage		
Bryan Aanderud	32	.477
Stolen Bases		
Ian Parmley	24	26.0
ERA		
John Niggli	45	2.10
Victories		
John Niggli	26	8.0

Close Ties Freshman HR Record
• With two home runs in Liberty's 13-8 victory over Radford, Friday, 1B Alex Close tied Pat Sipe's 1983 season total for the most by a freshman in program history at 12.
• The total is ninth on Liberty's all-time single-season home run list.
• Currently, Close leads the Big South in home runs.

Parmley Among Top Liberty Career Base Swipers
• OF Ian Parmley enters the week with 55 career stolen bases. The total places him seventh on Liberty's career list.
• For the second consecutive season, Parmley has entered the program's season top 10 list in the category. He has a person single-season high of 28 steals, which is second in the Big South Conference this season. The total is sixth on Liberty's season list.
• Last season, Parmley had 27 stolen bases, which is also on Liberty's season list, ranking seventh.

Haley Enters Season Doubles List
• With 20 doubles, SS Zack Haley has moved into Liberty's season Top 10 list.
• Haley's season total ties him for eighth with current Liberty assistant Matt Hagen, who hit 20 doubles in 2002.
• Haley is currently the Big South leader in two-base hits.
• Last season, Haley had 10 doubles.
• Former Liberty outfielder Phillip Laurent tops the program's doubles list with 27 doubles in 2006.

Parmley Enters Season Runs Scoring List
• OF Ian Parmley has moved in Liberty's Top 10 season list in runs scored.
• The senior has plated 65 runs this season, placing second on Liberty's season list.
• Parmley is three shy of program leader Chad Miller, who scored 68 runs in 2006.
• He enters the week tied for the Big South lead in the category.
• Parmley has already surpassed his 2011 total of 48 runs scored. In both seasons, he has led the Flames in the category.

Flames Tie Big South Shutout Record
• With a 5-0 win over High Point on May 11, Liberty recorded its 10th shutout of the season, tying the 2000 Winthrop Eagles for the Big South record.
• RHPs John Niggli and Patrick Bankemper combined on the shutout. The two stranded High Point runners at third base on three occasions in the contest.
• The Flames had already more than doubled the previous Liberty record of four shutouts in the year.
• The 1978, 1981 and 2001 teams each pitched four shutouts in a year to set the previous standard.

Four Years of 35 or More Wins
• With a 6-3 victory over High Point on May 12, the Flames earned their 36th win of the year.
• In four of Jim Toman's five years at the helm of the program, Liberty has posted 35 or more wins.
• In 2010, the Flames won a school-record 43 games under Toman.
• Liberty has won 30 or more games in each of the past eight years.

A Shout Out to the Seniors
• On May 12, six members of the Liberty roster were recognized, as the group played in their final home games in a Liberty uniform that weekend.
• This group included - pitchers Patrick Eckelbarger, John Niggli and Jacob Kemmerer, shortstop Zack Haley and outfielders Ian Parmley and Michael Robertson.

Sharing the Saves
• Liberty enters the week with 14 saves. 10 different Flames have recorded at least one this season.
• RHP Jacob Kemmerer leads the Flames with three saves this season.
• RHP Patrick Bankemper and LHP Jared Lyons are the only other Flames with more than one. The two each have two saves.
• The Liberty record for saves in a season is 18 by the 2000 Flames.

Scoring First = Win
• A strong indicator of a Liberty victory in 2012 has been whether the Flames score first in a game.
• Liberty is 33-6 when scoring the first run of a game this season. The Flames are 5-12 when their opponent scores first.
• The Flames won the first 21 contests in which they scored the first run of the game. The streak came to an end on April 1 in a 12-10 setback to Marshall in Beckley, W.Va.
• Liberty has also scored a run in the first inning 27 times this season. The Flames are 21-6 on such occasions.

The Automated ScoreBook
Overall Statistics for Liberty (as of May 19, 2012)
(All games Sorted by Batting avg)

Record: 38-18 Home: 20-10 Away: 13-7 Neutral: 5-1 Big South: 14-10

Player	avg	gp-gs	ab	r	h	2b	3b	hr	rbi	tb	slg%	bb	hp	so	gdp	ob%	sf	sh	sb-att	po	a	e	fld%
19 AANDERUD, Bryan	.372	56-56	207	39	77	9	2	2	52	96	.464	30	15	17	6	.475	5	1	3-4	116	146	9	.967
4 SMITH, Andy	.329	48-46	173	49	57	3	5	8	36	94	.543	21	13	27	2	.429	5	4	9-14	120	6	4	.969
17 PARMLEY, Ian	.318	56-56	233	65	74	10	2	0	25	88	.378	35	5	28	1	.413	3	4	28-32	97	6	1	.990
9 CORDELL, Ryan	.308	50-40	156	34	48	10	1	4	25	72	.462	15	4	21	2	.379	2	2	8-10	174	5	0	1.000
1 HALEY, Zack	.299	56-56	194	44	58	20	2	2	25	88	.454	12	10	31	2	.367	2	6	11-15	83	163	11	.957
12 CLOSE, Alex	.298	48-45	191	32	57	8	2	12	42	105	.550	12	2	33	5	.345	1	0	3-4	364	14	3	.992
5 SYPE, Dalton	.296	56-52	189	28	56	7	3	2	30	75	.397	20	6	28	5	.378	2	9	2-5	42	90	12	.917
22 COX, Tyler	.275	44-38	138	23	38	12	0	5	37	65	.471	18	12	40	1	.398	3	0	0-0	4	1	0	1.000
10 WIMMER, Trey	.222	55-53	194	22	43	12	1	2	21	63	.325	11	3	23	6	.271	2	8	0-0	329	48	6	.984
---																							
7 ROBERTSON, Michael	.333	27-26	102	22	34	6	0	1	24	43	.422	5	7	17	3	.397	2	1	8-10	40	0	0	1.000
24 SIZEMORE, Justin	.310	31-15	58	4	18	4	0	1	11	25	.431	10	4	17	1	.438	1	1	0-1	18	0	0	1.000
20 GRAUER, Danny	.239	18-12	46	9	11	1	0	1	6	15	.326	10	1	9	1	.379	1	0	0-0	41	7	2	.960
30 PERRITT, Ashton	.229	30-6	35	9	8	3	0	0	1	11	.314	4	1	9	0	.325	0	1	5-6	21	2	0	1.000
23 MCCLENDON, Tony	.222	18-0	9	5	2	1	0	1	4	6	.667	2	0	5	0	.364	0	0	0-0	2	0	2	.500
3 RICHARDSON, Josh	.185	17-3	27	5	5	0	0	0	4	5	.185	3	0	3	0	.267	0	0	1-1	14	14	3	.903
2 ROY, Brooks	.000	1-0	0	0	0	0	0	0	0	0	.000	0	0	0	0	.000	0	0	0-0	2	5	0	1.000
14 HERNDON, Carson	.000	1-0	0	0	0	0	0	0	0	0	.000	0	1	0	0	1.000	0	0	0-0	0	1	0	1.000
Totals	.300	56	1952	390	586	106	18	41	343	851	.436	208	84	308	35	.386	29	37	78-102	1495	572	53	.975
Opponents	.246	56	1823	208	448	58	7	23	186	589	.323	221	39	356	47	.338	12	38	39-65	1451	598	101	.953

LOB - Team (470), Opp (432). DPs turned - Team (55), Opp (43). CI - Team (2), WIMMER, T. 2, Opp (1). IBB - Team (8), AANDERUD, B. 3, PARMLEY, I. 2, CLOSE, A. 1, CORDELL, R. 1, SMITH, A. 1, Opp (12). Picked off - SMITH, A. 2, PARMLEY, I. 2, RICHARDSON 1, SYPE, D. 1, HALEY, Z. 1.

(All games Sorted by Earned run avg)

Player	era	w-l	app	gs	cg	sho	sv	ip	h	r	er	bb	so	2b	3b	hr	b/avg	wp	hp	bk	sfa	sha
25 NIGGLI, John	2.07	8-3	14	13	2	1/3	1	91.1	89	24	21	24	64	12	0	4	.264	6	6	0	0	7
11 KEMMERER, Jacob	2.90	4-4	18	8	0	0/1	3	59.0	55	25	19	18	31	5	2	2	.248	5	2	1	1	3
21 ECKELBARGER, Patrick	3.51	6-1	14	13	2	1/3	0	66.2	55	27	26	30	55	8	1	4	.224	5	3	0	0	4
---																						
38 DUDLEY, TIM	0.00	0-0	4	1	0	0/2	1	7.2	4	0	0	0	3	0	0	0	.154	0	0	0	1	0
30 PERRITT, Ashton	0.00	0-0	2	0	0	0/2	0	2.0	1	0	0	2	2	0	0	0	.143	0	0	0	0	0
3 RICHARDSON, Josh	0.00	0-0	1	0	0	0/0	0	1.1	0	0	0	1	1	0	0	0	.000	1	0	0	0	0
13 LAMBERT, Trey	2.53	2-0	14	3	0	0/0	1	21.1	17	6	6	11	11	1	1	1	.230	3	2	0	2	2
6 CLOWERS, Shawn	2.63	2-0	12	0	0	0/0	1	13.2	13	8	4	10	8	2	0	1	.250	2	1	0	0	0
2 ROY, Brooks	2.78	4-0	13	6	0	0/1	0	35.2	30	15	11	9	17	2	0	2	.233	4	1	0	0	3
55 BANKEMPER, Patrick	2.83	3-2	25	0	0	0/1	2	28.2	28	10	9	17	32	3	0	1	.280	6	3	0	4	5
34 YOUNG, Kody	2.95	1-0	11	2	0	0/2	1	18.1	19	7	6	10	14	5	0	1	.284	2	1	0	0	2
33 MARTIN, Willi	3.00	0-0	3	0	0	0/1	0	3.0	3	1	1	3	3	1	0	0	.273	0	2	0	0	1
16 LYONS, Jared	3.04	3-4	23	2	0	0/1	2	47.1	38	17	16	16	34	6	1	2	.235	1	3	0	3	4
8 FORSLUND, Blake	3.58	2-2	19	0	0	0/2	0	32.2	25	15	13	34	33	5	0	1	.217	5	7	0	1	2
26 BROWN, Daniel	3.65	0-0	12	0	0	0/2	0	12.1	12	7	5	4	10	1	0	0	.250	0	4	0	0	1
31 MARSH, Matt	3.68	0-1	8	0	0	0/0	0	14.2	14	7	6	5	12	3	0	0	.250	2	1	0	0	1
14 HERNDON, Carson	4.60	3-1	13	6	0	0/3	1	31.1	27	23	16	20	19	2	1	3	.225	1	2	0	0	2
20 GRAUER, Danny	10.12	0-0	4	0	0	0/1	1	2.2	3	5	3	3	3	2	0	0	.273	0	0	0	0	0
12 CLOSE, Alex	10.38	0-0	4	1	0	0/1	0	4.1	7	5	5	3	2	0	1	0	.368	0	1	0	0	0
17 PARMLEY, Ian	12.46	0-0	1	1	0	0/0	0	4.1	8	6	6	1	2	0	0	1	.444	0	0	0	0	1
Totals	3.12	38-18	56	56	4	10/8	14	498.1	448	208	173	221	356	58	7	23	.246	43	39	1	12	38
Opponents	6.01	18-38	56	56	1	2/2	9	483.2	586	390	323	208	308	106	18	41	.300	63	84	6	29	37

PB - Team (8), WIMMER, T. 6, CLOSE, A. 2, Opp (6). Pickoffs - Team (7), WIMMER, T. 4, LAMBERT, T. 1, NIGGLI, J. 1, KEMMERER, J. 1, Opp (6). SBA/ATT - WIMMER, T. (35-58), ECKELBARGER (8-9), ROY, B. (3-9), KEMMERER, J. (3-8), FORSLUND, B. (4-6), GRAUER, D. (5-6), LYONS, J. (5-6), BANKEMPER, P (4-5), LAMBERT, T. (3-4), BROWN, D. (3-4), NIGGLI, J. (1-4), YOUNG, K. (1-3), CLOWERS, S. (2-3), HERNDON, C. (1-1), COX, T. (0-1), MARSH, M. (0-1), PARMLEY, I. (0-1).

PLAYER GAME-BY-GAME BATTING

AB-R-H-RBI

Opponent	Date	#19 AANDERU	#12 CLOSE,A	#9 CORDELL,	#22 COX,T	#20 GRAUER,D	#1 HALEY,Z	#23 MCCLEND	#17 PARMLEY,I	#30 PERRITT,A	#3 RICHARDS	#7 ROBERTS	#24 SIZEMORE	#4 SMITH,A	#5 SYPE,D	#10 WIMMER,T
Richmond	02-17-12	5-0-3-1	.....	4-0-0-0	4-0-2-2	4-1-1-3	4-2-2-0	Def	4-2-2-0	0-0-0-0	1-0-0-0	4-3-3-3	1-0-0-0	2-3-1-1	1-0-0-0	5-1-0-0
Towson	02-18-12	5-0-2-1	1-0-0-0	5-0-1-0	4-0-2-1	1-1-1-1	4-1-1-0	1-0-0-0	5-2-2-0	Def	1-0-0-0	5-1-3-3	Def	5-1-1-1	3-1-1-0	5-1-2-0
Towson	02-18-12	3-1-2-1	4-0-1-0	0-1-0-0	4-2-3-5	.....	4-1-0-0	Def	5-3-4-0	Def	1-0-0-0	4-3-1-2	1-0-1-0	4-1-1-1	5-0-1-1	5-0-0-0
The Citadel	02-19-12	4-1-1-1	1-1-1-1	3-2-1-1	3-0-0-1	.....	4-1-2-1	0-1-0-0	6-1-2-0	.....	.....	3-1-2-0	Def	4-1-1-1	4-1-2-3	4-1-2-2
Radford	02-22-12	4-0-1-0	.....	2-0-0-0	3-1-0-0	.....	3-1-1-1	.....	3-0-0-0	.....	.....	4-1-1-0	.....	4-2-3-2	3-0-1-0	2-1-1-1
Siena	02-24-12	4-1-3-2	4-1-2-0	.....	2-1-0-0	.....	3-0-1-1	.....	5-1-2-0	.....	.....	5-1-1-0	.....	2-1-1-1	2-0-0-0	4-0-1-1
Siena	02-25-12	2-0-0-0	.....	1-0-0-0	3-0-1-1	.....	2-0-1-0	.....	2-0-0-0	.....	.....	3-1-1-0	1-0-1-0	3-0-1-0	2-0-0-0	2-0-0-0
Siena	02-25-12	3-1-3-1	.....	4-0-2-2	4-1-1-1	.....	2-2-1-0	0-1-0-0	4-1-2-0	Def	.....	4-1-1-1	.....	2-0-0-1	3-0-0-0	2-0-1-1
Siena	02-26-12	2-0-1-0	.....	4-2-1-0	3-0-0-0	.....	3-0-3-2	.....	4-0-0-1	.....	.....	5-0-1-0	.....	4-0-1-0	3-0-1-1	4-2-2-0
Virginia	02-28-12	5-0-1-1	1-0-0-0	4-1-1-0	3-2-1-1	.....	4-1-1-1	Def	5-1-1-0	.....	.....	4-0-2-1	0-0-0-0	3-2-1-0	5-1-1-1	5-0-2-2
Coppin State	03-03-12	2-0-0-0	3-0-1-0	0-1-0-0	0-0-0-1	.....	3-0-0-0	.....	2-1-0-0	.....	.....	3-0-0-0	3-0-0-0	3-0-0-0	2-0-1-1	3-0-0-0
Coppin State	03-03-12	5-1-2-2	2-1-0-0	3-1-1-2	.....	.....	2-2-2-1	1-0-0-0	3-2-0-1	.....	2-0-1-1	1-2-1-2	1-0-1-0	1-2-1-1	4-2-2-1	3-1-1-3
Coppin State	03-04-12	5-1-3-5	5-0-2-1	1-0-0-0	.....	.....	3-1-0-0	0-1-0-1	4-3-3-1	0-1-0-0	1-0-0-0	4-1-1-0	3-0-1-0	4-3-2-1	4-2-1-0	3-0-0-0
Old Dominion	03-06-12	3-1-0-1	5-2-3-4	4-1-1-2	.....	.....	4-1-1-1	.....	6-1-2-1	.....	.....	3-1-0-0	.....	5-2-3-1	3-1-1-0	5-0-3-0
St. John's	03-09-12	3-1-2-2	5-1-1-0	5-0-2-5	.....	.....	4-2-2-0	.....	3-3-1-0	0-1-0-0	.....	4-1-2-4	.....	3-2-1-1	2-1-0-0	5-0-0-0
St. John's	03-10-12	5-0-0-1	.....	4-0-1-0	1-0-0-0	.....	4-2-1-0	.....	4-2-1-0	.....	.....	4-0-1-1	3-0-1-0	4-3-2-1	4-0-1-0	4-0-0-0
St. John's	03-10-12	4-0-2-0	.....	4-0-0-1	4-1-1-0	.....	3-0-0-0	.....	3-1-1-0	.....	.....	4-2-2-0	.....	3-0-0-0	4-0-1-1	3-0-0-1
St. John's	03-11-12	2-0-0-0	4-0-1-0	Def	4-0-0-0	.....	4-1-1-0	.....	3-0-1-0	Def	.....	5-0-1-1	.....	3-0-0-0	3-0-1-0	4-0-0-0
Bryant	03-13-12	1-1-0-0	3-0-1-0	2-0-0-0	1-0-0-0	.....	4-0-0-0	1-0-0-0	4-0-0-0	1-0-1-0	.....	1-0-1-2	.....	4-1-1-0	4-0-0-0	4-0-0-0
James Madison	03-14-12	5-2-2-0	5-0-1-0	Def	3-0-1-3	.....	4-1-2-1	1-1-1-1	3-1-1-0	4-1-1-0	3-0-0-1	.....	0-0-0-0	5-3-2-1	Def	4-0-0-0
Presbyterian	03-16-12	5-1-4-4	4-0-0-0	2-0-0-0	5-2-2-3	.....	3-1-2-1	Def	6-2-1-2	2-1-0-0	1-0-0-0	.....	1-0-0-0	3-2-1-2	4-3-3-1	4-1-1-0
Presbyterian	03-17-12	3-1-2-2	3-0-1-2	5-1-1-0	4-1-2-0	.....	4-1-1-0	Def	3-1-2-1	1-0-1-0	.....	.....	1-0-0-0	5-0-1-0	4-0-0-0	4-0-1-0
Presbyterian	03-18-12	5-3-2-0	5-2-2-1	6-1-4-1	.....	.....	3-0-0-1	1-1-1-2	5-1-2-0	1-0-0-0	1-0-0-0	.....	3-2-2-4	4-1-1-0	4-0-1-1	3-2-1-1
Old Dominion	03-21-12	4-1-3-1	4-0-1-0	5-0-0-0	4-2-2-5	.....	2-3-2-0	.....	4-3-2-2	2-0-0-0	.....	.....	.....	3-1-1-1	5-1-2-0	3-1-2-1
Gardner-Webb	03-23-12	4-1-2-1	3-1-1-1	Def	1-0-0-0	.....	3-0-1-1	.....	4-0-1-1	.....	.....	4-1-1-0	.....	4-0-0-0	3-0-0-0	4-1-2-0
Gardner-Webb	03-23-12	4-2-1-0	5-2-3-4	3-2-2-0	3-1-1-1	.....	2-0-0-0	1-0-0-0	5-0-1-1	Def	.....	.....	0-0-0-0	5-1-2-0	4-0-1-1	3-0-2-1
Gardner-Webb	03-24-12	3-1-1-0	4-1-0-1	2-0-1-0	0-0-0-0	.....	4-0-0-0	Def	3-1-1-0	Def	Def	.....	1-0-0-1	4-1-1-0	4-0-0-0	3-0-0-1
VCU	03-27-12	4-0-0-0	4-1-0-0	4-0-2-1	1-0-0-0	4-0-0-0	4-0-0-0	.....	4-0-1-0	.....	2-0-0-0	.....	.....	3-1-2-1	1-0-0-0	4-0-0-0
Marshall	03-30-12	3-2-2-2	5-1-3-2	4-1-2-1	4-0-2-1	.....	3-1-0-0	.....	5-1-0-1	Def	.....	.....	.....	5-2-2-0	4-0-0-1	4-0-0-0
Marshall	03-31-12	5-1-2-2	6-0-1-0	3-2-2-1	2-1-1-0	.....	5-2-2-1	.....	5-1-3-0	Def	.....	.....	3-0-1-1	3-0-0-1	5-1-3-0	4-1-2-1
Marshall	04-01-12	4-0-0-1	.....	4-0-1-2	3-1-1-0	5-1-1-0	2-2-1-0	.....	4-2-2-2	Def	.....	.....	2-0-1-0	4-1-3-2	3-2-1-0	4-1-1-0
VCU	04-04-12	2-1-1-0	5-0-1-0	5-0-1-1	3-0-0-1	.....	4-0-2-1	.....	4-1-1-0	.....	.....	.....	1-0-0-0	4-1-1-0	4-1-1-0	4-0-1-0
Campbell	04-06-12	3-0-2-2	4-1-1-1	4-0-0-0	.....	.....	4-0-1-0	.....	4-3-4-0	.....	.....	.....	3-0-1-2	4-1-0-0	3-0-0-0	4-0-0-0
Campbell	04-07-12	1-0-0-1	4-1-1-2	.....	.....	.....	3-1-0-0	.....	4-2-1-0	4-0-1-0	.....	.....	4-1-1-0	5-1-3-4	2-1-1-0	4-1-1-0
Campbell	04-07-12	4-2-3-0	5-0-1-2	.....	4-1-0-0	2-1-1-1	5-0-1-1	1-0-0-0	5-0-0-0	4-0-0-0	Def	.....	1-0-0-0	3-1-2-0	5-1-2-0	.....
James Madison	04-10-12	4-0-1-1	5-1-2-1	.....	.....	4-1-2-0	4-0-1-0	.....	5-1-3-0	4-1-1-0	3-1-1-1	.....	.....	.....	3-0-1-1	4-0-1-0
Winthrop	04-13-12	5-0-0-0	4-1-2-0	4-2-3-0	.....	3-1-1-0	4-0-1-2	.....	4-1-1-0	4-1-0-0	.....	.....	.....	.....	3-0-3-2	3-1-1-3
Winthrop	04-14-12	4-0-0-0	5-0-1-0	4-2-2-0	4-0-2-0	3-1-1-0	5-0-2-1	.....	5-1-2-2	Def	.....	.....	4-0-2-0	.....	3-1-2-1	1-0-0-0
Winthrop	04-15-12	4-0-3-3	6-0-1-0	5-4-4-2	3-0-1-0	1-0-0-0	3-2-1-1	1-0-0-0	3-2-1-1	2-0-0-0	1-0-1-1	.....	2-0-0-0	3-1-1-2	4-1-2-0	3-1-1-0
Georgia	04-16-12	4-1-1-0	4-1-3-0	4-0-0-0	3-0-1-1	1-0-0-0	4-0-1-0	.....	5-0-1-0	.....	.....	.....	.....	4-1-2-0	3-0-1-1	3-0-1-0
North Carolina	04-18-12	4-0-1-0	3-0-0-1	3-0-1-0	3-1-2-2	.....	4-2-2-0	.....	5-0-1-0	.....	.....	.....	.....	5-1-2-1	3-0-0-0	4-1-1-1
UNC Asheville	04-20-12	5-3-2-0	5-0-1-2	5-0-1-0	7-0-3-1	1-1-1-0	5-0-2-1	.....	7-0-0-0	2-0-0-0	2-1-0-0	.....	.....	4-0-0-0	4-0-1-1	1-1-1-0
UNC Asheville	04-21-12	3-0-1-0	4-0-1-0	4-0-3-0	4-0-0-0	4-0-0-0	3-0-0-0	.....	4-0-0-0	.....	.....	.....	.....	.....	4-0-1-0	4-0-1-0
UNC Asheville	04-22-12	4-2-1-3	5-2-2-4	5-3-1-0	4-1-0-0	.....	1-0-0-0	.....	4-3-2-2	0-1-0-0	4-2-2-0	.....	4-1-3-3	.....	4-1-2-2	6-0-0-0
James Madison	04-24-12	4-0-3-2	4-2-1-2	5-1-1-1	3-1-1-2	2-0-0-0	3-1-2-2	1-0-0-0	5-3-1-2	1-2-1-0	1-0-0-0	.....	3-0-0-0	.....	3-2-1-0	4-0-1-0
Coastal Carolina	04-26-12	4-0-0-0	4-2-2-1	5-0-1-0	4-1-1-0	2-0-0-0	4-0-0-0	.....	4-0-2-0	Def	.....	.....	1-0-0-0	Def	4-0-3-1	2-0-0-0
Coastal Carolina	04-27-12	4-0-0-0	3-0-0-0	3-0-0-0	3-0-0-0	4-1-1-0	2-0-0-0	.....	3-0-1-2	.....	.....	.....	.....	1-0-0-0	2-0-0-0	3-1-2-0
Coastal Carolina	04-28-12	4-0-0-0	4-0-0-0	4-0-1-0	4-0-1-0	Def	3-0-1-0	.....	4-0-1-1	.....	.....	.....	3-0-1-0	.....	2-1-0-0	3-0-0-0
North Carolina A&T	05-02-12	4-1-2-0	4-1-3-1	4-2-2-2	.....	.....	4-1-1-1	.....	4-1-1-0	3-0-2-1	.....	.....	3-0-0-0	.....	4-0-1-1	3-0-0-0
High Point	05-11-12	3-1-1-2	4-0-0-0	Def	3-0-1-1	.....	4-0-1-0	.....	4-2-1-0	.....	.....	4-0-0-0	.....	4-0-1-0	4-1-2-2	3-1-2-0
High Point	05-12-12	0-0-0-0	4-1-3-2	.....	4-1-1-1	.....	2-1-0-0	.....	3-1-2-0	.....	3-1-0-0	3-0-1-0	.....	4-1-1-2	3-0-0-1	4-0-0-0
High Point	05-13-12	4-1-1-1	5-1-1-2	.....	5-1-1-2	1-0-0-0	4-1-1-0	.....	3-2-0-0	.....	.....	5-1-2-0	.....	4-2-2-5	4-1-2-0	4-1-1-1
Virginia Tech	05-15-12	4-0-2-0	5-0-1-0	3-1-0-0	.....	.....	4-0-3-0	.....	5-1-1-0	.....	.....	4-0-2-1	.....	5-0-1-0	3-1-1-1	3-0-1-0
Radford	05-17-12	3-0-1-0	4-0-1-0	Def	2-0-0-0	.....	3-0-0-0	.....	4-0-1-0	Def	.....	4-0-1-0	2-0-1-0	4-0-0-0	3-0-1-0	4-0-0-0
Radford	05-18-12	5-1-2-2	4-2-2-4	1-2-1-0	.....	.....	5-3-3-2	.....	5-3-3-1	.....	.....	3-1-1-1	.....	5-1-3-1	5-0-1-1	4-0-0-0
Radford	05-19-12	5-2-2-3	1-2-0-0	0-1-0-0	2-0-0-0	4-0-1-1	4-3-1-0	.....	4-1-2-0	.....	.....	5-0-1-2	3-0-0-0	3-1-1-0	5-0-1-2	Def

MISCELLANEOUS STATS

Multiple Hit Games	2	3	4	5+	Total
19 AANDERUD, Bryan	17	8	1	-	26
17 PARMLEY, Ian	15	4	2	-	21
1 HALEY, Zack	13	3	-	-	16
4 SMITH, Andy	10	5	-	-	15
12 CLOSE, Alex	8	6	-	-	14
5 SYPE, Dalton	9	4	-	-	13
9 CORDELL, Ryan	8	2	2	-	12
10 WIMMER, Trey	10	1	-	-	11
22 COX, Tyler	8	2	-	-	10
7 ROBERTSON, Micha	6	2	-	-	8
24 SIZEMORE, Justin	2	1	-	-	3
3 RICHARDSON, Josh	1	-	-	-	1
20 GRAUER, Danny	1	-	-	-	1
30 PERRITT, Ashton	1	-	-	-	1
TEAM	109	38	5	0	152

Multiple RBI Games	2	3	4	5+	Total
19 AANDERUD, Bryan	10	3	1	1	15
12 CLOSE, Alex	8	-	4	-	12
22 COX, Tyler	4	2	-	2	8
4 SMITH, Andy	5	-	1	1	7
9 CORDELL, Ryan	6	-	-	1	7
7 ROBERTSON, Micha	4	2	1	-	7
17 PARMLEY, Ian	7	-	-	-	7
5 SYPE, Dalton	4	1	-	-	5
10 WIMMER, Trey	2	2	-	-	4
1 HALEY, Zack	4	-	-	-	4
24 SIZEMORE, Justin	1	1	1	-	3
20 GRAUER, Danny	-	1	-	-	1
23 MCCLENDON, Tony	1	-	-	-	1
TEAM	56	12	8	5	81

Hitting Streaks	Longest	Current
12 CLOSE, Alex	11	-
7 ROBERTSON, Micha	10	6
17 PARMLEY, Ian	9	4
19 AANDERUD, Bryan	8	7
1 HALEY, Zack	8	2
5 SYPE, Dalton	7	5
4 SMITH, Andy	7	2
9 CORDELL, Ryan	7	1
10 WIMMER, Trey	6	-
22 COX, Tyler	5	-
20 GRAUER, Danny	5	1
24 SIZEMORE, Justin	3	-
30 PERRITT, Ashton	2	2
23 MCCLENDON, Tony	2	-
3 RICHARDSON, Josh	2	-

Reached Base Streaks	Longest	Current
4 SMITH, Andy	39	2
7 ROBERTSON, Micha	20	6
19 AANDERUD, Bryan	14	7
1 HALEY, Zack	14	2
17 PARMLEY, Ian	13	13
12 CLOSE, Alex	11	6
5 SYPE, Dalton	11	5
22 COX, Tyler	10	-
20 GRAUER, Danny	8	1
9 CORDELL, Ryan	8	4
24 SIZEMORE, Justin	7	-
10 WIMMER, Trey	6	-
30 PERRITT, Ashton	4	2
3 RICHARDSON, Josh	2	-
23 MCCLENDON, Tony	2	-

2012 LIBERTY BASEBALL
Games Summary for Liberty (as of May 21, 2012)
(All games)

Score by innings	1	2	3	4	5	6	7	8	9	EX	Total
Liberty	61	42	50	39	39	41	41	43	34	0	390
Opponents	13	26	33	11	35	38	18	17	13	4	208

Record when ...

Overall	38-18	After 6 leading	32-2
Conference	14-10	..... trailing	3-9
Non-Conference	24-8	..... tied	3-7
Home games	20-10	After 7 leading	31-1
Away games	13-7	..... trailing	2-10
Neutral site	5-1	..... tied	3-6
Day games	30-13	After 8 leading	33-0
Night games	8-5	..... trailing	2-12
vs Left starter	10-3	..... tied	1-5
vs Right starter	28-15		
1-Run games	3-6	Hit 0 home runs	15-13
2-Run games	5-9	... 1 home run	13-4
5+Run games	19-1	... 2+ home runs	10-1
Extra innings	0-3		
Shutouts	10-2	Opponent 0 home runs	29-8
		..... 1 home run	6-9
Scoring 0-2 runs	2-7	..... 2+ HRs	3-1
..... 3-5 runs	8-6		
..... 6-9 runs	13-3	Made 0 errors	17-5
..... 10+ runs	15-2	.... 1 error	12-10
		.... 2+ errors	9-3
Opponent 0-2 runs	20-1		
..... 3-5 runs	12-9	Opp. made 0 errors	6-5
..... 6-9 runs	6-6	..... 1 error	9-5
..... 10+ runs	0-2	..... 2+ errors	23-8
Scored in 1st inning	21-6	Out-hit opponent	29-5
Opp. scored in 1st	4-5	Out-hit by opponent	8-9
Scores first	33-6	Hits are tied	1-4
Opp. scores first	5-12		

Record when team scores:

Runs	0	1	2	3	4	5	6	7	8	9	10+
W-L	0-2	1-2	1-3	0-3	3-2	5-1	4-2	2-1	5-0	2-0	15-2

Record when opponent scores:

Runs	0	1	2	3	4	5	6	7	8	9	10+
W-L	10-0	5-0	5-1	6-1	4-4	2-4	4-2	0-3	1-0	1-1	0-2

Record when leading after:

Inn.	1	2	3	4	5	6	7	8
W-L	18-6	22-5	31-4	33-6	32-5	32-2	31-1	33-0

Record when trailing after:

Inn.	1	2	3	4	5	6	7	8
W-L	0-3	3-6	4-12	3-11	4-11	3-9	2-10	2-12

Record when tied after:

Inn.	1	2	3	4	5	6	7	8
W-L	20-9	13-7	3-2	2-1	2-2	3-7	3-6	1-5

Current winning streak: 2
Longest winning streak: 9
Longest losing streak: 3

Home attendance : 11091 (25 dates avg = 443)
Away attendance : 10619 (26 dates avg = 408)
Total attendance: 21710 (51 dates avg = 425)

2012 LIBERTY BASEBALL

Individual Season/Career Summary for Liberty (as of May 21, 2012)

(All games Sorted by Batting avg)

Record: 38-18 Home: 20-10 Away: 13-7 Neutral: 5-1 Big South: 14-10

	SEASON													CAREER												
Player	Avg	G-GS	AB	R	H	2B	3B	HR	RBI	BB	Hbp	SO	Sb-Att	Avg	G-GS	AB	R	H	2B	3B	HR	RBI	BB	Hbp	SO	Sb-Att
19 AANDERUD, Bryan	.372	56-56	207	39	77	9	2	2	52	30	15	17	3-4	.372	56-56	207	39	77	9	2	2	52	30	15	17	3-4
4 SMITH, Andy	.329	48-46	173	49	57	3	5	8	36	21	13	27	9-14	.329	48-46	173	49	57	3	5	8	36	21	13	27	9-14
17 PARMLEY, Ian	.318	56-56	233	65	74	10	2	0	25	35	5	28	28-32	.316	111-110	443	113	140	18	6	0	44	60	5	61	55-69
9 CORDELL, Ryan	.308	50-40	156	34	48	10	1	4	25	15	4	21	8-10	.294	69-55	211	43	62	12	1	6	31	17	6	36	10-12
1 HALEY, Zack	.299	56-56	194	44	58	20	2	2	25	12	10	31	11-15	.292	104-104	342	72	100	30	3	4	44	20	25	64	20-27
12 CLOSE, Alex	.298	48-45	191	32	57	8	2	12	42	12	2	33	3-4	.298	48-45	191	32	57	8	2	12	42	12	2	33	3-4
5 SYPE, Dalton	.296	56-52	189	28	56	7	3	2	30	20	6	28	2-5	.294	66-59	218	31	64	7	3	2	36	21	6	31	3-7
10 WIMMER, Trey	.222	55-53	194	22	43	12	1	2	21	11	3	23	0-0	.256	167-146	551	69	141	32	1	12	88	37	13	77	0-2
---																										
7 ROBERTSON, Michael	.333	27-26	102	22	34	6	0	1	24	5	7	17	8-10	.327	139-137	495	100	162	31	6	7	102	31	36	84	30-39
24 SIZEMORE, Justin	.310	31-15	58	4	18	4	0	1	11	10	4	17	0-1	.246	87-50	183	20	45	9	0	5	30	27	7	51	1-2
22 COX, Tyler	.275	44-38	138	23	38	12	0	5	37	18	12	40	0-0	.275	44-38	138	23	38	12	0	5	37	18	12	40	0-0
20 GRAUER, Danny	.239	18-12	46	9	11	1	0	1	6	10	1	9	0-0	.239	18-12	46	9	11	1	0	1	6	10	1	9	0-0
30 PERRITT, Ashton	.229	30-6	35	9	8	3	0	0	1	4	1	9	5-6	.229	30-6	35	9	8	3	0	0	1	4	1	9	5-6
23 MCCLENDON, Tony	.222	18-0	9	5	2	1	0	1	4	2	0	5	0-0	.125	23-2	16	7	2	1	0	1	4	3	2	11	0-0
3 RICHARDSON, Josh	.185	17-3	27	5	5	0	0	0	4	3	0	3	1-1	.197	32-13	66	16	13	2	0	2	11	12	0	10	2-2
2 ROY, Brooks	.000	1-0	0	0	0	0	0	0	0	0	0	0	0-0	.000	1-0	0	0	0	0	0	0	0	0	0	0	0-0
14 HERNDON, Carson	.000	1-0	0	0	0	0	0	0	0	0	1	0	0-0	.000	1-0	0	0	0	0	0	0	0	0	1	0	0-0
Totals	.300	56-56	1952	390	586	106	18	41	343	208	84	308	78-102													
Opponents	.246	56-56	1823	208	448	58	7	23	186	221	39	356	39-65													

(All games Sorted by Earned run avg)

	SEASON													CAREER												
Player	ERA	W-L	App	GS	CG	Sho	Sv	IP	H	R	ER	BB	SO	ERA	W-L	App	GS	CG	Sho	Sv	IP	H	R	ER	BB	SO
25 NIGGLI, John	2.07	8-3	14	13	2	1	1	91.1	89	24	21	24	64	2.85	12-7	29	26	3	1	1	176.2	174	63	56	40	107
11 KEMMERER, Jacob	2.90	4-4	18	8	0	0	3	59.0	55	25	19	18	31	2.97	4-4	33	9	0	0	3	88.0	79	37	29	29	51
21 ECKELBARGER, Patrick	3.51	6-1	14	13	2	1	0	66.2	55	27	26	30	55	5.21	7-4	25	15	2	1	0	84.2	93	52	49	41	66
---																										
38 DUDLEY, TIM	0.00	0-0	4	1	0	0	1	7.2	4	0	0	0	3	4.83	1-0	16	3	0	0	1	31.2	35	20	17	7	23
30 PERRITT, Ashton	0.00	0-0	2	0	0	0	0	2.0	1	0	0	2	2	0.00	0-0	2	0	0	0	0	2.0	1	0	0	2	2
3 RICHARDSON, Josh	0.00	0-0	1	0	0	0	0	1.1	0	0	0	1	1	4.12	1-2	25	1	0	0	8	43.2	43	25	20	15	40
13 LAMBERT, Trey	2.53	2-0	14	3	0	0	1	21.1	17	6	6	11	11	2.53	2-0	14	3	0	0	1	21.1	17	6	6	11	11
6 CLOWERS, Shawn	2.63	2-0	12	0	0	0	1	13.2	13	8	4	10	8	2.63	2-0	12	0	0	0	1	13.2	13	8	4	10	8
2 ROY, Brooks	2.78	4-0	13	6	0	0	0	35.2	30	15	11	9	17	2.78	4-0	13	6	0	0	0	35.2	30	15	11	9	17
55 BANKEMPER, Patrick	2.83	3-2	25	0	0	0	2	28.2	28	10	9	17	32	2.83	3-2	25	0	0	0	2	28.2	28	10	9	17	32
34 YOUNG, Kody	2.95	1-0	11	2	0	0	1	18.1	19	7	6	10	14	2.95	1-0	11	2	0	0	1	18.1	19	7	6	10	14
33 MARTIN, Willi	3.00	0-0	3	0	0	0	0	3.0	3	1	1	3	3	12.91	0-0	10	0	0	0	0	7.2	16	12	11	5	7
16 LYONS, Jared	3.04	3-4	23	2	0	0	2	47.1	38	17	16	16	34	3.04	3-4	23	2	0	0	2	47.1	38	17	16	16	34
8 FORSLUND, Blake	3.58	2-2	19	0	0	0	0	32.2	25	15	13	34	33	5.47	3-4	28	4	0	0	0	54.1	57	41	33	49	55
26 BROWN, Daniel	3.65	0-0	12	0	0	0	0	12.1	12	7	5	4	10	4.87	0-0	19	0	0	0	0	20.1	18	14	11	8	15
31 MARSH, Matt	3.68	0-1	8	0	0	0	0	14.2	14	7	6	5	12	3.68	0-1	8	0	0	0	0	14.2	14	7	6	5	12
14 HERNDON, Carson	4.60	3-1	13	6	0	0	1	31.1	27	23	16	20	19	4.60	3-1	13	6	0	0	1	31.1	27	23	16	20	19
20 GRAUER, Danny	10.12	0-0	4	0	0	0	1	2.2	3	5	3	3	3	10.12	0-0	4	0	0	0	1	2.2	3	5	3	3	3
12 CLOSE, Alex	10.38	0-0	4	1	0	0	0	4.1	7	5	5	3	2	10.38	0-0	4	1	0	0	0	4.1	7	5	5	3	2
17 PARMLEY, Ian	12.46	0-0	1	1	0	0	0	4.1	8	6	6	1	2	12.46	0-0	1	1	0	0	0	4.1	8	6	6	1	2
Totals	3.12	38-18	56	56	4	10	14	498.1	448	208	173	221	356													

STARTERS BY POSITION

Date	OPP	C	1B	2B	3B	SS	LF	CF	RF	DH
2/17	Richmond	Grauer	Cordell	Aanderud	Wimmer	Haley	Parmley	Smith	Robertson	Cox
2/18	Towson	Grauer	Cordell	Aanderud	Wimmer	Haley	Parmley	Smith	Robertson	Cox
2/18	Towson	Wimmer	Close	Aanderud	Sype	Haley	Parmley	Smith	Robertson	Cox
2/19	The Citadel	Cox	Wimmer	Aanderud	Sype	Haley	Cordell	Smith	Robertson	Parmley
2/22	RADFORD	Wimmer	Cordell	Aanderud	Sype	Haley	Parmley	Smith	Robertson	Cox
2/24	SIENA	Wimmer	Close	Aanderud	Sype	Haley	Parmley	Smith	Robertson	Cox
2/25	SIENA	Wimmer	Sizemore	Aanderud	Sype	Haley	Parmley	Smith	Robertson	Cox
2/25	SIENA	Wimmer	Cordell	Aanderud	Sype	Haley	Parmley	Smith	Robertson	Cox
2/26	SIENA	Wimmer	Cordell	Aanderud	Sype	Haley	Parmley	Smith	Robertson	Cox
2/28	Virginia	Wimmer	Cordell	Aanderud	Sype	Haley	Parmley	Smith	Robertson	Cox
3/3	COPPIN ST.	Wimmer	Close	Aanderud	Sype	Haley	Parmley	Smith	Robertson	Cox
3/3	COPPIN ST.	Wimmer	Cordell	Aanderud	Sype	Haley	Parmley	Smith	Robertson	Close
3/4	COPPIN ST.	Wimmer	Close	Aanderud	Sype	Haley	Parmley	Smith	Robertson	Sizemore
3/6	Old Dominion	Wimmer	Cordell	Aanderud	Sype	Haley	Parmley	Smith	Robertson	Close
3/9	ST. JOHN'S	Wimmer	Cordell	Aanderud	Sype	Haley	Parmley	Smith	Robertson	Close
3/10	ST. JOHN'S	Wimmer	Cordell	Aanderud	Sype	Haley	Parmley	Smith	Robertson	Sizemore
3/10	ST. JOHN'S	Wimmer	Cordell	Aanderud	Sype	Haley	Parmley	Smith	Robertson	Cox
3/11	ST. JOHN'S	Wimmer	Close	Aanderud	Sype	Haley	Parmley	Smith	Robertson	Cox
3/13	BRYANT	Wimmer	Close	Aanderud	Sype	Haley	Parmley	Smith	Cordell	Cox
3/14	JMU	Wimmer	Close	Aanderud	Richardson	Haley	Parmley	Smith	Perritt	Cox
3/16	Presbyterian	Wimmer	Close	Aanderud	Sype	Haley	Parmley	Smith	Cordell	Cox
3/17	Presbyterian	Wimmer	Close	Aanderud	Sype	Haley	Parmley	Smith	Cordell	Cox
3/18	Presbyterian	Wimmer	Close	Aanderud	Sype	Haley	Parmley	Smith	Cordell	Sizemore
3/21	ODU	Wimmer	Close	Aanderud	Sype	Haley	Parmley	Smith	Cordell	Cox
3/23	G-WEBB	Wimmer	Close	Aanderud	Sype	Haley	Parmley	Smith	Robertson	Cox
3/23	G-WEBB	Wimmer	Close	Aanderud	Sype	Haley	Parmley	Smith	Cordell	Cox
3/24	G-WEBB	Wimmer	Close	Aanderud	Sype	Haley	Parmley	Smith	Cordell	Sizemore
3/27	VCU	Wimmer	Close	Aanderud	Richardson	Haley	Parmley	Smith	Cordell	Grauer
3/30	Marshall	Wimmer	Close	Aanderud	Sype	Haley	Parmley	Smith	Cordell	Cox
3/31	Marshall	Wimmer	Close	Aanderud	Sype	Haley	Parmley	Smith	Cordell	Sizemore
4/1	Marshall	Wimmer	Grauer	Aanderud	Sype	Haley	Parmley	Smith	Cordell	Sizemore
4/4	VCU	Wimmer	Close	Aanderud	Sype	Haley	Parmley	Smith	Cordell	Cox
4/6	CAMPBELL	Wimmer	Close	Aanderud	Sype	Haley	Parmley	Smith	Cordell	Sizemore
4/7	CAMPBELL	Wimmer	Close	Aanderud	Sype	Haley	Parmley	Smtih	Perritt	Sizemore
4/7	CAMPBELL	Grauer	Close	Aanderud	Sype	Haley	Parmley	Smith	Perritt	Cox
4/10	JMU	Wimmer	Close	Aanderud	Sype	Haley	Parmley	Perritt	Richardson	Grauer
4/13	Winthrop	Wimmer	Close	Aanderud	Sype	Haley	Parmley	Perritt	Cordell	Grauer
4/14	Winthrop	Grauer	Close	Aanderud	Sype	Haley	Parmley	Cordell	Sizemore	Cox
4/15	Winthrop	Wimmer	Close	Aanderud	Sype	Haley	Parmley	Smith	Cordell	Cox
4/16	Georgia	Wimmer	Close	Aanderud	Sype	Haley	Parmley	Smith	Cordell	Cox
4/18	North Carolina	Wimmer	Close	Aanderud	Sype	Haley	Parmley	Smith	Cordell	Cox
4/20	UNC Asheville	Wimmer	Close	Aanderud	Sype	Haley	Parmley	Smith	Cordell	Cox
4/21	UNC Asheville	Wimmer	Close	Aanderud	Sype	Haley	Parmley	Cordell	Grauer	Cox
4/22	UNC Asheville	Wimmer	Close	Aanderud	Sype	Haley	Parmley	Cordell	Sizemore	Cox
4/24	JMU	Wimmer	Close	Aanderud	Sype	Haley	Parmley	Cordell	Sizemore	Cox
4/26	COASTAL	Wimmer	Close	Aanderud	Sype	Haley	Parmley	Cordell	Grauer	Cox
4/27	COASTAL	Wimmer	Close	Aanderud	Sype	Haley	Parmley	Cordell	Grauer	Cox
4/28	COASTAL	Wimmer	Close	Aanderud	Sype	Haley	Parmley	Cordell	Sizemore	Cox
5/2	NC A&T	Wimmer	Close	Aanderud	Sype	Haley	Parmley	Perritt	Cordell	Sizemore
5/11	HIGH POINT	Wimmer	Close	Aamderud	Sype	Haley	Parmley	Smith	Robertson	Cox
5/12	HIGH POINT	Wimmer	Close	Aamderud	Sype	Haley	Parmley	Smith	Robertson	Cox
5/13	HIGH POINT	Wimmer	Close	Aamderud	Sype	Haley	Parmley	Smith	Robertson	Cox
5/15	Virginia Tech	Wimmer	Close	Aanderud	Sype	Haley	Parmley	Smith	Cordell	Robertson
5/17	Radford	Wimmer	Close	Aanderud	Sype	Haley	Parmley	Smith	Robertson	Cox
5/18	Radford	Wimmer	Close	Aanderud	Sype	Haley	Parmley	Smith	Cordell	Robertson
5/19	Radford	Grauer	Close	Aanderud	Sype	Haley	Parmley	Smith	Roberston	Sizemore

STARTERS BY BATTING ORDER

Date	OPP	1	2	3	4	5	6	7	8	9
2/16	Richmond	Parmley	Smith	Robertson	Grauer	Cox	Aanderurd	Cordell	Wimmer	Haley
2/17	Towson	Parmley	Smith	Robertson	Grauer	Cox	Aanderurd	Cordell	Wimmer	Haley
2/17	Towson	Parmley	Smith	Robertson	Cox	Aanderud	Close	Wimmer	Sype	Haley
2/18	The Citadel	Parmley	Smith	Robertson	Cox	Aanderud	Cordell	Wimmer	Sype	Haley
2/16	RADFORD	Parmley	Smith	Robertson	Cox	Aanderud	Cordell	Wimmer	Sype	Haley
2/24	SIENA	Parmley	Smith	Robertson	Cox	Aanderud	Wimmer	Close	Sype	Haley
2/25	SIENA	Parmley	Smith	Robertson	Cox	Aanderud	Wimmer	Sizemore	Sype	Haley
2/25	SIENA	Parmley	Smith	Roberston	Cox	Aanderud	Wimmer	Cordell	Sype	Haley
2/26	SIENA	Parmley	Smith	Robertson	Cox	Aanderud	Wimmer	Cordell	Sype	Haley
2/28	Virginia	Parmley	Smith	Robertson	Cox	Aanderud	Wimmer	Cordell	Sype	Haley
3/3	COPPIN ST.	Parmley	Smith	Robertson	Cox	Aanderud	Wimmer	Close	Sype	Haley
3/3	COPPIN ST.	Parmley	Smith	Robertson	Aanderud	Cordell	Close	Wimmer	Sype	Haley
3/4	COPPIN ST.	Parmley	Smith	Robertson	Aanderud	Sizemore	Close	Wimmer	Sype	Haley
3/6	Old Dominion	Parmley	Smith	Robertson	Aanderud	Cordell	Close	Wimmer	Sype	Haley
3/9	ST. JOHN'S	Parmley	Smith	Robertson	Aanderud	Close	Cordell	Wimmer	Sype	Haley
3/10	ST. JOHN'S	Parmley	Smith	Robertson	Aanderud	Sizemore	Cordell	Wimmer	Sype	Haley
3/10	ST. JOHN'S	Parmley	Smith	Robertson	Cox	Aanderud	Cordell	Wimmer	Sype	Haley
3/11	ST. JOHN'S	Parmley	Smith	Robertson	Cox	Aanderud	Close	Wimmer	Sype	Haley
3/13	BRYANT	Parmley	Smith	Aanderud	Cox	Close	Cordell	Wimmer	Sype	Haley
3/14	JMU	Parmley	Smith	Aanderud	Cox	Close	Richardson	Wimmer	Perritt	Haley
3/16	Presbyterian	Parmley	Smith	Aanderud	Cox	Close	Cordell	Wimmer	Sype	Haley
3/17	Presbyterian	Parmley	Smith	Aanderud	Cox	Close	Cordell	Wimmer	Sype	Haley
3/18	Presbyterian	Parmley	Smith	Aanderud	Sizemore	Close	Cordell	Wimmer	Sype	Haley
3/21	ODU	Parmley	Smith	Aanderud	Cox	Close	Cordell	Wimmer	Sype	Haley
3/23	G-WEBB	Parmley	Smith	Robertson	Cox	Aanderud	Close	Wimmer	Sype	Haley
3/23	G-WEBB	Parmley	Smith	Aanderud	Cox	Close	Cordell	Wimmer	Sype	Haley
3/24	G-WEBB	Parmley	Smith	Aanderud	Sizemore	Close	Cordell	Wimmer	Sype	Haley
3/27	VCU	Parmley	Smith	Aanderud	Grauer	Close	Cordell	Wimmer	Sype	Haley
3/30	Marshall	Parmley	Smith	Aanderud	Cox	Close	Cordell	Wimmer	Sype	Haley
3/31	Marshall	Parmley	Smith	Aanderud	Sizemore	Close	Cordell	Wimmer	Sype	Haley
4/1	Marshall	Parmley	Smith	Aanderud	Sizemore	Grauer	Cordell	Wimmer	Sype	Haley
4/4	VCU	Parmley	Smith	Aanderud	Cox	Close	Cordell	Wimmer	Sype	Haley
4/6	Campbell	Parmley	Smith	Aanderud	Sizemore	Close	Cordell	Wimmer	Sype	Haley
4/7	Campbell	Parmley	Smith	Aanderud	Sizemore	Close	Perrit	Wimmer	Sype	Haley
4/7	Campbell	Parmley	Smith	Aanderud	Cox	Close	Grauer	Perritt	Sype	Haley
4/10	JMU	Parmley	Haley	Aanderud	Grauer	Close	Richardson	Wimmer	Sype	Perritt
4/13	Winthrop	Parmley	Haley	Aanderud	Grauer	Close	Cordell	Wimmer	Sype	Perritt
4/14	Winthrop	Parmley	Haley	Aanderud	Cox	Close	Grauer	Cordell	Sizemore	Sype
4/15	Winthrop	Parmley	Smith	Aanderud	Cox	Close	Cordell	Wimmer	Sype	Haley
4/16	Georgia	Parmley	Smith	Aanderud	Cox	Close	Cordell	Wimmer	Sype	Haley
4/18	North Carolina	Parmley	Smith	Aanderud	Cox	Close	Cordell	Wimmer	Sype	Haley
4/20	UNC Asheville	Parmley	Smith	Aanderud	Cox	Close	Cordell	Wimmer	Sype	Haley
4/21	UNC Asheville	Parmley	Cordell	Aanderud	Cox	Grauer	Close	Wimmer	Sype	Haley
4/22	UNC Asheville	Parmley	Cordell	Aanderud	Sizemore	Cox	Close	Wimmer	Sype	Haley
4/24	JMU	Parmley	Cordell	Aanderud	Cox	Close	Sizemore	Wimmer	Sype	Haley
4/26	COASTAL	Parmley	Cordell	Aanderud	Cox	Close	Grauer	Wimmer	Sype	Haley
4/27	COASTAL	Parmley	Cordell	Aanderud	Cox	Close	Grauer	Wimmer	Sype	Haley
4/28	COASTAL	Parmley	Cordell	Aanderud	Cox	Close	Sizemore	Wimmer	Sype	Haley
5/2	NC A&T	Parmley	Cordell	Aanderud	Sizemore	Close	Perritt	Wimmer	Sype	Haley
5/11	HIGH POINT	Parmley	Smith	Aanderud	Cox	Close	Robertson	Wimmer	Sype	Haley
5/12	HIGH POINT	Parmley	Smith	Aanderud	Cox	Close	Robertson	Wimmer	Sype	Haley
5/13	HIGH POINT	Parmley	Smith	Aanderud	Cox	Close	Robertson	Wimmer	Sype	Haley
5/15	Virginia Tech	Parmley	Smith	Robertson	Close	Aanderud	Cordell	Wimmer	Sype	Haley
5/17	Radford	Parmley	Smith	Robertson	Close	Aanderud	Cox	Wimmer	Sype	Haley
5/18	Radford	Parmley	Smith	Robertson	Close	Aanderud	Cordell	Wimmer	Sype	Haley
5/19	Radford	Parmley	Smith	Robertson	Close	Aanderud	Sizemore	Grauer	Sype	Haley

2012 LIBERTY BASEBALL
Conference statistics for Liberty (as of May 21, 2012)
(Big South games only Sorted by Batting avg)

Record: 14-10 Home: 6-6 Away: 8-4 Big South: 14-10

Player	avg	gp-gs	ab	r	h	2b	3b	hr	rbi	tb	slg%	bb	hp	so	gdp	ob%	sf	sh	sb-att	po	a	e	fld%
19 AANDERUD, Bryan	.348	24-24	89	21	31	3	2	2	24	44	.494	15	7	8	4	.469	2	0	2-3	48	70	7	.944
5 SYPE, Dalton	.333	24-24	87	11	29	4	0	2	16	39	.448	12	1	10	0	.420	0	5	1-3	20	39	8	.881
17 PARMLEY, Ian	.320	24-24	100	26	32	4	1	0	14	38	.380	15	3	14	1	.417	2	2	10-11	34	2	1	.973
4 SMITH, Andy	.290	19-17	69	14	20	0	3	3	16	35	.507	8	2	7	2	.370	2	1	5-7	56	4	3	.952
12 CLOSE, Alex	.273	24-24	99	19	27	5	1	8	29	58	.586	8	1	19	2	.333	0	0	1-2	212	9	2	.991
22 COX, Tyler	.242	19-17	66	9	16	3	0	2	9	25	.379	7	6	18	0	.367	0	0	0-0	0	0	0	.000
10 WIMMER, Trey	.230	23-21	74	11	17	6	1	0	7	25	.338	6	2	10	2	.305	0	5	0-0	121	11	0	1.000
1 HALEY, Zack	.229	24-24	83	13	19	3	2	1	11	29	.349	5	4	13	1	.298	2	3	4-5	40	73	6	.950
---																							
9 CORDELL, Ryan	.403	20-16	62	18	25	4	0	2	3	35	.565	8	0	7	0	.471	0	1	3-3	46	0	0	1.000
24 SIZEMORE, Justin	.333	15-8	33	4	11	2	0	1	10	16	.485	7	2	11	0	.465	1	0	0-0	2	0	0	1.000
7 ROBERTSON, Michael	.250	7-7	28	3	7	0	0	0	3	7	.250	0	1	5	1	.267	1	1	1-1	11	0	0	1.000
3 RICHARDSON, Josh	.250	8-0	12	4	3	0	0	0	1	3	.250	1	0	2	0	.308	0	0	1-1	7	8	3	.833
23 MCCLENDON, Tony	.250	7-0	4	1	1	0	0	1	2	4	1.000	0	0	3	0	.250	0	0	0-0	2	0	1	.667
20 GRAUER, Danny	.240	11-7	25	5	6	0	0	1	2	9	.360	8	1	5	0	.441	0	0	0-0	28	5	2	.943
30 PERRITT, Ashton	.100	14-3	20	3	2	2	0	0	0	4	.200	2	1	6	0	.217	0	0	1-1	13	1	0	1.000
2 ROY, Brooks	.000	1-0	0	0	0	0	0	0	0	0	.000	0	0	0	0	.000	0	0	0-0	0	4	0	1.000
Totals	.289	24	851	162	246	36	10	23	147	371	.436	102	31	138	13	.381	10	18	29-37	655	258	33	.965
Opponents	.257	24	812	105	209	25	3	12	93	276	.340	104	18	142	25	.352	6	25	15-19	647	245	30	.967

LOB - Team (203), Opp (205). DPs turned - Team (31), Opp (16). IBB - Team (5), AANDERUD, B. 2, PARMLEY, I. 1, CORDELL, R. 1, CLOSE, A. 1, Opp (6). Picked off - RICHARDSON 1, PARMLEY, I. 1, SMITH, A. 1.

(Big South games only Sorted by Earned run avg)

Player	era	w-l	app	gs	cg	sho	sv	ip	h	r	er	bb	so	2b	3b	hr	b/avg	wp	hp	bk	sfa	sha
11 KEMMERER, Jacob	2.05	2-2	11	3	0	0/1	2	30.2	26	10	7	8	16	3	2	1	.226	5	0	0	1	3
25 NIGGLI, John	2.38	4-3	8	8	1	0/2	0	56.2	55	17	15	16	34	5	0	3	.263	3	4	0	0	7
21 ECKELBARGER, Patrick	3.96	3-1	8	7	1	0/1	0	38.2	34	18	17	20	28	6	1	3	.236	5	1	0	0	3
---																						
6 CLOWERS, Shawn	0.00	0-0	3	0	0	0/0	1	3.0	2	0	0	2	1	0	0	0	.182	1	1	0	0	0
34 YOUNG, Kody	0.00	0-0	2	0	0	0/0	0	1.2	1	0	0	2	1	0	0	0	.250	0	0	0	0	0
26 BROWN, Daniel	0.00	0-0	2	0	0	0/1	0	1.2	2	1	0	1	1	0	0	0	.286	0	2	0	0	1
3 RICHARDSON, Josh	0.00	0-0	1	0	0	0/0	0	1.1	0	0	0	1	1	0	0	0	.000	1	0	0	0	0
55 BANKEMPER, Patrick	1.74	1-0	11	0	0	0/1	2	10.1	6	2	2	8	5	1	0	0	.214	3	0	0	2	3
13 LAMBERT, Trey	1.93	0-0	4	0	0	0/0	0	4.2	9	1	1	2	4	0	0	0	.429	1	1	0	0	1
16 LYONS, Jared	3.60	2-1	8	0	0	0/0	0	15.0	12	6	6	6	13	2	0	0	.240	0	2	0	2	1
8 FORSLUND, Blake	3.95	1-1	8	0	0	0/0	0	13.2	11	7	6	14	20	2	0	0	.234	4	3	0	1	2
31 MARSH, Matt	4.50	0-1	5	0	0	0/0	0	10.0	12	6	5	5	9	2	0	0	.293	2	0	0	0	0
2 ROY, Brooks	4.80	0-0	5	3	0	0/1	0	15.0	16	12	8	5	5	1	0	2	.267	2	1	0	0	2
14 HERNDON, Carson	8.59	1-1	6	3	0	0/0	0	14.2	19	21	14	13	3	1	0	3	.306	1	2	0	0	2
33 MARTIN, Willi	9.00	0-0	1	0	0	0/0	0	1.0	2	1	1	1	1	1	0	0	.400	0	1	0	0	0
20 GRAUER, Danny	27.00	0-0	1	0	0	0/0	0	0.1	2	3	1	0	0	1	0	0	.500	0	0	0	0	0
Totals	3.42	14-10	24	24	2	3/3	5	218.1	209	105	83	104	142	25	3	12	.257	28	18	0	6	25
Opponents	5.80	10-14	24	24	0	2/2	5	215.2	246	162	139	102	138	36	10	23	.289	26	31	2	10	18

PB - Team (4), CLOSE, A. 2, WIMMER, T. 2, Opp (2). Pickoffs - Team (5), WIMMER, T. 3, KEMMERER, J. 1, NIGGLI, J. 1, Opp (2).
SBA/ATT - WIMMER, T. (11-14), GRAUER, D. (4-5), ECKELBARGER (4-4), LYONS, J. (2-3), FORSLUND, B. (2-3), ROY, B. (1-2), CLOWERS, S. (2-2), KEMMERER, J. (1-1), HERNDON, C. (1-1), NIGGLI, J. (1-1), BANKEMPER, P (1-1), MARSH, M. (0-1).

PITCHERS' TALLY -

LIBERTY RECORD BY STARTING PITCHER

PITCHER	RECORD	PCT.
Tim Dudley	1-0	1.000
Trey Lambert	3-0	1.000
Ian Parmley	1-0	1.000
Carson Herndon	5-1	.833
John Niggli	10-3	.769
Patrick Eckelbarger	9-4	.692
Brooks Roy	4-2	.667
Kody Young	1-1	.500
Jared Lyons	1-1	.500
Jacob Kemmerer	3-5	.375
Alex Close	0-1	.000

STARTERS' RUN SUPPORT

PITCHER	STARTS	AVG.
Patrick Eckelbarger	**13**	**6.5**
High: 14 vs. Coppin State (3/3)		
Low: 1 vs. Siena (2/25)		
John Niggli	**13**	**5.85**
High: 13 vs. Presbyterian College (3/16)		
Low: 0 at Radford (5/17)		
Jacob Kemmerer	**8**	**10.0**
High: 13 at. Presbyterian College (3/18)		
Low: 1 vs. St. John's (3/11)		
Carson Herndon	**6**	**10.8**
High: 16 at. UNC Asehville (4/22)		
Low: 6 vs. N.C. A&T (5/2)		
Trey Lambert	**3**	**6.7**
High: 12 vs. James Madison (4/24)		
Low: 4 vs. Siena (2/26), St. John's (3/10)		
Jared Lyons	**2**	**9.5**
High: 13 vs. Coppin State (3/4)		
Low: 6 vs. Bryant (3/13)		
Brooks Roy	**6**	**6.0**
High: 13 at Radford (5/18)		
Low: 3 vs. Coastal Carolina (4/26)		
Kody Young	**2**	**4.0**
High: 6 vs. Radford (2/22)		
Low: 2 vs. VCU (3/27)		
Alex Close	**1**	**7.0**
High: 7 vs. Siena (2/25)		
Low: 7 vs. Siena (2/25)		
Tim Dudley	**1**	**8.0**
High: 8 at Virginia (2/28)		
Low: 8 at Virginia (2/28)		
Ian Parmley	**1**	**11.0**
High: 11 at The Citadel (2/19)		
Low: 11 at The Citadel (2/19)		

BIG INNINGS FOUR-PLUS RUNS

LIBERTY

DATE	OPP	INN.	RUNS	RESULT
2/17	vs. Richmond	1	4	W, 12-0
2/17	vs. Richmond	8	4	W, 12-0
2/19	at The Citadel	9	7	W, 11-9
3/3	COPPIN STATE	2	10	W, 14-0
3/4	COPPIN STATE	8	6	W, 13-1
3/6	at Old Dominion	1	4	W, 10-6
3/6	at Old Dominion	3	4	W, 10-6
3/9	ST. JOHN'S	5	4	W, 12-2
3/9	ST. JOHN'S	8	4	W, 12-2
3/16	at Presbyterian	8	8	W, 13-4
3/18	at Presbyterian	7	5	W, 13-3
3/21	OLD DOMINION	5	4	W, 12-6
3/23	GARDNER-WEBB	3	5	W, 8-0
3/24	GARDNER-WEBB	6	4	L, 5-4
4/13	at Winthrop	2	4	W, 7-0
4/14	at Winthrop	4	4	L, 5-6
4/22	at UNC Asheville	3	4	W, 16-6
4/22	at UNC Asheville	7	6	W, 16-6
4/12	HIGH POINT	1	8	L, 11-13
5/19	at Radford	9	6	W, 10-5

OPPONENT

DATE	OPP	INN.	RUNS	RESULT
2/19	at The Citadel	5	6	W, 11-9
2/25	SIENA	2	4	L, 7-9
3/21	OLD DOMINION	6	5	W, 12-6
3/31	vs. Marshall	5	4	W, 9-5
4/1	vs. Marshall	6	5	L, 10-12
4/1	vs. Marshall	8	4	L, 10-12
4/20	at UNC Asheville	3	4	L, 6-7 (13)
4/12	HIGH POINT	2	7	L, 11-13
5/19	at Radford	5	4	W, 10-5

HOME RUN LISTING

DATE	PLAYER	OPP.	INN.	ON BASE	OUT	RESULT
2/18	Tyler Cox	vs. Towson	6	1	0	W, 12-3
2/18	Michael Robertson	vs. Towson	7	1	2	W,12-3
2/19	Trey Wimmer	The Citadel	6	1	1	W, 11-9
2/23	Andy Smith	RADFORD	3	1	2	W, 6-3
3/6	Alex Close	at Old Dominion	1	2	2	W, 10-6
3/6	Ryan Cordell	at Old Dominion	3	1	1	W, 10-6
3/6	Alex Close	at Old Dominion	3	0	1	W, 10-6
3/9	Andy Smith	ST. JOHN'S	1	0	1	W, 12-2
3/10	Andy Smith	ST. JOHN'S	6	0	2	W, 7-4
3/16	Tyler Cox	at Presbyterian	8	0	0	W, 13-4
3/16	Tyler Cox	at Presbyterian	8	1	2	W, 13-4
3/18	Justin Sizemore	at Presbyterian	1	2	1	W, 13-3
3/18	Tony McClendon	at Presbyterian	9	1	2	W, 13-3
3/21	Tyler Cox	OLD DOMINION	2	2	2	W, 12-6
3/23	Bryan Aanderud	GARDNER-WEBB	7	0	2	W, 4-3
3/24	Alex Close	GARDNER-WEBB	3	3	0	W, 8-0
3/27	Andy Smith	VCU	4	0	0	L, 2-4 (10)
4/1	Andy Smith	vs. Marshall	1	0	1	L, 10-12
4/6	Alex Close	CAMPBELL	6	0	0	W. 5-4
4/7	Andy Smith	CAMPBELL	1	1	0	W, 8-6
4/7	Alex Close	CAMPBELL	5	1	2	W. 8-6
4/7	Danny Grauer	CAMPBELL	8	0	1	L, 6-7
4/10	Alex Close	JAMES MADISON	5	0	0	W, 5-1
4/15	Ryan Cordell	at Winthrop	3	0	0	W, 11-1
4/15	Ryan Cordell	at Winthrop	5	0	0	W, 11-1
4/18	Tyler Cox	at North Carolina	2	0	0	W, 5-3
4/18	Trey Wimmer	at North Carolina	9	0	0	W, 5-3
4/22	Dalton Sype	at UNC Asheville	5	0	0	W, 16-6
4/22	Alex Close	at UNC Asheville	7	0	0	W, 16-6
4/24	Alex Close	at James Madison	5	1	1	W, 12-1
4/26	Alex Close	COASTAL	2	0	0	L, 3-5
5/2	Zack Haley	N.C. A&T	4	0	0	W, 6-2
5/2	Ryan Cordell	N.C. A&T	7	0	1	W, 6-2
5/11	Dalton Sype	HIGH POINT	2	1	2	W, 5-0
5/12	Andy Smith	HIGH POINT	5	1	0	W, 6-3
5/13	Alex Close	HIGH POINT	1	1	0	L, 11-13
5/13	Andy Smith	HIGH POINT	3	2	1	L. 11-13
5/14	Alex Close	Radford	3	0	0	W, 13-8
5/14	Alex Close	Radford	8	1	1	W, 13-8
5/14	Zack Haley	Radford	9	0	1	W, 13-8
5/15	Bryan Aanderud	Radford	2	1	0	W, 10-5

2012 LIBERTY BASEBALL
Team Game-by-Game for Liberty (as of May 21, 2012)
Batting (All games)

Date	Opponent	ab	r	h	rbi	2b	3b	hr	bb	ibb	sb	cs	hbp	sac	sf	gdp	k	po	a	e	avg
02-17-12	vs Richmond	39	12	14	10	2	0	0	2	0	3	0	2	1	1	1	5	27	10	1	.359
02-18-12	vs Towson	45	8	16	7	4	0	0	1	0	2	1	0	0	0	0	6	27	10	0	.357
02-18-12	vs Towson	40	12	14	10	6	1	2	5	0	3	0	0	0	0	1	8	27	5	0	.355
02-19-12	at The Citadel	36	11	14	11	3	1	1	2	0	1	0	6	0	2	3	2	27	12	0	.363
02-22-12	RADFORD	28	6	8	4	1	0	1	0	0	2	1	2	2	1	0	5	27	14	1	.351
02-24-12	SIENA	31	6	11	5	5	0	0	2	0	0	2	4	1	1	0	3	27	12	0	.352
02-25-12	SIENA	21	1	5	1	3	0	0	1	1	0	0	0	0	0	0	4	21	7	1	.342
02-25-12	SIENA	28	7	11	7	1	0	0	2	0	0	0	2	2	1	2	3	21	9	1	.347
02-26-12	SIENA	32	4	10	4	0	1	0	3	0	1	1	2	2	1	0	7	27	9	0	.343
02-28-12	at Virginia	39	8	11	7	2	1	0	4	0	1	0	1	0	0	0	5	27	9	1	.336
03-03-12	COPPIN STATE	24	2	2	2	0	1	0	4	0	2	0	1	0	2	0	0	27	8	1	.320
03-03-12	COPPIN STATE	28	14	12	14	1	1	0	6	0	1	0	4	0	2	1	0	21	5	0	.327
03-04-12	COPPIN STATE	37	13	13	9	1	1	0	5	0	1	1	1	0	0	1	4	27	12	1	.329
03-06-12	at Old Dominion	38	10	14	10	2	1	3	3	0	3	0	2	2	1	1	6	27	11	1	.333
03-09-12	ST. JOHN'S	34	12	11	12	1	0	1	6	0	4	1	3	0	0	0	8	27	14	1	.332
03-10-12	ST. JOHN'S	37	7	8	3	1	0	1	3	1	0	0	0	0	0	1	4	27	8	0	.324
03-10-12	ST. JOHN'S	32	4	7	3	1	0	0	1	0	1	1	1	0	1	0	7	27	7	0	.318
03-11-12	ST. JOHN'S	32	1	5	1	1	0	0	5	0	0	0	3	0	0	1	9	27	10	2	.309
03-13-12	BRYANT	30	2	4	2	1	0	0	5	0	0	1	1	0	0	1	4	27	15	0	.301
03-14-12	JAMES MADISON	37	9	11	7	4	0	0	4	0	2	0	0	0	0	0	2	27	9	0	.301
*03-16-12	at Presbyterian	40	13	14	13	0	1	2	2	0	2	0	2	1	1	0	6	27	12	2	.304
*03-17-12	at Presbyterian	37	5	12	5	2	0	0	2	0	2	0	2	1	1	0	5	27	8	3	.305
*03-18-12	at Presbyterian	41	13	16	11	4	2	2	7	0	2	0	1	1	1	0	4	27	7	2	.309
03-21-12	OLD DOMINION	36	12	15	10	5	0	1	6	0	2	1	3	1	1	1	5	27	7	2	.314
*03-23-12	GARDNER-WEBB	30	4	8	4	0	1	1	4	0	1	1	2	0	2	1	2	27	9	0	.312
*03-23-12	GARDNER-WEBB	35	8	13	8	4	1	1	3	0	1	0	3	0	0	2	7	27	12	0	.315
*03-24-12	GARDNER-WEBB	28	4	4	3	0	0	0	6	1	2	2	3	1	0	1	4	27	12	0	.309
03-27-12	VCU	35	2	5	2	2	0	1	2	0	0	0	2	1	0	0	8	30	12	1	.303
03-30-12	vs Marshall	37	8	11	8	3	0	0	2	0	3	0	3	0	2	0	13	27	9	1	.303
03-31-12	vs Marshall	41	9	17	7	2	0	0	4	0	4	1	2	2	1	0	9	27	8	0	.307
04-01-12	vs Marshall	35	10	12	7	3	0	1	4	0	4	2	1	1	0	2	8	24	9	1	.309
04-04-12	at VCU	36	4	9	3	2	0	0	5	1	1	0	1	0	0	1	8	26	12	2	.307
*04-06-12	CAMPBELL	33	5	9	5	1	0	1	5	3	1	1	1	0	1	0	6	27	16	0	.306
*04-07-12	CAMPBELL	31	8	9	7	2	0	2	3	0	1	1	2	1	1	0	6	27	4	3	.305
*04-07-12	CAMPBELL	39	6	10	4	1	2	1	6	0	1	0	0	0	0	0	6	30	9	5	.304
04-10-12	JAMES MADISON	36	5	13	4	1	0	1	4	0	2	0	0	1	0	0	2	27	8	0	.305
*04-13-12	at Winthrop	34	7	12	7	3	0	0	2	0	1	1	0	3	0	0	10	27	12	0	.307
*04-14-12	at Winthrop	38	5	14	4	1	0	0	3	0	1	0	1	0	0	1	8	26	12	1	.308
*04-15-12	at Winthrop	41	11	16	10	2	1	2	5	0	2	0	2	1	1	0	3	27	13	2	.311
04-16-12	at Georgia	35	3	11	2	1	0	0	1	0	0	1	0	0	1	1	6	24	9	0	.311
04-18-12	at North Carolina	34	5	10	5	2	0	2	3	0	0	1	0	1	1	0	7	27	14	0	.311
*04-20-12	at UNC Asheville	48	6	12	5	2	0	0	8	0	0	0	2	1	0	2	10	38	14	1	.309
*04-21-12	at UNC Asheville	34	0	7	0	3	0	0	1	0	0	0	0	0	0	0	11	24	17	1	.306
*04-22-12	at UNC Asheville	41	16	13	14	0	0	2	11	0	1	0	1	0	1	0	3	27	14	2	.307
04-24-12	at James Madison	39	12	12	11	6	0	1	7	0	3	0	4	0	0	1	5	27	9	1	.307
*04-26-12	COASTAL CAROLINA	34	3	9	2	1	0	1	2	0	0	0	2	1	0	2	5	27	6	1	.306
*04-27-12	COASTAL CAROLINA	28	2	4	2	0	0	0	5	0	0	0	1	1	0	0	5	27	10	0	.303
*04-28-12	COASTAL CAROLINA	31	1	5	1	1	0	0	2	0	0	0	0	0	0	1	3	27	14	0	.300
05-02-12	NORTH CAROLINA A&T	33	6	12	6	2	0	2	1	0	1	0	1	2	0	2	1	27	8	0	.302
*05-11-12	HIGH POINT	33	5	9	5	3	0	1	2	0	0	0	2	0	0	1	3	27	15	2	.301
*05-12-12	HIGH POINT	30	6	8	6	2	0	1	4	0	4	0	2	2	0	0	4	27	5	1	.300
*05-13-12	HIGH POINT	39	11	11	11	1	1	2	5	0	3	0	0	0	0	0	4	27	9	1	.300
05-15-12	at Virginia Tech	36	3	12	2	1	0	0	3	0	2	1	1	0	0	1	6	25	13	1	.301
*05-17-12	at Radford	33	0	6	0	1	0	0	2	0	0	0	0	0	0	0	13	24	11	1	.299
*05-18-12	at Radford	37	13	16	12	0	1	3	5	0	2	2	0	4	1	0	5	27	7	4	.301
*05-19-12	at Radford	36	10	9	8	2	0	1	7	1	2	0	2	0	0	2	5	27	10	1	.300
Totals		1952	390	586	343	106	18	41	208	8	78	24	84	37	29	35	308	1495	572	53	.300

2012 LIBERTY BASEBALL
Team Game-by-Game for Liberty (as of May 21, 2012)
Pitching (All games)

Date	Opponent	ip	h	r	er	bb	so	2b	3b	hr	wp	bk	hbp	dp	ibb	score	w-l	sv	era
02-17-12	vs Richmond	9.0	6	0	0	4	6	2	0	0	0	0	0	1	0	12-0	1-0	0	0.00
02-18-12	vs Towson	9.0	6	0	0	2	8	0	0	0	0	0	1	1	0	8-0	2-0	0	0.00
02-18-12	vs Towson	9.0	6	3	3	4	5	1	0	0	0	0	1	1	0	12-3	3-0	0	1.00
02-19-12	at The Citadel	9.0	13	9	9	4	5	0	0	1	0	0	3	3	1	11-9	4-0	1	3.00
02-22-12	RADFORD	9.0	10	3	2	3	4	2	0	0	1	0	0	0	0	6-3	5-0	2	2.80
02-24-12	SIENA	9.0	13	2	2	0	7	1	0	0	0	0	0	4	0	6-2	6-0	3	2.67
02-25-12	SIENA	7.0	3	0	0	2	6	0	0	0	0	0	0	0	0	1-0	7-0	3	2.36
02-25-12	SIENA	7.0	11	9	8	9	3	0	1	0	1	0	1	0	1	7-9	7-1	3	3.18
02-26-12	SIENA	9.0	2	2	2	3	4	0	1	0	0	0	0	0	0	4-2	8-1	3	3.04
02-28-12	at Virginia	9.0	2	0	0	6	9	0	0	0	1	0	0	1	0	8-0	9-1	4	2.72
03-03-12	COPPIN STATE	9.0	2	0	0	2	12	0	0	0	1	0	0	0	0	2-0	10-1	4	2.46
03-03-12	COPPIN STATE	7.0	3	0	0	1	12	0	0	0	0	0	0	0	0	14-0	11-1	4	2.29
03-04-12	COPPIN STATE	9.0	4	1	0	3	12	0	0	0	0	0	2	1	0	13-1	12-1	4	2.11
03-06-12	at Old Dominion	9.0	18	6	5	7	5	3	0	1	0	0	0	2	0	10-6	13-1	4	2.33
03-09-12	ST. JOHN'S	9.0	8	2	2	1	8	2	0	1	0	0	0	1	0	12-2	14-1	4	2.30
03-10-12	ST. JOHN'S	9.0	9	4	4	5	8	1	0	0	0	0	2	2	0	7-4	15-1	5	2.41
03-10-12	ST. JOHN'S	9.0	6	1	1	2	5	0	0	1	0	0	0	0	0	4-1	16-1	6	2.33
03-11-12	ST. JOHN'S	9.0	5	3	3	5	5	1	0	1	0	0	1	0	1	1-3	16-2	6	2.37
03-13-12	BRYANT	9.0	7	6	6	2	8	2	0	2	2	0	2	1	0	2-6	16-3	6	2.56
03-14-12	JAMES MADISON	9.0	1	0	0	3	8	0	0	0	0	0	1	0	0	9-0	17-3	6	2.43
*03-16-12	at Presbyterian	9.0	11	4	4	6	6	1	0	0	0	0	1	2	1	13-4	18-3	6	2.51
*03-17-12	at Presbyterian	9.0	4	2	2	0	5	0	0	2	0	0	0	1	0	5-2	19-3	6	2.48
*03-18-12	at Presbyterian	9.0	11	3	1	4	7	1	0	0	2	0	0	0	0	13-3	20-3	6	2.42
03-21-12	OLD DOMINION	9.0	7	6	1	5	9	1	0	0	1	0	3	1	0	12-6	21-3	6	2.36
*03-23-12	GARDNER-WEBB	9.0	5	3	3	1	2	1	0	1	0	0	1	1	0	4-3	22-3	6	2.38
*03-23-12	GARDNER-WEBB	9.0	5	0	0	3	7	2	0	0	0	0	1	3	0	8-0	23-3	6	2.29
*03-24-12	GARDNER-WEBB	9.0	14	5	5	1	4	2	0	0	0	0	0	0	0	4-5	23-4	6	2.39
03-27-12	VCU	10.0	9	4	3	3	6	2	0	1	1	0	0	1	0	2-4	23-5	6	2.40
03-30-12	vs Marshall	9.0	14	4	3	4	11	4	0	0	2	0	0	0	0	8-4	24-5	7	2.43
03-31-12	vs Marshall	9.0	9	5	5	5	7	1	0	0	2	0	0	0	0	9-5	25-5	8	2.51
04-01-12	vs Marshall	8.0	14	12	11	7	5	2	1	1	2	0	0	0	0	10-12	25-6	8	2.80
04-04-12	at VCU	8.2	12	5	4	5	3	0	1	0	1	0	0	0	2	4-5	25-7	8	2.84
*04-06-12	CAMPBELL	9.0	11	4	4	5	7	1	0	0	1	0	1	2	0	5-4	26-7	8	2.88
*04-07-12	CAMPBELL	9.0	7	6	5	6	10	0	0	2	2	0	2	1	0	8-6	27-7	9	2.94
*04-07-12	CAMPBELL	10.0	8	7	4	5	7	1	2	1	2	0	1	0	0	6-7	27-8	9	2.96
04-10-12	JAMES MADISON	9.0	3	1	1	2	6	1	0	0	0	0	1	0	0	5-1	28-8	9	2.91
*04-13-12	at Winthrop	9.0	5	0	0	1	5	0	0	0	0	0	1	2	0	7-0	29-8	9	2.83
*04-14-12	at Winthrop	8.2	12	6	6	6	6	3	0	0	1	0	0	0	1	5-6	29-9	9	2.92
*04-15-12	at Winthrop	9.0	5	1	1	4	2	1	0	0	0	0	0	3	0	11-1	30-9	10	2.87
04-16-12	at Georgia	8.0	9	5	5	3	4	0	0	1	0	1	1	0	0	3-5	30-10	10	2.93
04-18-12	at North Carolina	9.0	9	3	3	1	6	2	0	0	0	0	2	2	0	5-3	31-10	11	2.93
*04-20-12	at UNC Asheville	12.2	14	7	5	7	10	1	1	0	7	0	0	1	1	6-7	31-11	11	2.95
*04-21-12	at UNC Asheville	8.0	7	2	2	4	5	1	0	1	0	0	0	4	1	0-2	31-12	11	2.94
*04-22-12	at UNC Asheville	9.0	10	6	4	4	2	0	0	2	0	0	0	1	0	16-6	32-12	12	2.96
04-24-12	at James Madison	9.0	7	1	1	7	4	2	0	0	0	0	0	0	0	12-1	33-12	12	2.92
*04-26-12	COASTAL CAROLINA	9.0	7	5	4	1	8	2	0	1	0	0	3	0	0	3-5	33-13	12	2.94
*04-27-12	COASTAL CAROLINA	9.0	9	4	4	4	8	0	0	1	2	0	0	1	0	2-4	33-14	12	2.96
*04-28-12	COASTAL CAROLINA	9.0	9	7	7	9	6	1	0	0	1	0	1	4	2	1-7	33-15	12	3.05
05-02-12	NORTH CAROLINA A&T	9.0	4	2	2	3	6	1	0	0	0	0	0	1	0	6-2	34-15	12	3.03
*05-11-12	HIGH POINT	9.0	7	0	0	3	4	1	0	0	2	0	0	2	0	5-0	35-15	13	2.97
*05-12-12	HIGH POINT	9.0	9	3	3	7	5	1	0	1	2	0	0	1	0	6-3	36-15	14	2.97
*05-13-12	HIGH POINT	9.0	11	13	12	7	4	2	0	0	3	0	3	0	0	11-13	36-16	14	3.14
05-15-12	at Virginia Tech	8.1	7	4	4	4	7	2	0	1	0	0	0	1	1	3-4	36-17	14	3.16
*05-17-12	at Radford	8.0	10	4	2	3	11	2	0	0	2	0	1	0	0	0-4	36-18	14	3.15
*05-18-12	at Radford	9.0	8	8	4	5	6	1	0	0	0	0	2	1	0	13-8	37-18	14	3.16
*05-19-12	at Radford	9.0	10	5	1	8	5	0	0	0	1	0	0	1	0	10-5	38-18	14	3.12
Totals		498.1	448	208	173	221	356	58	7	23	43	1	39	55	12	390-208	38-18	14	3.12

2012 LIBERTY BASEBALL
Inherited Runners/Scored Breakdown for Liberty (as of May 21, 2012)
(All games)

Opponent	Date	#55 Bankemper	#26 Brown,d	#12 Close,a	#6 Clowers,s	#21 Eckelbarger	#8 Forslund,b	#14 Herndon,c	#11 Kemmerer,j	#13 Lambert,t	#16 Lyons,j	#31 Marsh,m	#25 Niggli,j	#3 Richardson	#2 Roy,b	#34 Young,k
Richmond	02-17-12	.....	.....	2/0	.....	.....	.....	0/0	.....	.....	3/0	.....	Start	.....	.....	0/0
Towson	02-18-12	.....	.....	.....	.....	Start	0/0	.....	.....	.....	.....	.....	.....	.....	.....	.....
Towson	02-18-12	.....	3/2	.....	0/0	.....	.....	.....	Start	0/0	.....	.....	.....	.....	.....	.....
The Citadel	02-19-12	2/2	1/1	.....	.....	.....	.....	.....	.....	.....	2/0	.....	.....	.....	0/0	.....
Radford	02-22-12	0/0	.....	.....	.....	.....	0/0	.....	.....	.....	0/0	.....	.....	.....	.....	Start
Siena	02-24-12	.....	.....	.....	.....	.....	.....	.....	1/0	.....	.....	.....	Start	.....	.....	.....
Siena	02-25-12	.....	.....	.....	.....	Start	.....	.....	.....	.....	.....	.....	.....	.....	.....	.....
Siena	02-25-12	2/0	.....	Start	.....	.....	3/1	.....	.....	.....	2/1	.....	.....	.....	.....	0/0
Siena	02-26-12	.....	.....	.....	0/0	.....	.....	.....	.....	Start	.....	.....	.....	.....	.....	.....
Virginia	02-28-12	.....	.....	.....	.....	.....	0/0	.....	.....	.....	.....	.....	.....	.....	.....	0/0
Coppin State	03-03-12	.....	.....	.....	.....	.....	.....	.....	.....	.....	.....	.....	Start	.....	.....	.....
Coppin State	03-03-12	.....	.....	.....	.....	Start	.....	0/0	.....	.....	.....	.....	.....	.....	.....	.....
Coppin State	03-04-12	0/0	0/0	.....	0/0	.....	.....	.....	0/0	0/0	Start	.....	.....	.....	0/0	.....
Old Dominion	03-06-12	1/0	.....	.....	.....	.....	0/0	.....	Start	.....	0/0	.....	.....	.....	.....	0/0
St. John's	03-09-12	.....	0/0	.....	.....	.....	.....	.....	.....	.....	.....	.....	Start	.....	.....	.....
St. John's	03-10-12	3/1	.....	.....	.....	Start	.....	.....	.....	2/0	.....	.....	.....	.....	.....	.....
St. John's	03-10-12	.....	.....	.....	.....	.....	.....	0/0	.....	Start	.....	.....	.....	.....	0/0	.....
St. John's	03-11-12	.....	.....	.....	2/1	.....	2/0	.....	Start	.....	3/0	.....	.....	.....	.....	2/1
Bryant	03-13-12	.....	.....	.....	0/0	.....	.....	.....	.....	.....	Start	.....	.....	.....	.....	1/0
James Madison	03-14-12	.....	0/0	.....	.....	.....	.....	Start	.....	.....	.....	.....	.....	.....	.....	.....
Presbyterian	03-16-12	.....	.....	.....	.....	.....	0/0	.....	.....	.....	.....	.....	Start	.....	.....	.....
Presbyterian	03-17-12	.....	.....	.....	.....	Start	.....	.....	.....	.....	.....	.....	.....	.....	.....	.....
Presbyterian	03-18-12	2/0	.....	.....	.....	.....	.....	.....	Start	.....	.....	.....	.....	.....	2/2	.....
Old Dominion	03-21-12	2/0	0/0	.....	0/0	.....	3/3	Start	.....	.....	0/0	.....	.....	.....	.....	.....
Gardner-Webb	03-23-12	.....	.....	.....	.....	.....	.....	.....	.....	.....	.....	.....	Start	.....	.....	.....
Gardner-Webb	03-23-12	.....	0/0	.....	.....	Start	.....	.....	.....	.....	.....	.....	.....	.....	0/0	.....
Gardner-Webb	03-24-12	3/1	.....	.....	.....	.....	.....	1/1	Start	.....	2/1	.....	.....	.....	.....	.....
VCU	03-27-12	2/1	.....	.....	.....	.....	0/0	.....	.....	.....	.....	.....	.....	.....	.....	Start
Marshall	03-30-12	2/0	.....	.....	.....	.....	.....	.....	.....	.....	1/0	.....	Start	.....	.....	.....
Marshall	03-31-12	.....	.....	.....	.....	Start	.....	.....	.....	2/2	1/0	.....	.....	.....	.....	.....
Marshall	04-01-12	2/1	3/3	.....	1/0	.....	0/0	0/0	Start	.....	.....	.....	.....	.....	2/0	.....
VCU	04-04-12	2/1	.....	.....	.....	.....	.....	.....	.....	0/0	1/1	.....	.....	.....	Start	.....
Campbell	04-06-12	1/0	.....	.....	.....	.....	.....	.....	.....	.....	2/1	.....	Start	.....	.....	.....
Campbell	04-07-12	3/0	.....	.....	.....	Start	.....	3/1	.....	1/0	2/0	.....	.....	.....	.....	.....
Campbell	04-07-12	.....	2/0	.....	.....	.....	3/0	.....	Start	.....	.....	.....	.....	.....	.....	.....
James Madison	04-10-12	0/0	.....	.....	.....	.....	.....	.....	.....	0/0	.....	0/0	.....	.....	Start	.....
Winthrop	04-13-12	.....	.....	.....	.....	.....	.....	.....	0/0	.....	.....	.....	Start	.....	.....	.....
Winthrop	04-14-12	1/1	.....	.....	.....	Start	.....	.....	.....	0/0	.....	3/0	.....	.....	.....	.....
Winthrop	04-15-12	.....	.....	.....	0/0	.....	.....	Start	.....	.....	.....	.....	.....	.....	.....	.....
Georgia	04-16-12	.....	.....	.....	.....	.....	0/0	.....	Start	.....	1/0	.....	.....	.....	.....	.....
North Carolina	04-18-12	1/0	.....	.....	.....	.....	.....	.....	.....	.....	0/0	.....	2/0	.....	Start	.....
UNC Asheville	04-20-12	1/0	.....	.....	.....	Start	1/1	.....	2/0	.....	.....	1/1	.....	.....	.....	.....
UNC Asheville	04-21-12	.....	.....	.....	.....	.....	.....	.....	.....	.....	2/0	.....	Start	.....	.....	.....
UNC Asheville	04-22-12	.....	.....	.....	.....	.....	0/0	Start	0/0	.....	.....	.....	.....	.....	.....	.....
James Madison	04-24-12	0/0	0/0	0/0	2/0	.....	.....	.....	.....	Start	.....	0/0	.....	.....	.....	0/0
Coastal Carolina	04-26-12	2/1	.....	.....	.....	.....	0/0	.....	.....	.....	2/2	.....	.....	.....	Start	.....
Coastal Carolina	04-27-12	.....	.....	.....	1/0	.....	.....	.....	1/0	.....	.....	2/0	Start	.....	.....	.....
Coastal Carolina	04-28-12	2/0	.....	.....	.....	Start	2/0	.....	.....	.....	2/1	.....	.....	.....	.....	0/0
North Carolina A&T	05-02-12	.....	0/0	0/0	0/0	.....	.....	Start	.....	0/0	.....	1/0	.....	.....	.....	.....
High Point	05-11-12	3/0	.....	.....	.....	.....	.....	.....	.....	.....	.....	.....	Start	.....	.....	.....
High Point	05-12-12	.....	.....	.....	.....	.....	0/0	.....	0/0	.....	2/0	.....	.....	.....	Start	.....
High Point	05-13-12	2/2	.....	.....	2/1	2/0	.....	Start	0/0	.....	.....	3/3	.....	2/0	.....	.....
Virginia Tech	05-15-12	.....	0/0	.....	.....	Start	2/1	.....	.....	.....	2/0	.....	.....	.....	0/0	.....
Radford	05-17-12	1/1	.....	.....	.....	.....	.....	.....	.....	2/0	.....	1/0	Start	.....	.....	.....
Radford	05-18-12	.....	.....	.....	.....	.....	0/0	.....	0/0	.....	2/0	.....	.....	.....	Start	.....
Radford	05-19-12	.....	.....	.....	.....	Start	.....	0/0	2/0	3/3	.....	.....	.....	.....	.....	2/0
Totals	153/47	40/12	9/6	2/0	8/2	2/0	16/6	4/2	6/0	10/5	32/7	11/4	2/0	2/0	4/2	5/1

PLAYER NOTES

#1 ZACK HALEY — INF

SEASON: .299 | **LAST 5:** .314
BIG SOUTH: .229 | **LAST 10:**.400

- **2012 BIG SOUTH ALL-CONFERENCE SECOND TEAM**
- Has started every game at shortstop this season
- Leads the Big South Conference in doubles
- Season double total ranks eighth on Liberty's all-time list
- Had three hits, including a home run and a run-scoring triple, Saturday at Radford
- Had three hits at Virginia Tech, 5/15
- Started 44 games at second base in 2011

CAREER STATISTICS

Year	Avg.	GP-GS	AB	R	H	2B	3B	HR	RBI	SLG%	BB	SO	OB%	SB-A
2011	.284	48-48	148	28	42	10	1	2	19	.405	8	33	.376	9-12
2012	.299	56-56	194	44	58	20	2	2	25	.454	12	31	.367	11-15
TOT	**.292**	**104-104**	**342**	**72**	**100**	**30**	**3**	**4**	**44**	**.433**	**20**	**64**	**.370**	**20-27**

SEASON HIGHS
HITS: 3, five tmes
RUNS: 3, three times
RBI: 2, four times
HIT STREAK: 8 games, 4/7-4/20

CAREER HIGHS:
HITS: 3, six times
RUNS: 3, three times
RBI: 3, Charleston Southern, 03/19/11
HIT STREAK: 9 games, 4/9-4/23/11

#3 JOSH RICHARDSON — INF/RHP

SEASON: .185 | **LAST 5:** .000
BIG SOUTH: .250 | **LAST 10:**.250

- After pitching exclusively in 2011, he has seen action at shortstop, third base and right field this season
- Has made three starts - two at third base and one in right field
- Two of his starts have come against James Madison - one at third base on March 14 and one in right field on April 24.
- Played 15 games, with 10 starts at shortstop as a freshman in 2010

CAREER STATISTICS

Year	Avg.	GP-GS	AB	R	H	2B	3B	HR	RBI	SLG%	BB	SO	OB%	SB-A
2010	.205	15-10	39	11	8	2	0	2	7	.410	9	7	.333	1-1
2012	.185	17-3	27	5	5	0	0	0	4	.185	3	3	.267	1-1
TOT	**.197**	**32-13**	**66**	**16**	**13**	**2**	**0**	**2**	**11**	**.318**	**12**	**10**	**.309**	**2-2**

SEASON HIGHS
HITS: 2, at UNC Asheville, 4/22
RUNS: 2, at UNC Asheville, 4/22
RBI: 1, three times
HIT STREAK: 2 games, 4/10-4/15

CAREER HIGHS:
HITS: 2, three times
RUNS: 2, at UNC Asheville, 4/22/12
RBI: 2, at High Point, 3/20/09
HIT STREAK: 6 games, 2/28-3/12/10

Zack Haley

#4 ANDY SMITH — OF

SEASON: .329 | **LAST 5:** .333
BIG SOUTH: .290 | **LAST 10:**.300

- Has started 46 games in center field
- Returned from injury on 5/11
- Started the year by reaching base in 39 contests
- Sixth in the Big South in runs scored
- Second on team in home runs (8) and fourth in the conference
- Sixth in the Big South in slugging percentage
- Recorded fifth three-hit game at Radford, Friday
- Drove in a career-high five runs with a home run and a triple, against High Point, 5/13
- Transfer from Bellevue College, where he earned first team All-NWAACC North Region and academic honors

CAREER STATISTICS

Year	Avg.	GP-GS	AB	R	H	2B	3B	HR	RBI	SLG%	BB	SO	OB%	SB-A
2012	.329	45-43	161	47	53	3	5	8	35	.559	18	26	.426	9-12

SEASON/CAREER HIGHS
HITS: 3, five times
RUNS: 3, four times
RBI: 5, High Point, 5/13
HIT STREAK: 7 games, 2/17-25

#5 DALTON SYPE — INF

SEASON: .296 | **LAST 5:** .300
BIG SOUTH: .333 | **LAST 10:**.257

- All of his starts have come at third base
- Had a career-long seven game hit streak from 4/7-4/16
- Collected fourth three-hit game vs. Coastal Carolina, 4/26
- Hit his lone home run of the year, April 22 at UNC Asheville
- Had three-hit game at Winthrop, 4/13
- Played in 10 games, with seven starts in 2011, before receiving a medical redshirt

CAREER STATISTICS

Year	Avg.	GP-GS	AB	R	H	2B	3B	HR	RBI	SLG%	BB	SO	OB%	SB-A
2011	.276	10-7	29	3	8	0	0	0	6	.276	1	3	.290	1-2
2012	.296	56-52	189	28	56	7	3	2	30	.397	20	28	.378	2-5
TOT	**.298**	**66-59**	**218**	**31**	**64**	**7**	**3**	**2**	**36**	**.81**	**21**	**31**	**.367**	**3-7**

SEASON HIGHS
HITS: 3, four times
RUNS: 3, at Presbyterian, 3/16
RBI: 3, at The Citadel, 2/19
HIT STREAK: 7 games, 4/7-4/16

CAREER HIGHS:
HITS: 3, five times
RUNS: 3, at Presbyterian, 3/16/12
RBI: 3, at The Citadel, 2/19/12
HIT STREAK: 7 games, 4/7/12-4/16/12

Andy Smith

PLAYER NOTES

#7 MICHAEL ROBERTSON — OF

SEASON: .333 | **LAST 5:** .333
BIG SOUTH: .250 | **LAST 10:**.286

- Returned from injury on 5/11 vs. High Point
- Has at least one hit in 24 out of the 27 games he has played
- Had a 10-game hitting streak, 2/17-28
- Opened the year with back-to-back three hit games against Richmond and Towson, 2/17-2/18
- Has been an outfield starter since joining the Flames in 2009
- Liberty team captain
- Last Liberty hitter to have five hits in a game, going 5-for-5 against UNC Asheville on 5/7/11

CAREER STATISTICS

Year	Avg.	GP-GS	AB	R	H	2B	3B	HR	RBI	SLG%	BB	SO	OB%	SB-A
2010	.337	54-53	178	39	60	13	4	4	43	.522	12	16	.429	4-7
2011	.316	58-58	215	39	68	12	2	2	35	.419	14	11	.383	18-22
2012	.333	27-26	102	22	34	6	0	1	24	.422	5	17	.397	8-10
TOT	**.327**	**139-137**	**495**	**100**	**162**	**31**	**6**	**7**	**102**	**.457**	**31**	**84**	**.402**	**30-39**

SEASON HIGHS
HITS: 3, two times
RUNS: 3, two times
RBI: 4, St. John's, 3/9
HIT STREAK: 10 games, 2/17-28

CAREER HIGHS:
HITS: 5, UNC Asheville, 5/7/11
RUNS: 3, 8 times
RBI: 4, three times
HIT STREAK: 10 games, two times

#9 RYAN CORDELL — OF/1B/RHP

SEASON: .308 | **LAST 5:** .250
BIG SOUTH: .403 | **LAST 10:**.267

- Has made 40 starts - 29 in the outfield and 11 at first base
- Big South Co-Player of Week for April, 10-17 - hit .625 for the week
- Had seven-game hit streak, tying his career-high, 3/23-4/4
- Hit two-run home run vs. North Carolina A&T, 5/2
- Had three hits, including two doubles at UNC Asheville, 4/21
- Collected four-hit game of his career and became the second Flame to hit two home runs in a game, at Winthrop, 4/15
- Had a career-high five RBIs against St. John's, 3/9
- Played in 24 games in 2011 - 12 in the outfield, seven as the designated hitter and five appearances as a pitcher
- Made first collegiate start against James Madison on 4/6/11
- Made nine starts in the outfield in 2011
- Hit his first two collegiate home runs at South Carolina on 4/26/11

CAREER STATISTICS

Year	Avg.	GP-GS	AB	R	H	2B	3B	HR	RBI	SLG%	BB	SO	OB%	SB-A
2011	.255	19-15	55	9	14	2	0	2	6	.400	2	15	.300	2-2
2012	.308	50-40	156	34	48	10	1	4	25	.462	15	21	.379	8-10
TOT	**.294**	**69-55**	**211**	**43**	**62**	**12**	**1**	**6**	**31**	**.445**	**17**	**36**	**.359**	**10-12**

SEASON HIGHS
HITS: 4, two times
RUNS: 4, at Winthrop 4/15/12
RBI: 5, St. John's, 3/9
HIT STREAK: 7 games, 3/23-4/4

CAREER HIGHS:
HITS: 4, two times
RUNS: 4, at Winthrop 4/15/12
RBI: 5, St. John's, 3/9/12
HIT STREAK: 7 games, two times

#10 TREY WIMMER — C/1B

SEASON: .222 | **LAST 5:** .133
BIG SOUTH: .230 | **LAST 10:**.194

- Has started 53 games, starting two games at third base, one at first base and the rest at catcher
- Has thrown out 23 base runners as a catcher
- Hit home run at North Carolina 4/18
- Posted three-hit game at Old Dominion, 3/6
- Hit a two-run home run in Liberty's win over The Citadel, 2/19
- Received medical redshirt in 2011
- Liberty team captain
- Tied a Liberty record for doubles in a game with three, driving in five runs and scoring twice in a 9-7 victory over George Mason on 3/30/10

CAREER STATISTICS

Year	Avg.	GP-GS	AB	R	H	2B	3B	HR	RBI	SLG%	BB	SO	OB%	SB-A
2009	.299	53-50	184	28	55	6	0	6	32	.429	14	26	.361	0-0
2010	.249	59-43	173	19	43	14	0	4	35	.399	12	28	.309	0-2
2012	.222	55-53	194	22	43	12	1	2	21	.271	11	23	.271	0-0
TOT	**.256**	**167-146**	**551**	**69**	**141**	**32**	**1**	**12**	**88**	**.383**	**37**	**77**	**.314**	**0-2**

SEASON HIGHS
HITS: 3, at Old Dominion, 3/6
RUNS: 2, two times
RBI: 3, two times
HIT STREAK: 6 games, 3/16-23

CAREER HIGHS:
HITS: 4, three times
RUNS: 2, 12 times
RBI: 5, two times
HIT STREAK: 8 games, 3/28-4/7/09

#12 ALEX CLOSE — C/1B/RHP

SEASON: 298 | **LAST 5:** .363
BIG SOUTH: .273 | **LAST 10:**.263

- **2012 BIG SOUTH FRESHMAN OF THE YEAR**
- Has made 45 starts this season - 42 at first base, three as the designated hitter and one as a pitcher
- Leads the Big South in home runs with 12
- Tied for the most home runs in a season by a Liberty freshman
- Home run total is tied for the ninth most in program history
- Has the longest hitting streak by a Flame this season, 11 games, from 3/30-4/16
- Tied for 7th in the conference in RBIs
- Fifth in slugging percentage
- Hit two home runs, driving in four runs at Radford, last Friday
- Had sixth three-hit game of the year, driving in two runs, vs High Point, 5/12
- Had three hits vs. North Carolina A&T, 5/2
- Drove in four runs at UNC Asheville, 4/22
- Recorded a three-hit game at Georgia, 4/16
- Had three hits, including a grand slam, in win over Gardner-Webb, 3/23
- Hit the first two home runs of his collegiate career at Old Dominion, posting three hits and four RBIs, 3/6
- Set single-season school RBI record with 60 as a senior at Spain Park HS in Hoover, Ala.

CAREER STATISTICS

Year	Avg.	GP-GS	AB	R	H	2B	3B	HR	RBI	SLG%	BB	SO	OB%	SB-A
2012	.298	48-45	191	28	56	8	2	12	42	.550	12	33	.345	3-4

SEASON/CAREER HIGHS
HITS: 3, six times
RUNS: 2,eiight times
RBI: 4, four times
HIT STREAK: 11 games, 3/30-4/16

PLAYER NOTES

#17 IAN PARMLEY — OF/LHP

SEASON: .318 — **LAST 5:** .333
BIG SOUTH: .320 — **LAST 10:**.333

- **2012 BIG SOUTH ALL-CONFERENCE FIRST TEAM**
- **2012 BIG SOUTH ALL-ACADEMIC TEAM**
- Has started every game this season
- Tied for the Big South lead in runs scored
- Second in stolen bases and walks in the conference
- Fifth in the conference in hits
- Seventh on Liberty's career stolen base list with 55
- Season run total ranks second on Liberty single season list
- Current stolen base total is sixth on program single season list
- Has scored three or more runs in a game eight times this year
- Had three hits and scored three times at Radford, last Friday
- Had second four-hit game of the season and scored three times in win over Campbell, 4/6
- Collected three hits in win vs. Marshall, 3/31
- Stole five bases in a three-game series vs. Marshall, 3/30-4/1
- Was Liberty's starting pitcher on 2/19 against The Citadel. It was the first time Parmley has pitched for the Flames
- Played in 55 games, with 54 starts - 50 of his starts came as an outfielder in 2011
- Hit out of the leadoff spot in 54 games for Liberty last season

CAREER STATISTICS

Year	Avg.	GP-GS	AB	R	H	2B	3B	HR	RBI	SLG%	BB	SO	OB%	SB-A
2011	.314	55-54	210	48	66	8	4	0	19	.390	25	33	.384	27-37
2012	.318	56-56	233	65	74	10	2	0	25	.378	35	28	.413	28-32
TOT	**.316**	**111-110**	**443**	**113**	**140**	**18**	**6**	**0**	**44**	**.384**	**60**	**61**	**.400**	**55-69**

SEASON HIGHS
HITS: 4, two times
RUNS: 3, eight times
RBI: 2, six times
HIT STREAK: 9 games, 3/14-3/27

CAREER HIGHS:
HITS: 4, four times
RUNS: 3, nine times
RBI: 2, eight times
HIT STREAK: 9 games, 3/14/12-3/27/12

#20 BRYAN AANDERUD — 2B

SEASON: .372 — **LAST 5:** .381
BIG SOUTH: .348 — **LAST 10:**.306

- **2012 BIG SOUTH ALL-CONFERENCE SECOND TEAM**
- Has started every game at 2B in 2012
- Leads the Flames in batting average, RBIs and hits
- Third in batting average and RBIs in the Big South
- Second in on base percentage and hits in conference
- Has recorded eight three-hit games and 26 multiple hit games
- Drove in three runs with two hits, one a home run at Radford, Saturday
- Latest three-hit game came at James Madison, 4/24
- Had three hits and three RBIs at Winthrop, 4/15
- Hit .625 with three walks in three-game series against Campbell, 4/6-7
- Hit .615 with six RBIs and five runs in three-game series at Presbyterian College, 3/16-18
- Had four hits and four RBIs in game at Presbyterian College, 3/16
- Drove in a season-high five runs against Coppin State, 3/4
- Transfer from Cypress

CAREER STATISTICS

Year	Avg.	GP-GS	AB	R	H	2B	3B	HR	RBI	SLG%	BB	SO	OB%	SB-A
2012	.372	56-56	207	39	77	9	2	2	52	.464	30	17	.475	3-4

SEASON/CAREER HIGHS
HITS: 4, at Presbyterian, 3/16
RUNS: 3, two times
RBI: 5, Coppin State, 3/4
HIT STREAK: 8 games, 3/14/11-3/24/11

#21 DANNY GRAUER — C/1B/RHP

SEASON:.239 — **LAST 5:** .200
BIG SOUTH: .240 — **LAST 10:**.222

- Has made 12 starts - five at catcher, four as designated hitter and three in the outfield
- Liberty's opening day starting catcher
- Returned from broken hand, 3/27. Served as DH, batting fourth
- Had two-run single at Radford, this past Saturday
- Hit first home run at Liberty against Campbell, 4/7
- Recorded the first save of the year for the Flames in win at the Citadel, 2/19
- Transfer from Louisburg, where he played one year
- Named to the 2011 Region X first team

CAREER STATISTICS

Year	Avg.	GP-GS	AB	R	H	2B	3B	HR	RBI	SLG%	BB	SO	OB%	SB-A
2012	.239	18-12	46	9	11	1	0	1	6	.326	10	9	.379	0-0

SEASON HIGHS/CAREER HIGHS
HITS: 2, James Madison, 4/10
RUNS: 1, nine times
RBI: 3, vs. Richmond, 2/17
HIT STREAK: 5 games, 4/1-4/14

#22 TYLER COX — OF

SEASON: .275 — **LAST 5:** .111
BIG SOUTH: .242 — **LAST 10:**.174

- Has made 38 starts - one at catcher and the rest at designated hitter
- Hit home run and had two RBIs at North Carolina, 4/18
- Drove in five runs in 12-6 win over Old Dominion, 3/21
- Hit two home runs in the same inning at Presbyterian College, 3/17
- Had a strong first weekend as a Flame at The Citadel Challenge, 2/17-19, hitting .467 with a .933 slugging pct. over four games. Five of seven hits were for extra bases (4 doubles and one home run) and he had a team-high nine RBIs on the weekend, including five against Towson on Feb. 18.
- Transfer from Bellevue, where he played two seasons
- Named to All-NWAACC, North Region and NWAACC All-Tournament first teams

CAREER STATISTICS

Year	Avg.	GP-GS	AB	R	H	2B	3B	HR	RBI	SLG%	BB	SO	OB%	SB-A
2012	.275	43-38	138	23	38	12	0	5	37	.471	18	40	.398	0-0

SEASON/CAREER HIGHS
HITS: 3, three times
RUNS: 2, six times
RBI: 5, three times
HIT STREAK: 5 games, 4/14-4/20

Ian Parmley

PLAYER NOTES

#23 TONY MCCLENDON — OF

SEASON: .222 | **LAST 5:** N/A
BIG SOUTH: .250 | **LAST 10:** .000

• Has been in 18 games as either a defensive replacement or pinch runner
• Hit first home run at Liberty in win at Presbyterian, 3/18
• Played in five games, with two starts in 2011, before receiving a medical redshirt
• One start came as the designated hitter and the other in the outfield in 2011

CAREER STATISTICS

Year	Avg.	GP-GS	AB	R	H	2B	3B	HR	RBI	SLG%	BB	SO	OB%	SB-A
2011	.000	5-2	7	2	0	0	0	0	0	.000	1	6	.300	0-0
2012	.222	18-0	9	5	2	1	0	1	4	.667	2	5	.364	0-0
TOT	**.125**	**23-2**	**16**	**7**	**2**	**1**	**0**	**1**	**4**	**.375**	**3**	**11**	**.333**	**0-0**

SEASON HIGHS
HITS: 1, two times
RUNS: 1, eight times
RBI: 2, at Presbyterian, 3/18
Hit Streak: 2 games, 3/14-3/18

CAREER HIGHS
HITS: 1, two times
RUNS: 1, eight times
RBI: 2, at Presbyterian, 3/18/12
Hit Streak: 2 games, 3/14/12-3/18/12

#24 JUSTIN SIZEMORE — 1B

SEASON:.310 | **LAST 5:** .200
BIG SOUTH: .333 | **LAST 10:**.182

• Has made 15 starts this season - 10 as the designated hitter, one at first base and four in right field
• Had three hits and three RBIs at UNC Asheville, 4/22
• Made his first start as an outfielder at Winthrop, 4/14
• Had a walk-off infield single against Campbell, 4/6
• Tied his career-high with four RBIs at Presbyterian College, 3/18
• Hit first home run, a three-run shot, at Presbyterian College, 3/18
• Played in 38 games, with 31 starts - 24 of his starts came as Liberty's designated hitter and seven starts at first base in 2011
• Was 2-for-3 with walk, a home run, four RBIs and two runs scored in a 12-2 victory over Binghamton, 3/4/11

CAREER STATISTICS

Year	Avg.	GP-GS	AB	R	H	2B	3B	HR	RBI	SLG%	BB	SO	OB%	SB-A
2010	.143	18-4	21	0	3	1	0	0	4	.190	4	9	.296	0-0
2011	.231	38-31	104	16	24	4	0	4	15	.385	13	25	.325	1-1
2012	.310	31-15	58	4	18	4	0	1	11	.431	10	17	.438	0-1
TOT	**.246**	**87-50**	**183**	**20**	**45**	**9**	**0**	**5**	**30**	**.377**	**27**	**51**	**.359**	**1-2**

SEASON HIGHS
HITS: 3, at UNC Asheville, 4/22
RUNS: 2, at Presbyterian, 3/18
RBI: 4, at Presbyterian, 3/18
HIT STREAK: 2 games, two times

CAREER HIGHS:
HITS: 3, at UNC Asheville, 4/22/12
RUNS: 2, four times
RBI: 4, two times
HIT STREAK: 3 games, 3/5-3/11/11

#30 ASHTON PERRITT — OF/RHP

SEASON: .229 | **LAST 5:** .667
BIG SOUTH: .100 | **LAST 10:**.750

• Has made six starts - all in the outfield
• Collected two hits and a RBI vs. North Carolina A&T, 5/2
• Received first collegiate start against James Madison, 3/14
• Had first collegiate hit, a double against Bryant, 3/13
• Has made two appearances as a pitcher
• 2010 and 2011 Johnson County Player of the Year at Whiteland Community High School
• Three-time all-county and conference player

CAREER STATISTICS

Year	Avg.	GP-GS	AB	R	H	2B	3B	HR	RBI	SLG%	BB	SO	OB%	SB-A
2012	.229	30-6	35	9	8	3	0	0	1	.314	4	9	.325	5-6

SEASON/CAREER HIGHS
HITS: 2, North Carolina A&T, 5/2
RUNS: 2, at James Madison, 4/24
RBI: 1, North Carolina A&T, 5/2
HIT STREAK: 2 games, 4/24-5/2

Bryan Aanderud

Alex Close

PITCHER

#25 JOHN NIGGLI

Senior, RHP
Tulare, Calif.

John Niggli Career Statistics

Year	ERA	W-L	APP-GS	CG	SHO	SV	IP	H	R	ER	BB	SO	OBA
2011	3.69	4-4	15-13	1	0/1	0	85.1	85	39	35	16	43	.264
2012	2.07	8-3	14-13	2	1/3	1	91.1	89	24	21	24	64	.264
Tot.	**2.85**	**12-7**	**29-26**	**3**	**1/4**	**1**	**176.2**	**174**	**63**	**56**	**40**	**107**	**.264**

- **2012 BIG SOUTH ALL-CONFERENCE FIRST TEAM**
- Three-time Big South Pitcher of the Week (Weeks 2/17-19, 2/27-3/4, & 4/10-17)
- Leads the Big South in wins
- Second in ERA and innings pitched in conference
- Pitched seven scoreless innings, combining with RHP Patrick Bankemper to record Liberty's 10th shutout of season against High Point, 5/11
- Earned first save at Liberty, pitching 1 2/3 scorless innings at #6 North Carolina, 4/18
- Pitched eight scoreless innings in 7-0 win at Winthrop, 4/13
- Posted first complete-game shutout at Liberty in a 2-0 win over Coppin State, 3/3. He struck out career single-game high 12 batters.
- Appeared in 15 games, starting 13 contests in first year with Flames in 2011
- Recorded first win at Liberty in a 9-1 win at North Florida, 2/24/11.
- Spent two years at College of the Sequoias

CAREER HIGHS
IP: 9.0, Three times
Long Start: 9.0, Three times
Short Start: 4.0, vs. Binghamton, 3/5/11
Hits: 10, Two times
Runs: 6, vs. Binghamton, 3/5/11
Strikeouts: 12, Coppin State, 3/3/12
Walks: 4, at UNC Asheville, 4/21/12

Liberty Record in App: 18-11
Liberty Record in Starts: 17-9

NIGGLI GAME BY GAME

2011

Date	OPPONENT	GS	IP	H	R	ER	BB	SO	WP	HBP	Score	Dec/Sv	ERA
2/18	at Mercer		0.2	0	0	0	0	0	0	0	4-6		0.00
2/25	at North Florida		1.2	0	0	0	0	0	0	0	0-5		0.00
2/27	at North Florida	*	6.0	4	1	1	2	5	0	1	9-1	W	1.08
3/5	Binghamton	*	4.0	8	6	6	2	0	0	0	7-12	L	5.11
3/11	vs. Monmouth	*	7.0	6	2	2	0	1	0	1	4-3	W	4.19
3/19	Charleston So.	*	9.0	5	1	1	2	4	1	0	5-1	W	3.18
3/25	Winthrop	*	8.2	7	2	1	2	7	0	1	1-2	L	2.68
4/2	Coastal Carolina	*	5.2	7	4	4	1	2	0	2	4-5		3.16
4/9	at High Point	*	8.0	3	0	0	1	2	1	2	9-0	W	2.66
4/15	Presbyterian	*	6.2	6	5	4	1	4	0	0	6-5		2.98
4/22	at VMI	*	6.1	7	2	2	2	6	0	0	3-2		2.97/
5/5	UNC Asheville	*	6.2	8	2	2	2	3	0	0	3-2		2.94
5/13	at Gardner-Webb	*	5.1	9	4	4	0	2	0	0	4-5		3.21
5/19	Radford	*	4.1	8	5	5	1	1	0	1	4-5	L	3.60
5/27	Gardner-Webb	*	5.1	7	5	3	0	6	1	2	1-5	L	3.69
Totals		**13**	**85.1**	**85**	**39**	**35**	**16**	**43**	**3**	**10**	**64-59**	**4-4**	**3.69**

2012

2/17	vs. Richmond	*	6.0	4	0	0	2	4	0	0	12-0	W	0.00
2/24	Siena	*	5.2	10	1	1	0	2	0	0	6-2	W	0.77
3/3	Coppin State	*	9.0	2	0	0	2	12	1	0	2-0	W	0.44
3/9	St. John's	*	8.0	8	2	2	1	6	0	0	12-2	W	0.94
3/16	at Presbyterian	*	7.0	7	1	1	3	2	0	0	13-4	W	1.01
3/23	Gardner-Webb	*	9.0	5	3	3	1	2	0	1	4-3	W	1.41
3/30	at Marshall	*	4.1	10	3	2	2	6	2	0	8-4		1.65
4/6	Campbell	*	6.0	9	4	4	4	6	1	1	5-4		2.13
4/13	at Winthrop	*	8.0	5	0	0	1	5	1	1	7-0	W	1.86
4/18	at North Carolina		1.2	0	1	1	1	0	0	2	5-3	S	1.95
4/21	at UNC Asheville	*	6.2	7	2	2	4	4	0	0	0-2	L	2.02
4/27	Coastal Carolina	*	7.1	9	4	4	2	6	1	0	2-4	L	2.29
5/11	High Point	*	7.0	6	0	0	1	3	1	0	5-0	W	2.10
5/1	at Radford	*	5.2	7	3	1	0	6	0	1	0-4	L	2.07
Totals		**13**	**91.1**	**89**	**24**	**21**	**24**	**64**	**6**	**6**	**81-32**	**8-3/1**	**2.07**

LIBERTY FLAMES

PITCHER

#21 PATRICK ECKELBARGER

Senior, RHP
Indian Shores, Fla.

Patrick Eckelbarger Career Statistics

Year	ERA	W-L	APP-GS	CG	SHO	SV	IP	H	R	ER	BB	SO	OBA
2011	11.50	1-3	11-2	0	0/0	0	18.0	38	25	23	11	11	.418
2012	3.51	6-1	14-13	2	1/3	0	66.2	55	27	26	30	55	.224
Tot.	**5.21**	**7-4**	**25-15**	**2**	**1/3**	**0**	**84.2**	**93**	**52**	**49**	**41**	**66**	**.277**

- Fourth in the Big South in opponent batting avg.
- Tied for seventh in wins in conference
- Struck out a career-high seven batters in win over Campbell, 4/7
- Pitched a complete game in 5-2 win over Presbyterian College, 3/17
- Did not allowed a run for 19 innings to begin 2012.
- Recorded his first complete-game shutout, in a seven-inning 1-0 win over Siena, 2/25
- Made 11 appearances in first season with Liberty in 2011 - two of which were starts
- Recorded first win at Liberty in a 9-6 win over Binghamton on 3/5/11
- Transfered to Liberty after two seasons at St. Petersburg

CAREER HIGHS
IP: 9.0, at Presbyterian, 3/17/12
Short Start: 1.1, at Maryland, 3/16/11
Hits: 8, two times
Runs: 5, three Times
Strikeouts: 7, Campbell, 4/7
Walks: 4, four times

Liberty Record in App: 14-11
Liberty Record in Starts: 10-5

ECKELBARGER GAME BY GAME

Date	OPPONENT	GS	IP	H	R	ER	BB	SO	WP	HBP	Score	Dec/Sv	ERA
2011													
2/18	at Mercer		0.1	2	2	2	2	0	0	0	4-6	L	54.00
2/19	at Mercer		2.0	4	1	1	1	2	0	1	5-17		11.57
2/27	at North Florida		1.2	0	0	0	0	1	0	0	9-1		6.75
3/2	at Virginia Tech		0.2	3	4	2	0	0	0	0	1-9		9.64
3/5	Binghamton	*	4.0	5	2	2	0	2	1	1	9-6	W	7.27
3/16	at Maryland	*	1.1	7	5	5	2	1	0	0	5-10	L	10.80
3/29	at VCU		1.0	2	0	0	0	0	0	0	11-1		9.82
4/6	James Madison		4.2	7	4	4	3	3	1	0	12-16		9.19
4/10	at High Point		0.2	3	1	1	0	0	0	0	14-9		9.37
4/19	at William & Mary		0.2	1	3	3	3	1	0	0	5-11	L	10.59
5/25	vs Gardner-Webb		1.0	4	3	3	0	1	0	0	13-5		11.50
Totals		**2**	**18.0**	**38**	**25**	**23**	**11**	**11**	**2**	**0**	**88-91**	**1-3**	**11.50**
2012													
2/18	vs. Towson	*	5.0	4	0	0	1	4	0	1	8-0	W	0.00
2/25	Siena	*	7.0	3	0	0	2	6	0	0	1-0	W	0.00
3/3	Coppin State	*	4.0	1	0	0	0	6	0	0	14-0	W	0.00
3/4	St. John's	*	5.0	4	3	3	4	2	0	1	7-4		1.29
3/17	at Presbyterian	*	9.0	4	2	2	0	5	0	0	5-2	W	1.50
3/23	Gardner-Webb	*	7.0	3	0	0	3	6	0	0	8-0	W	1.22
3/31	at Marshall	*	4.0	8	5	5	3	5	0	0	9-5		2.20
4/7	Campbell	*	5.1	4	3	3	4	7	1	1	8-6	W	2.53
4/14	at Winthrop	*	5.0	5	4	4	4	3	1	0	5-6		2.98
4/20	at UNC Asheville	*	5.1	8	5	4	4	4	3	0	6-7		3.34
4/28	Coastal Carolina	*	2.1	5	3	3	2	1	0	0	1-7	L	3.66
5/13	High Point		0.2	0	0	0	0	1	0	0	11-13		3.62
5/15	at Virginia Tech	*	3.0	1	1	1	0	4	0	0	3-4		3.59
5/19	at Radford	*	4.0	5	1	1	3	1	0	0	10-5		3.51
Totals		**13**	**66.2**	**55**	**27**	**26**	**30**	**55**	**5**	**3**	**96-59**	**6-1**	**3.51**

LIBERTY FLAMES

PITCHER

#11 JACOB KEMMERER

Senior, RHP
Issaquah, Wash.

Jacob Kemmerer Career Statistics

Year	ERA	W-L	APP-GS	CG	SHO	SV	IP	H	R	ER	BB	SO	OBA
2011	3.10	0-0	15-1	0	0/1	0	29.0	24	12	10	11	20	.224
2012	2.90	4-4	18-8	0	0/1	3	59.0	56	25	19	18	31	.248
Tot.	**2.97**	**4-4**	**33-9**	**0**	**0/2**	**3**	**88.0**	**79**	**37**	**29**	**29**	**51**	**.240**

- Eighth in ERA in the Big South
- Pitched two scoreless innings, earning the win at Radford, Saturday
- Earned second save of year with five scoreless innings at UNC Asheville, 4/22
- Recorded his first save at Liberty, with 3 1/3 innings in win over Siena, 2/26.
- Won first start of year and as a Liberty Flames against Towson, 2/18/12
- Appeared in 15 games in first year with Flames in 2011 without a decision
- 14 of his appearances were in relief
- Transfer from Edmonds College
- 2010 All-NWAACC North Region first team member

CAREER HIGHS

IP: 6.2, St. John's, 3/11/12
Long Start: 6.2, St. John's, 3/11/12
Short Start: 0.0, at Maryland, 3/15/11
Hits: 8, Two times
Runs: 5, Campbell, 4/7/12
Strikeouts: 5, Siena, 2/24/12
Walks: 3, Three times

Liberty Record in App: 18-15
Liberrty Record in Starts: 3-6

KEMMERER GAME BY GAME

Date	OPPONENT	GS	IP	H	R	ER	BB	SO	WP	HBP	Score	Dec/Sv	ERA
2011													
2/19	at Mercer		1.0	0	0	0	0	1	0	0	2-7	-	0.00
2/26	at North Florida		2.1	2	1	0	2	1	0	0	5-8	-	0.00
3/8	William & Mary		4.1	5	2	1	0	1	0	0	9-10	-	1.17
3/15	at Maryland	*	0.0	1	3	3	3	0	0	0	11-4	-	4.70
3/29	at VCU		2.0	2	0	0	1	2	0	0	11-1	-	3.72
4/9	at High Point		1.0	0	0	0	0	2	0	0	9-0	-	3.38
4/10	at High Point		2.2	3	2	2	3	0	0	0	14-9	-	4.05
4/17	Presbyterian		1.0	1	0	0	0	0	0	0	7-1	-	3.77
4/19	at William & Mary		2.1	3	0	0	0	3	0	0	5-11	-	3.24
4/23	at VMI		1.0	1	0	0	0	2	0	0	1-3	-	3.06
4/26	at South Carolina		0.0	1	2	2	1	0	0	0	6-9	-	4.08
5/1	New Orleans		4.0	0	0	0	1	3	0	0	5-2	-	3.32
5/17	VCU		3.2	3	1	1	0	2	0	0	8-7	-	3.20
5/20	Radford		1.0	1	1	1	0	1	0	0	1-3	-	3.42
5/27	Gardner-Webb		2.2	1	0	0	0	2	0	0	1-5	-	3.10
Totals		**1**	**29.0**	**24**	**12**	**10**	**11**	**20**	**1**	**0**	**95-80**	**0-0**	**3.10**
2012													
2/18	vs. Towson	*	5.1	5	3	3	3	2	0	0	12-3	W	5.06
2/24	Siena		3.1	3	1	1	0	5	0	0	6-2	SV	4.15
3/4	Coppin State		1.0	2	1	0	0	1	0	1	13-1	-	3.72
3/6	at Old Dominion	*	3.0	6	2	1	2	0	0	1	10-6	W	3.55
3/5	St. John's	*	6.2	2	2	2	2	4	0	0	1-3	L	.250
3/18	at Presbyterian	*	5.2	8	0	0	2	4	0	0	13-3	W	2.52
3/24	Gardner-Webb	*	4.1	8	2	2	0	2	0	0	4-5		2.76
4/1	at Marshall	*	5.0	4	2	1	2	2	0	0	10-12		2.62
4/7	Campbell	*	5.2	6	5	3	2	2	1	0	6-7		2.92
4/13	at Winthrop		1.0	0	0	0	0	0	0	0	7-0		2.85
4/16	at Georgia	*	4.0	7	4	4	1	1	0	0	3-5	L	3.40
4/20	at UNC Asheville		2.1	1	1	0	0	0	3	0	6-7	L	3.23
4/22	at UNC Asheville		5.0	2	0	0	1	1	0	0	16-6	SV	2.92
4/27	Coastal Carolina		1.1	0	0	0	1	2	1	0	2-4		2.85
5/12	High Point		1.0	0	0	0	1	0	0	0	6-3	SV	2.80
5/13	High Point		1.1	1	2	2	1	1	0	0	11-13	L	3.05
5/18	at Radford		1.0	0	0	0	0	1	0	0	13-8		3.00
5/19	at Radford		2.0	0	0	0	0	3	0	0	10-5	W	2.90
Totals		**8**	**59.0**	**55**	**25**	**19**	**19**	**31**	**5**	**2**	**149-93**	**4-4/3**	**2.90**

LIBERTY FLAMES

PITCHER

#8 BLAKE FORSLUND

Junior, RHP
Lynchburg, Va.

Blake Forslund Career Statistics

Year	ERA	W-L	APP-GS	CG	SHO	SV	IP	H	R	ER	BB	SO	OBA
2011	8.31	1-2	9-4	0	0/0	0	21.2	32	26	20	15	22	.330
2012	3.58	2-2	19-0	0	0/2	0	32.2	25	15	13	34	33	.217
Tot.	**5.47**	**3-4**	**28-4**	**0**	**0/2**	**0**	**54.1**	**57**	**41**	**33**	**49**	**55**	**.269**

- Recorded the win, pitching 3 2/3 scoreless innings against his old team, No. 14 Virginia, 2/28.
- Selected in the 17th Round of the 2011 MLB Draft by the Boston Red Sox
- Appeared in nine games, with four starts in 2011
- Recorded first victory with Liberty on May 1, 2001 in a 5-2 win over New Orleans
- Transfer from Virginia

CAREER HIGHS
IP: 6.1, VCU 3/27/12
Long Start: 4.0, Two times
Short Start: 1.1, VCU, 5/17/11
Hits: 6, at Mercer, 2/19/11
Runs: 7, at North Florida, 2/26/11
Strikeouts: 6, New Orleans, 5/1/11
Walks: 5, Three times

Liberty Record in App: 14-14
Liberty Record in Starts: 2-2

FORSLUND GAME BY GAME

Date	OPPONENT	GS	IP	H	R	ER	BB	SO	WP	HBP	Score	Dec/Sv	ERA
2011													
2/19	at Mercer	*	4.0	6	5	5	4	5	1	0	2-7	L	11.25
2/26	at North Florida	*	3.2	5	7	6	5	4	2	0	5-8	L	12.91
3/08	William & Mary		1.1	4	4	2	1	0	2	0	9-10		13.00
3/16	at Maryland		2.0	1	0	0	0	2	0	0	5-10		10.64
3/26	Winthrop		1.1	3	1	0	1	0	1	0	16-7		9.49
5/01	New Orleans	*	4.0	2	0	0	3	6	1	0	5-2	W	7.16
5/07	UNC Asheville		2.0	3	2	0	0	1	0	2	15-3		6.38
5/17	VCU	*	1.1	5	6	6	1	2	1	1	8-7		8.69
5/25	vs Gardner-Webb		2.0	3	1	1	0	2	1	1	13-5		8.31
Totals		**4**	**21.2**	**32**	**26**	**20**	**15**	**22**	**9**	**4**	**78-59**	**1-2**	**8.31**
2012													
2/18	vs. Towson		1.0	0	0	0	0	1	0	0	8-0		0.00
2/22	Radford		1.0	0	0	0	2	0	1	0	6-3		0.00
2/25	Siena		0.1	1	0	0	0	0	0	0	7-9		0.00
2/28	at Virginia		3.2	0	0	0	5	5	0	0	8-0	W	0.00
3/6	at Old Dominion		2.0	4	1	1	2	3	0	0	10-6		1.12
3/11	St. John's		1.1	1	1	1	2	0	0	0	1-3		1.93
3/16	at Presbyterian		1.0	2	2	2	2	3	0	0	13-4		3.48
3/21	Old Dominion		0.2	1	0	0	1	2	0	3	12-6		3.27
3/27	VCU		6.1	4	2	1	3	2	0	0	2-4	L	2.60
4/1	at Marshall		0.0	0	3	3	3	0	0	0	10-12		4.15
4/7	Campbell		3.2	1	1	1	2	5	2	0	6-7	L	3.86
4/16	at Georgia		2.1	2	1	1	1	0	0	1	3-5		3.86
4/20	at UNC Asheville		2.2	2	1	1	1	3	0	0	6-7		3.81
4/22	at UNC Asheville		1.0	2	1	1	1	1	0	0	16-6	W	4.00
4/26	Coastal Carolina		1.1	1	1	0	0	2	1	1	3-5		3.81
4/28	Coastal Carolina		1.2	1	1	1	1	2	1	1	1-7		3.90
5/12	High Point		2.0	2	0	0	5	3	1	0	6-3		3.66
5/15	at Virginia Tech		0.1	1	0	0	1	0	0	0	3-4		3.62
5/18	at Radford		0.1	0	0	0	2	1	0	1	13-8		3.58
Totals			**32.2**	**25**	**15**	**13**	**34**	**33**	**5**	**7**	**134-99**	**2-2**	**3.58**

LIBERTY FLAMES

PITCHER NOTES

#2 BROOKS ROY — RHP, Jr.

- Allowed one run in five innings at North Carolina, 4/18
- Made his first start for Liberty at VCU, 4/4
- Recorded the win in each of his first three appearances this season
- Pitched four scoreless innings of relief, recording the win in a 4-1 win over St. John's, 3/10
- Transfer from Edmonds

CAREER STATISTICS

Year	ERA	W-L	APP-GS	CG	SHO	SV	IP	H	R	ER	BB	SO	OBA
2012	2.78	4-0	13-6	0	0/1	0	35.2	30	15	11	9	17	.233

CAREER HIGHS

IP: 5.1, Coastal Carolina, 4/28/12
Long Start: 5.1, Coastal Carolina, 4/28/12
Short Start: 2.1, High Point, 5/12/12
Hits: 7, VCU, 4/4/12
Runs: 6, at Radford, 5/18/12
Strikeouts: 3, three times
Walks: 2, at Radford

Liberty Record in App: 9-4
Liberty Record in Starts: 4-2

Roy Game-By-Game

2012

Date	Opp	GS	IP	H	R	ER	BB	SO	Score	Dec./SV
2/19	at The Citadel		1.0	1	0	0	0	0	11-9	W
3/4	Coppin State		1.0	0	0	0	0	1	13-1	W
3/10	St. John's		4.0	1	0	0	1	2	4-1	W
3/18	at Presbyterian		1.2	1	0	0	1	2	13-3	
3/23	Gardner-Webb		1.0	1	0	0	0	0	8-0	
4/1	at Marshall		0.1	0	0	0	1	0	10-12	
4/4	at VCU	*	4.1	7	2	2	1	2	4-5	
4/10	James Madison	*	4.0	1	0	0	1	3	5-1	W
4/18	at North Carolina	*	5.0	4	1	1	0	3	5-3	
4/26	Coastal Carolina	*	5.1	4	3	3	1	3	3-5	
5/12	High Point	*	2.1	5	3	3	1	0	6-3	
5/15	at Virginia Tech		1.0	0	0	0	0	1	3-4	
5/18	at Radford	*	4.2	5	6	2	2	0	13-8	
Tot.		**6**	**35.2**	**30**	**15**	**11**	**9**	**17**	**98-55**	**4-0**

Brooks Roy

#3 JOSH RICHARDSON — RHP, Jr.

- Coming off Tommy John - made first appearance, May 13 against High Point
- Posted a team high and tied for fourth in the Big South with six saves in 2010

CAREER STATISTICS

Year	ERA	W-L	APP-GS	CG	SHO	SV	IP	H	R	ER	BB	SO	OBA
2010	4.29	1-1	18-1	0	0/0	6	35.2	37	21	17	14	32	.264
2011	4.05	0-1	6-0	0	0/0	2	6.2	6	4	3	0	7	.231
2012	0.00	0-0	1-0	0	0/0	0	1.1	0	0	0	1	1	.000
Tot.	**4.12**	**1-2**	**25-1**	**0**	**0/0**	**8**	**43.2**	**43**	**25**	**20**	**14**	**40**	**.253**

CAREER HIGHS

IP: 5.0, at Winthrop, 5/22/10
Long Start: 4.0, at Winthrop, 5/28/10
Short Start: 4.0, at Winthrop, 5/28/10
Hits: 7, at Winthrop 5/28/10
Runs: 5, at Winthrop, 5/28/10
Strikeouts: 4, at Mercer, 2/20/11
Walks: 2, 5 times

Liberty Record in App: 16-9
Liberty Record in Starts: 1-0

Richardson Game-By-Game

2010

Date	Opp	GS	IP	H	R	ER	BB	SO	Score	Dec./SV
2/19	at Kennesaw St.		1.1	1	0	0	0	2	10-4	
2/21	at Kennesaw St.		1.1	0	0	0	1	0	10-4	
2/26	vs. Morehead St		1.0	0	0	0	0	1	5-2	
2/27	vs. Lehigh		1.0	0	0	0	2	1	6-3	SV
3/13	St. John's		0.2	4	2	0	0	2	14-9	
3/20	Manhattan		2.0	4	3	3	1	3	13-14	L
3/31	at VCU		2.0	2	0	0	0	2	7-4	
4/3	High Point		2.2	0	0	0	1	2	14-8	SV
4/10	at Radford		3.2	5	0	0	0	3	3-1	SV
4/16	VMI		1.1	2	3	2	0	2	12-9	SV
4/17	VMI		0.1	0	0	0	0	1	9-6	SV
4/20	Duke		2.2	3	2	2	2	1	1-4	
4/23	at Presbyterian		2.0	3	3	3	2	2	8-7	
5/8	at Charleston So.		2.1	0	0	0	0	3	4-1	SV
5/16	Coast. Carolina		1.1	1	1	1	2	2	0-5	
5/18	VCU		1.0	1	0	0	0	0	7-6	W
5/22	at Winthrop		5.0	4	2	1	2	3	5-8	
5/28	at Winthrop	*	4.0	7	5	5	1	2	9-7	
Tot.		**1**	**35.2**	**37**	**21**	**17**	**14**	**32**	**137-102**	**1-1/6**

2011

Date	Opp	GS	IP	H	R	ER	BB	SO	Score	Dec./SV
2/20	at Mercer		2.2	1	0	0	0	4	5-4	SV
2/26	at North Florida		1.2	1	0	0	0	2	4-2	SV
3/25	Winthrop		0.1	0	0	0	0	0	1-2	
4/2	at Coast. Carolina		0.1	0	0	0	0	0	4-5	
4/3	at Coast. Carolina		1.0	1	1	0	0	0	4-5	
4/6	James Madison		0.2	3	3	3	0	1	12-16	
Tot.			**6.2**	**6**	**4**	**3**	**0**	**7**	**30-34**	**0-0/2**

2012

5/13	High Point		1.1	0	0	0	1	1	11-13	
Tot.			**1.1**	**0**	**0**	**0**	**1**	**1**	**11-13**	

#6 SHAWN CLOWERS — RHP, Fr.

• Earned a save with three scoreless innings of relief at Winthrop, 4/15
• Recorded first collegiate win with five no-hit, scoreless innings in a 4-2 victory over Siena, 2/26
• Named 2011 Piedmont District Player of the Year
• Selected to the all-state second team and all-region first team as a senior

CAREER STATISTICS

Year	ERA	W-L	APP-GS	CG	SHO	SV	IP	H	R	ER	BB	SO	OBA
2012	2.63	2-0	12-0	0	0/0	1	13.2	13	8	4	10	8	.250

CAREER HIGHS
IP: 5.0, Siena, 2/26/12
Long Start: N/A
Short Start: N/A
Hits: 2, five times
Runs: 5, Old Dominion, 3/21/12
Strikeouts: 2, two times
Walks: 2, Old Dominion, 3/21/12

Liberty Record in App: 7-5
Liberty Record in Starts: 0-0

Clowers Game-By-Game

2012

Date	Opp	GS	IP	H	R	ER	BB	SO	Score	Dec./SV
2/18	vs. Towson		1.0	0	0	0	1	1	12-3	
2/26	Siena		5.0	0	0	0	1	2	4-2	W
3/4	Coppin State		1.0	1	0	0	1	2	13-1	
3/11	St. John's		0.0	1	0	0	0	0	1-4	
3/13	Bryant		0.1	2	2	2	1	1	2-6	
3/21	Old Dominion		0.2	2	5	1	2	1	12-6	
4/1	at Marshall		0.1	2	1	1	1	0	10-12	
4/15	at Winthrop		3.0	2	0	0	1	1	11-1	S
4/24	at James Madison		1.1	2	0	0	1	0	12-1	
4/27	Coastal Carolina		0.0	0	0	0	1	0	2-4	
5/2	North Carolina A&T		1.0	1	0	0	0	0	6-2	W
5/13	High Point		0.0	0	0	0	0	0	11-13	
Tot.			**13.2**	**13**	**8**	**4**	**10**	**8**	**96-54**	**2-0/1**

#12 ALEX CLOSE — RHP, Fr.

• Two-way player - has also seen playing time at catcher and first base
• Made first start on the mound at Liberty, 2/25 vs. Coppin State
• Named a 2011 Preseason Under Armour All-American

CAREER STATISTICS

Year	ERA	W-L	APP-GS	CG	SHO	SV	IP	H	R	ER	BB	SO	OBA
2012	10.38	0-0	4-1	0	0/1	0	4.1	7	5	5	3	3	.368

CAREER HIGHS
IP: 1.1, Siena, 2/25/12
Long Start: 1.1, Siena, 2/25/12
Short Start: 1.0, vs. Richmond, 2/17/12
Hits: 5, Siena, 2/25/12
Runs: 5, Siena, 2/25/12
Strikeouts: 1, three times
Walks: 3, Siena, 2/25/12

Liberty Record in App: 3-1
Liberty Record in Starts: 0-1

Close Game-By-Game

2012

Date	Opp	GS	IP	H	R	ER	BB	SO	Score	Dec./SV
2/17	vs. Richmond		1.0	1	0	0	0	1	12-0	
2/25	Siena	*	1.1	5	5	5	3	0	7-9	
4/24	at James Madison		1.0	0	0	0	0	1	12-1	
5/2	North Carolina A&T		1.0	1	0	0	0	1	6-2	
Tot.		**1**	**4.1**	**7**	**5**	**5**	**3**	**3**	**37-12**	

13 TREY LAMBERT — RHP, So.

• Picked up his first win at Liberty in a 9-5 victory over Marshall, 3/31
• Recorded the save in 7-4 win over St. John's, 3/10
• Made his first start at Liberty, 2/26
• Transfer from Patrick Henry

CAREER STATISTICS

Year	ERA	W-L	APP-GS	CG	SHO	SV	IP	H	R	ER	BB	SO	OBA
2012	2.53	2-0	14-3	0	0/0	1	21.1	17	6	6	11	11	.230

CAREER HIGHS
IP: 4.0, Siena, 2/26/12
Long Start: 4.0, Siena, 2/26/12
Short Start: 1.2, at James Madison, 4/24/12
Hits: 4, at Winthrop, 4/14/12
Runs: 2, Siena, 2/26/12
Strikeouts: 2, two times
Walks: 4, at James Madison, 4/24/12

Liberty Record in App: 11-3
Liberty Record in Starts: 3-0

Lambert Game-By-Game

2012

Date	Opp	GS	IP	H	R	ER	BB	SO	Score	Dec./SV
2/18	vs. Towson		1.0	0	0	0	0	1	12-3	
2/26	Siena	*	4.0	2	2	2	2	2	4-2	
3/4	Coppin State		1.0	0	0	0	0	1	13-1	
3/10	St. John's		1.0	0	0	0	0	1	7-4	S
3/10	St John's	*	2.0	3	1	1	0	0	4-1	
3/31	at Marshall		1.2	0	0	0	1	1	9-5	W
4/4	at VCU		1.1	1	1	1	1	0	4-5	
4/7	Campbell		2.1	1	0	0	0	2	8-6	
4/10	James Madison		2.0	0	0	0	1	1	5-1	
4/14	at Winthrop		0.1	4	1	1	0	0	5-6	
4/24	at James Madison	*	1.2	2	1	1	4	0	12-1	W
5/2	North Carolina A&T		1.0	0	0	0	0	0	6-2	
5/17	at Radford		0.1	1	0	0	0	1	0-4	
5/18	at Radford		1.2	3	0	0	2	1	10-5	
Tot.		**3**	**21.1**	**17**	**6**	**6**	**11**	**11**	**99-46**	**2-0/1**

Trey Lambert

#14 CARSON HERNDON — RHP, Fr.

- Picked up his third victory of the year at Winthrop, 4/16
- Recorded his first collegiate victory win with five scoreless innings against James Madison, 3/14, facing one more batter than the minimum 15
- Earned the first save of his college career with three scoreless innings against St. John's, 3/10
- Two-way player - also plays third base
- Pitched and made his first hitting appearance, 3/3 vs. Coppin State
- Named all-state in 2011 as a shortstop

CAREER STATISTICS

Year	ERA	W-L	APP-GS	CG	SHO	SV	IP	H	R	ER	BB	SO	OBA
2012	4.60	3-1	13-6	0	0/3	1	31.1	27	23	16	20	19	.225

CAREER HIGHS

IP: 6.0, at Winthrop, 4/15/12
Long Start: 6.0, at Winthrop, 4/15/12
Short Start: 1.2, High Point, 5/13/12
Hits: 6, two times
Runs: 5, two times
Strikeouts: 5, James Madison, 3/14/12
Walks: 4, High Point, 5/13/12

Liberty Record in App: 10-3
Liberty Record in Starts: 5-1

Herndon Game-By-Game

2012

Date	Opp	GS	IP	H	R	ER	BB	SO	Score	Dec./SV
2/17	vs. Richmond		0.1	1	0	0	2	0	12-0	
3/3	Coppin State		2.0	1	0	0	1	4	14-0	
3/10	St. John's		3.0	2	0	0	1	3	4-1	S
3/14	James Madison	*	5.0	1	0	0	0	5	9-0	W
3/21	Old Dominion	*	3.0	0	0	0	2	2	12-6	W
3/24	Gardner-Webb		2.2	6	3	3	1	1	4-5	L
4/1	at Marshall		0.1	3	2	2	0	0	10-12	
4/7	Campbell		0.2	2	3	2	1	0	8-6	
4/15	at Winthrop	*	6.0	3	1	1	3	1	11-1	W
4/22	at UNC Asheville	*	3.0	6	5	3	2	0	16-6	
5/2	North Carolina A&T	*	3.0	0	0	0	1	2	6-2	
5/13	High Point	*	1.2	1	5	5	4	1	11-13	
5/19	at Radford		0.2	1	4	0	2	0	10-5	
Tot.		**6**	**31.1**	**27**	**23**	**16**	**20**	**19**	**127-57**	3-1/1

Carson Herndon

#16 JARED LYONS — LHP, Fr.

- Has made two starts
- Picked up the victory at Radford, last Friday
- Recorded the win with 3 2/3 scoreless innings against High Point, 5/12
- First collegiate win came at North Carolina, 4/18
- Recorded his first collegiate save in an 8-4 win over Marshall, 3/30
- The next night, he pitched 3 1/3 innings of relief to earn second save in 9-5 win over Marshall, 3/31

CAREER STATISTICS

Year	ERA	W-L	APP-GS	CG	SHO	SV	IP	H	R	ER	BB	SO	OBA
2012	3.04	3-4	23-2	0	0/1	2	47.1	38	17	16	16	34	.235

CAREER HIGHS

IP: 7.0, Bryant, 3/13/12
Long Start: 7.0, Bryant, 3/13/12
Short Start: 2.0, Coppin State 3/4/12
Hits: 5, at Old Dominion, 3/6/12
Runs: 3, two times
Strikeouts: 5, Bryant, 3/13/12
Walks: 3,Coastal Carolina, 4/28/12

Lyons Game-By-Game

2012

Date	Opp	GS	IP	H	R	ER	BB	SO	Score	Dec./SV
2/17	vs. Richmond		0.2	0	0	0	0	0	12-0	
2/19	at The Citadel		1.0	1	1	1	0	1	11-9	
2/21	Radford		2.0	2	1	1	0	2	6-3	
2/25	Siena		2.2	2	1	0	2	0	7-9	L
3/4	Coppin State	*	2.0	0	0	0	0	2	13-1	
3/6	at Old Dominion		2.0	5	2	2	2	0	10-6	
3/11	St. John's		0.1	0	0	0	0	0	1-4	
3/13	Bryant	*	7.0	4	3	3	0	5	2-6	L
3/21	Old Dominion		1.0	1	0	0	0	1	12-6	
3/24	Gardner-Webb		1.2	0	0	0	0	1	4-5	
3/30	at Marshall		1.1	1	0	0	0	0	8-4	SV
3/31	at Marshall		3.1	1	0	0	1	1	9-5	SV
4/4	at VCU		1.2	2	1	1	2	0	4-5	
4/6	Campbell		2.1	2	0	0	1	1	5-4	
4/7	Campbell		0.0	0	0	0	1	0	8-6	
4/16	at Georgia		1.2	0	0	0	1	3	3-5	
4/18	at North Carolina		2.1	4	1	1	0	3	5-3	W
4/21	at UNC Asheville		1.1	0	0	0	0	1	0-2	
4/26	Coastal Carolina		1.2	2	1	1	0	2	3-5	L
4/28	Coastal Carolina		1.1	3	3	3	3	2	1-7	
5/12	High Point		3.2	2	0	0	0	2	6-3	W
5/15	at Virginia Tech		3.1	3	1	1	2	2	3-4	L
5/18	at Radford		3.0	3	2	2	1	4	13-8	W
Tot.		**2**	**47.1**	**38**	**17**	**16**	**16**	**34**	**146-109**	**3-4/2**

Jared Lyons

Liberty Record in App: 13-10
Liberty Record in Starts: 1-1

20 DANNY GRAUER — RHP, So.

- Liberty's opening day starting catcher
- Recorded the Flames' first save of the year, 2/19 at The Citadel, with a scoreless ninth inning

CAREER STATISTICS

Year	ERA	W-L	APP-GS	CG	SHO	SV	IP	H	R	ER	BB	SO	OBA
2012	10.12	0-0	4-0	0	0/1	1	2.2	3	5	3	3	3	.273

CAREER HIGHS
IP: 1.0, two times
Long Start: N/A
Short Start: N/A
Hits: 2, at Presbyterian, 3/18/12
Runs: 3, at Presbyterian, 3/18/12
Strikeouts: 2, James Madison, 2/14/12
Walks: 2, North Carolina A&T, 5/2/12

Liberty Record in App: 4-0

Grauer Game-By-Game

2012

Date	Opp	GS	IP	H	R	ER	BB	SO	Score	Dec./SV
2/19	at The Citadel		1.0	0	0	0	1	0	11-9	SV
3/14	James Madison		1.0	0	0	0	0	2	9-0	
3/18	at Presbyterian		0.1	2	3	1	0	0	13-3	
5/2	North Carolina A&T		0.1	1	2	2	2	1	6-2	
Tot.			**2.2**	**3**	**5**	**3**	**3**	**3**	**36-14**	**1**

Liberty Record in Starts: N/A

Daniel Brown

#26 DANIEL BROWN — RHP, So.

- Has made 12 appearances this season
- Made seven appearances in 2011
- Has yet to record a decision in his Liberty career

CAREER STATISTICS

Year	ERA	W-L	APP-GS	CG	SHO	SV	IP	H	R	ER	BB	SO	OBA
2011	6.75	0-0	7-0	0	0/0	0	8.0	6	7	6	4	5	.222
2012	3.65	0-0	12-0	0	0/2	0	12.1	12	7	5	4	10	.250
Tot.	**4.87**	**0-0**	**19-0**	**0**	**0/2**	**0**	**20.1**	**18**	**14**	**11**	**8**	**15**	**.240**

CAREER HIGHS
IP: 5.0, at Winthrop, 5/22/10
Long Start: 4.0, at Winthrop, 5/28/10
Short Start: 4.0, at Winthrop, 5/28/10
Hits: 7, at Winthrop 5/28/10
Runs: 5, at Winthrop, 5/28/10
Strikeouts: 3, 4 times
Walks: 2, 5 times

Liberty Record in App: 10-9

Brown Game-By-Game

2011

Date	Opp	GS	IP	H	R	ER	BB	SO	Score	Dec./SV
2/20	at Mercer		1.0	1	1	1	0	2	2-7	
3/2	at Virginia Tech		1.0	0	0	0	0	2	1-9	
3/5	Binghamton		2.2	2	4	3	1	0	7-12	
4/8	at High Point		1.0	1	1	1	0	0	2-6	
4/19	at William & Mary		0.2	0	0	0	2	1	5-11	
4/25	at South Carolina		0.2	2	1	1	1	0	6-9	
5/17	VCU		1.0	0	0	0	0	0	8-7	
Tot.			**8.0**	**6**	**7**	**6**	**4**	**5**	**31-61**	

2012

Date	Opp	GS	IP	H	R	ER	BB	SO	Score	Dec./SV
2/18	vs. Towson		1.2	1	0	0	0	1	12-3	
2/19	at The Citadel		0.0	1	1	1	1	0	11-9	
3/4	Coppin State		1.0	1	0	0	0	2	13-1	
3/9	St. John's		1.0	0	0	0	0	2	12-2	
3/14	James Madison		2.0	0	0	0	1	1	9-0	
3/21	Old Dominion		2.0	2	1	0	0	1	12-6	
3/23	Gardner-Webb		1.0	1	0	0	0	1	8-0	
4/1	at Marshall		0.1	3	2	2	0	0	10-12	
4/7	Campbell		0.2	1	1	0	1	0	6-7	
4/24	at James Madison		1.0	0	0	0	0	0	12-1	
5/2	North Carolina A&T		1.0	0	0	0	0	2	6-2	
5/15	at Virginia Tech		0.2	2	2	2	1	0	3-4	
Tot.			**12.1**	**12**	**7**	**5**	**4**	**10**	**114-47**	

Shawn Clowers

Liberty Record in Starts: N/A

#31 MATT MARSH RHP, Jr.

- Has made eight appeareances since returning from injury
- Made first appearance in win over James Madison, 4/10
- Transfer Chipola, where he helped the Indians to a Florida State Championship in 2011 and into the JUCO World Series

CAREER STATISTICS

Year	ERA	W-L	APP-GS	CG	SHO	SV	IP	H	R	ER	BB	SO	OBA
2012	3.68	0-1	8-0	0	0/0	0	14.2	14	7	6	5	12	.250

CAREER HIGHS

IP: 3.2, High Point, 5/13/12
Long Start: N/A
Short Start: N/A
Hits: 6, High Point, 5/13/12
Runs: 4, High Point, 5/13/12
Strikeouts: 3, at Winthrop, 4/14/12
Walks: 2, at UNC Asheville, 4/20/12

Liberty Record in App: 4-4
Liberty Record in Starts: 0-0

Marsh Game-By-Game

2012

Date	Opp	GS	IP	H	R	ER	BB	SO	Score	Dec./SV
4/10	James Madison		2.0	1	1	1	0	1	5-1	
4/14	at Winthrop		2.2	2	1	1	1	3	5-6	L
4/20	at UNC Asheville		2.0	3	0	0	2	2	6-7	
4/24	at James Madison		1.0	0	0	0	0	1	12-1	
4/27	Coastal Carolina		0.1	0	0	0	0	0	2-4	
5/2	North Carolina A&T		1.2	1	0	0	0	1	6-2	
5/13	High Point		3.2	6	4	3	0	1	11-13	
5/17	at Radford		1.1	1	1	1	2	3	0-4	
Tot.			**14.2**	**14**	**7**	**6**	**5**	**12**	**47-38**	**0-1**

#33 WILLI MARTIN RHP, So.

- Made seven appearances in 2011
- Has yet to record a decision at Liberty

CAREER STATISTICS

Year	ERA	W-L	APP-GS	CG	SHO	SV	IP	H	R	ER	BB	SO	OBA
2011	19.29	0-0	7-0	0	0/0	0	4.2	13	11	10	2	4	.481
2012	3.00	0-0	3-0	0	0/1	0	3.0	3	1	1	3	3	.273
Tot.	**12.91**	**0-0**	**10-0**	**0**	**0/1**	**0**	**7.2**	**16**	**12**	**11**	**5**	**7**	**.421**

CAREER HIGHS

IP: 1.0, Five times
Long Start: N/A
Short Start: N/A
Hits: 4, at Mercer, 2/19/11
Runs: 4, at Mercer, 2/19/11
Strikeouts: 2, at VCU, 3/29/11
Walks: 2, at Maryland, 3/16/11

Liberty Record in App: 6-4
Liberty Record in Starts: N/A

Martin Game-By-Game

2011

Date	Opp	GS	IP	H	R	ER	BB	SO	Score	Dec./SV
2/19	at Mercer		0.2	4	4	4	0	0	5-17	
2/27	at North Florida		0.1	1	0	0	0	0	9-1	
3/16	at Maryland		0.1	2	4	4	2	0	5-10	
3/29	at VCU		0.2	1	0	0	0	2	11-1	
4/1	at Coast Carolina		0.2	2	1	1	0	1	1-17	
4/19	at William & Mary		1.0	1	0	0	0	1	5-11	
5/1	New Orleans		1.0	2	2	1	0	0	5-2	
Tot.			**4.2**	**13**	**11**	**10**	**2**	**4**	**41-59**	

2012

Date	Opp	GS	IP	H	R	ER	BB	SO	Score	Dec./SV
2/18	vs. Towson		1.0	1	0	0	1	1	8-0	
3/4	Coppin State		1.0	0	0	0	1	1	13-1	
3/16	at Presbyterian		1.0	2	1	1	1	1	13-4	
Tot.			**3.0**	**3**	**1**	**1**	**3**	**3**	**34-5**	

34 KODY YOUNG RHP, Jr.

- Earned save in 8-0 win over No. 14 Virginia, 2/28
- Picked up the win in his first Liberty start against Radford, 2/22
- Named first team All-NWAACC at Columbia Basin College in 2011

CAREER STATISTICS

Year	ERA	W-L	APP-GS	CG	SHO	SV	IP	H	R	ER	BB	SO	OBA
2012	2.95	1-0	11-2	0	0/2	1	18.1	19	7	6	10	14	.284

CAREER HIGHS

IP: 3.0, three times
Long Start: 3.0, two times
Short Start: 3.0, two times
Hits: 5, vs. VCU, 3/27/12
Runs: 2, two times
Strikeouts: 3, two times
Walks: 2, Siena, 2/25/12

Liberty Record in App: 7-4
Liberty Record in Starts: 1-1

Young Game-By-Game

2012

Date	Opp	GS	IP	H	R	ER	BB	SO	Score	Dec./SV
2/17	vs. Richmond		1.0	0	0	0	0	1	12-0	
2/22	Radford	*	3.0	4	2	1	1	1	6-3	W
2/25	Siena		1.2	1	1	1	2	1	7-9	
2/28	at Virginia		3.0	1	0	0	1	3	8-0	SV
3/6	at Old Dominion		0.2	2	1	1	1	0	10-6	
3/11	St. John's		0.2	1	0	0	1	1	1-3	
3/13	Bryant		1.2	1	1	1	1	2	2-6	
3/27	VCU	*	3.0	5	2	2	0	3	2-4	
4/24	at James Madison		2.0	3	0	0	1	1	12-1	
4/28	Coastal Carolina		1.0	0	0	0	1	0	1-7	
5/19	at Radford		0.2	1	0	0	1	0	10-5	
Tot.		**2**	**18.1**	**19**	**7**	**6**	**10**	**14**	**71-44**	**1-0/1**

Kody Young

38 TIM DUDLEY — LHP, Jr.

- Recorded his first collegiate save in a 6-3 victory over Radford (2/22)
- Made only one appearances as he battled health issues in 2011
- As a freshman, appeared in 11 games, with two starts
- Recorded first win at Liberty in a 9-5 win over High Point on 5/29/10 at the Big South Championship in Rock Hill, S.C. - the victory was the longest outing of his career

CAREER STATISTICS

Year	ERA	W-L	APP-GS	CG	SHO	SV	IP	H	R	ER	BB	SO	OBA
2010	4.56	1-0	11-2	0	0/0	0	23.2	30	15	12	7	19	.313
2011	99.00	0-0	1-0	0	0/0	0	0.1	1	5	5	0	1	.333
2012	0.00	0-0	4-1	0	0/2	1	7.2	4	0	0	0	3	.154
Tot.	**4.83**	**1-0**	**16-3**	**0**	**0/2**	**1**	**31.2**	**35**	**20**	**17**	**7**	**23**	**.280**

CAREER HIGHS
IP: 6.0, vs. High Point, 5/26/10
Long Start: 6.0, vs. High Point, 5/26/10
Short Start: 2.1, at Virginia, 2/28/12
Hits: 6, 6.0, vs. High Point, 5/26/10
Runs: 5, two times
Strikeouts: 5, Elon, 4/13/10
Walks: 6, High Point, 5/26/10

Liberty Record in App: 9-7
Liberty Record in Starts: 2-1

Dudley Game-By-Game

2010

Date	Opp	GS	IP	H	R	ER	BB	SO	Score	Dec./SV
2/20	at Kennesaw St.		1.0	0	0	0	0	1	11-2	
2/28	at UNC Wilmington		1.1	2	0	0	0	0	12-2	
3/9	Old Dominion	*	4.0	5	2	2	0	1	3-5	
3/14	St. John's		0.0	3	3	3	0	1	6-7	
3/24	at Virginia Tech		1.0	1	0	0	1	3	0-10	
4/13	Elon		4.0	4	0	0	0	5	3-5	
4/17	VMI		2.2	3	0	0	0	2	9-6	
4/20	Duke		1.0	0	0	0	0	1	1-4	
4/21	James Madison		1.1	2	2	1	0	0	12-17	
4/25	at Presbyterian		1.1	4	5	4	0	2	16-9	
5/26	vs. High Point	*	6.0	6	3	2	6	4	9-5	W
Tot.		**2**	**23.2**	**30**	**15**	**12**	**7**	**19**	**82-62**	**1-0**

2011

Date	Opp	GS	IP	H	R	ER	BB	SO	Score	Dec./SV
4/1	at Coast. Carolina		0.1	1	5	5	0	1	1-17	

2012

Date	Opp	GS	IP	H	R	ER	BB	SO	Score	Dec./SV
2/18	vs. Towson		2.0	1	0	0	0	2	12-0	
2/19	at The Citadel		0.2	0	0	0	0	0	11-9	
2/21	Radford		2.2	2	0	0	0	0	6-3	SV
2/28	at Virginia	*	2.1	1	0	0	0	1	8-0	
Tot.		**1**	**7.2**	**4**	**0**	**0**	**0**	**3**	**37-12**	**1 SV**

#55 PATRICK BANKEMPER — RHP, Jr.

- Leads Liberty with 25 appearances, all in relief
- Recorded his first win at Liberty against St. John's, 3/10
- Transfer from Potomac State College
- Member of 2011 JUCO World Series participant and Region XX champions

CAREER STATISTICS

Year	ERA	W-L	APP-GS	CG	SHO	SV	IP	H	R	ER	BB	SO	OBA
2012	2.83	3-2	254-0	0	0/0	2	28.2	28	10	9	17	32	.280

CAREER HIGHS
IP: 3.1, at Marshall, 3/30/12
Long Start: N/A
Short Start: N/A
Hits: 5, St. John's, 3/10/12
Runs: 2, three
Strikeouts: 5, two times
Walks: 2, four times

Liberty Record in App: 14-11
Liberty Record in Starts: 0-0

Bankemper Game-By-Game

2012

Date	Opp	GS	IP	H	R	ER	BB	SO	Score	Dec./SV
2/19	at The Citadel		1.0	2	1	1	1	2	11-9	
2/22	Radford		0.1	2	0	0	0	1	6-3	
2/25	Siena		1.0	2	2	2	2	2	7-9	
3/4	Coppin State		1.0	0	0	0	1	2	13-1	
3/6	at Old Dominion		1.1	1	0	0	0	2	10-6	
3/10	St. John's		3.0	5	1	1	1	5	7-4	W
3/18	at Presbyterian		1.1	0	0	0	1	1	13-3	
3/21	Old Dominion		1.2	1	0	0	0	1	12-6	
3/24	Gardner-Webb		0.1	0	0	0	0	0	4-5	
3/27	VCU		0.2	0	0	0	0	1	2-4	
3/30	at Marshall		3.1	3	1	1	2	5	8-4	W
4/1	at Marshall		1.2	2	2	2	0	3	10-12	L
4/4	at VCU		1.1	2	1	0	1	1	4-5	L
4/6	Campbell		0.2	0	0	0	0	0	5-4	W
4/7	Campbell		0.2	0	0	0	0	1	8-6	S
4/10	James Madison		1.0	1	0	0	0	1	5-1	
4/14	at Winthrop		0.2	1	0	0	1	0	5-6	
4/18	at North Carolina		0.0	1	0	0	0	0	5-3	
4/20	at UNC Asheville		0.1	0	0	0	0	0	6-7	
4/24	at James Madison		1.0	0	0	0	1	1	12-1	
4/26	Coastal Carolina		0.2	0	0	0	0	1	3-5	
4/28	Coastal Carolina		2.2	0	0	0	2	0	1-7	
5/11	High Point		2.0	1	0	0	2	1	5-0	S
5/13	High Point		0.1	3	2	2	1	0	11-13	
5/17	at Radford		0.2	1	0	0	1	1	0-4	
Tot.			**28.2**	**28**	**10**	**9**	**17**	**32**	**173-128**	**3-2/2**

Patrick Bankemper

A NEW HOME FOR LIBERTY BASEBALL

CONSTRUCTION TO BEGIN IN SPRING OF 2012



STADIUM TO BE LOCATED NEXT TO THE RECENTLY EXPANDED WILLIAMS STADIUM.

The 2012 season will be Liberty baseball's last year at Worthington Stadium. A new baseball facility adjacent to recently expanded Williams Stadium, home of Liberty football, and Osborne Stadium, home of both Liberty soccer and track & field programs, is set to open for the 2013 home opener. The construction of the new baseball facility is the latest dramatic improvement to athletics facilities at Liberty in recent years. The stadium could eventually seat up to 2,500 spectators and will enhance a developing athletics corridor at the University.



The intercollegiate baseball stadium will replace Worthington Stadium, which has been the team's home since 1979. Liberty will close out its time at the complex this year with an eight-game homestand from April 24-May 13, highlighted by Big South Conference series against Coastal Carolina and High Point.

OPENING IN 2013



Numerical

No.	Name	Pos.	Cl.	B/T	Hgt.	Wgt.	Hometown/High School (Previous School)
1	Zack Haley	INF	Sr.	R/R	5-9	160	Prescott, Ariz./Prescott (Yavapai)
2	Brooks Roy	RHP	Jr.	R/R	5-10	185	Tacoma, Wash./Franklin Pierce (Edmonds)
3	Josh Richardson	INF/RHP	Jr.	R/R	6-1	175	Chesapeake, Va./Greenbriar Christian
4	Andy Smith	OF	Jr.	L/L	5-9	180	Poulsbo, Wash./North Kitsap (Bellevue)
5	Dalton Sype	INF	Jr.	R/R	6-3	185	Laguna Beach, Calif./Laguna Beach (Saddleback)
6	Shawn Clowers	LHP/OF	Fr.	L/L	5-11	170	Axton, Va./Tunstall
7	Michael Robertson	OF	Sr.	R/R	6-2	215	Everett, Wash./Jackson (Bellevue)
8	Blake Forslund	RHP	Jr.	R/R	6-4	215	Lynchburg, Va./Rustburg (Virginia)
9	Ryan Cordell	OF/RHP	So.	R/R	6-3	185	Sacramento, Calif./Valley Christian
10	Trey Wimmer	1B/C	Jr.	R/R	6-2	215	Greenwood, S.C./Greenwood
11	Jacob Kemmerer	RHP	Sr.	R/R	6-1	180	Issaquah, Wash./Issaquah (Edmonds)
12	Alex Close	C/1B/RHP	Fr.	R/R	6-3	225	Hoover, Ala./Spain Park
13	Trey Lambert	RHP	So.	R/R	6-4	205	Tazewell, Va./Tazewell (Patrick Henry)
14	Carson Herndon	INF/RHP	Fr.	R/R	6-4	215	Salisbury, N.C./Davie County
16	Jared Lyons	LHP	Fr.	L/L	6-0	175	Yorktown, Va./Tabb
17	Ian Parmley	OF/LHP	Sr.	L/L	6-0	175	Maltby, Wash./Monroe (Bellevue)
19	Bryan Aanderud	INF	Jr.	R/R	5-10	195	Fullerton, Calif./La Habra (Cypress)
20	Danny Grauer	C/1B/RHP	So.	R/R	6-3	220	Chesapeake, Va./Hickory (Louisburg)
21	Patrick Eckelbarger	RHP	Sr.	R/R	6-2	200	Indian Shores, Fla./Seminole (St. Petersburg)
22	Tyler Cox	C/1B	Jr.	R/R	6-3	215	Seattle, Wash./Edmonds Woodway (Bellevue)
23	Tony McClendon	OF	Jr.	R/R	6-3	200	San Dimas, Calif./Damien (Fullerton)
24	Justin Sizemore	1B	Jr.	R/R	6-3	230	Newton, N.C./Maiden
25	John Niggli	RHP	Sr.	R/R	6-4	185	Tulare, Calif./Tulare Union (Sequoias)
26	Daniel Brown	RHP	So.	R/R	5-10	175	Raleigh, N.C./Broughton
30	Ashton Perritt	OF/RHP	Fr.	R/R	6-3	194	Whiteland, Ind./Whiteland Community
31	Matt Marsh	RHP	Jr.	R/R	6-4	190	Knoxville, Tenn./Clinton (Chipola)
33	Willi Martin	RHP	So.	R/R	6-4	200	Odessa, Fla./Jesuit
34	Kody Young	RHP	Jr.	L/R	6-5	215	Kennewick, Wash./Kamiakin (Columbia Basin)
35	Adam Parks	RHP	Fr.	R/R	6-3	190	Easton, Md./St Michaels
36	Kyle McKelvey	RHP	Fr.	R/R	5-11	194	St. Michaels, Md./St. Michaels
38	Tim Dudley	LHP	Jr.	S/L	6-0	215	Appomattox, Va./Appomattox County
55	Patrick Bankemper	RHP	Jr.	R/R	6-5	195	Stephens City, Va./Homeschooled (Potomac State)

Head Coach: 37 Jim Toman
Assistant Coach: 42 Garrett Quinn
Assistant Coach: 50 Jason Murray
Assistant Coach: 29 Dustin Umberger
Student Assistant Coach: 39 Matt Hagen
Director of Baseball Operations: Billy Daniels

Alphabetical

19	Bryan Aanderud
55	Patrick Bankemper
26	Daniel Brown
12	Alex Close
6	Shawn Clowers
9	Ryan Cordell
22	Tyler Cox
38	Tim Dudley
21	Patrick Eckelbarger
8	Blake Forslund
20	Danny Grauer
1	Zack Haley
14	Carson Herndon
11	Jacob Kemmerer
13	Trey Lambert
16	Jared Lyons
31	Matt Marsh
33	Willi Martin
23	Tony McClendon
36	Kyle McKelvey
25	John Niggli
35	Adam Parks
17	Ian Parmley
30	Ashton Perritt
3	Josh Richardson
7	Michael Robertson
2	Brooks Roy
24	Justin Sizemore
4	Andy Smith
5	Dalton Sype
10	Trey Wimmer
34	Kody Young

Pronunciation Guide

Aanderud ..... And-der-rude
Grauer ..... Gr-owh-er
Haley ..... Hail-lee
Kemmerer..... Khem-mur-er
McKelvey..... Mc-Kell-V
Parmley ..... Parm-lee
Perritt.....Par-rett
Sype ..... rhymnes like with hype
Toman..... Tow-man

Breakdown by Position

Pitchers (23)
Patrick Bankemper (Jr.)
Daniel Brown (So.)
Alex Close (Fr.)
Shawn Clowers (Fr.)
Ryan Cordell (So.)
Tim Dudley (Jr.)
Patrick Eckelbarger (Sr.)
Blake Forslund (Jr.)
Danny Grauer (So.)
Carson Herndon (Fr.)
Jacob Kemmerer (Sr.)
Trey Lambert (So.)
Jared Lyons (Fr.)
Matt Marsh (Jr.)
Willi Martin (So.)
Kyle McKelvey (Fr.)
John Niggli (Sr.)
Adam Parks (Fr.)
Ian Parmley (Sr.)
Ashton Perritt (Fr.)
Josh Richardson (Jr.)
Brooks Roy (Jr.)
Kody Young (Jr.)

Catchers (4)
Alex Close (Fr.)
Tyler Cox (Jr.)
Danny Grauer (So.)
Trey Wimmer (Jr.)

Infielders (10)
Bryan Aanderud (Jr.)
Alex Close (Jr.)
Ryan Cordell (So.)
Danny Grauer (So.)
Zack Haley (Sr.)
Carson Herndon (Fr.)
Josh Richardson (Jr.)
Justin Sizemore (Jr.)
Dalton Sype (Jr.)
Trey Wimmer (Jr.)

Outfielders (7)
Shawn Clowers (Fr.)
Ryan Cordell (So.)
Tony McClendon (Jr.)
Ian Parmley (Sr.)
Ashton Perritt (Fr.)
Michael Robertson (Sr.)
Andy Smith (Jr.)